

Daily Clearing Analysis: Overview

Analysis at 00:05 on Wednesday 19 August 2015 (6 days after A level results day - No Scot.X1)

AX.1 Applicants by type and status from Scotland, 2015 cycle

Applicant type	Status	2015
Main scheme	Placed (Clearing)	930
	Placed (Adjustment)	10
	Placed (Firm)	26,050
	Placed (Insurance)	1,490
	Placed (Other)	490
	Holding offer	1,740
	Free to be placed in Clearing	12,410
Direct to Clearing	Placed (Direct to Clearing)	120
	Other (Direct to Clearing)	350
All applicants	Placed	29,090

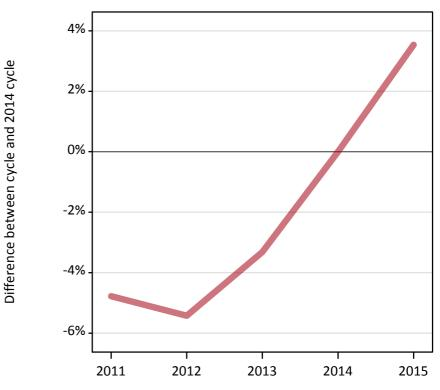
AX.2 Summary of applicants who are placed, holding offers or free to be placed in Clearing (Scotland)



AX.3 All placed applicants from Scotland: 6 days after A level results day

All placed applicants: difference between cycle and 2014 cycle

Placed



AX.4 All placed applicants from Scotland: 6 days after A level results day

All placed applicants: applicants at 6 days after A level results day

Applicant type	Status	2011	2012	2013	2014	2015
All applicants	Placed	26,750	26,570	27,160	28,090	29,090

AX.5 All placed applicants from Scotland: 6 days after A level results day

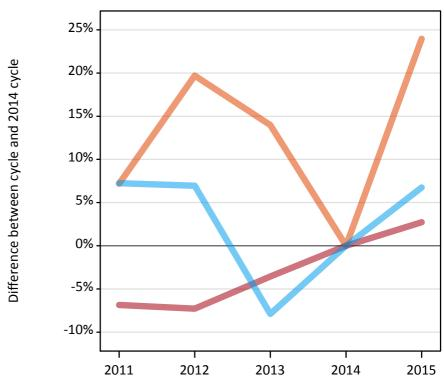
All placed applicants: difference between cycle and 2014 cycle

Applicant type Sta	atus	2011	2012	2013	2014	2015
All applicants Pla	aced	-5%	-5%	-3%	0%	4%

AX.6 Placed main scheme applicants from Scotland: 6 days after A level results day

Selected placed routes: difference between cycle and 2014 cycle

Placed (Clearing)
Placed (Firm)
Placed (Insurance)



AX.7 Placed main scheme applicants from Scotland: 6 days after A level results day

All Main scheme placed routes (excluding Adjustment): applicants at 6 days after A level results day

Applicant type	Status	2011	2012	2013	2014	2015
Main scheme	Placed (Clearing)	810	900	860	750	930
	Placed (Firm)	23,620	23,510	24,460	25,360	26,050
	Placed (Insurance)	1,500	1,490	1,280	1,390	1,490
	Placed (Other)	740	550	460	490	490

AX.8 Placed main scheme applicants from Scotland: 6 days after A level results day

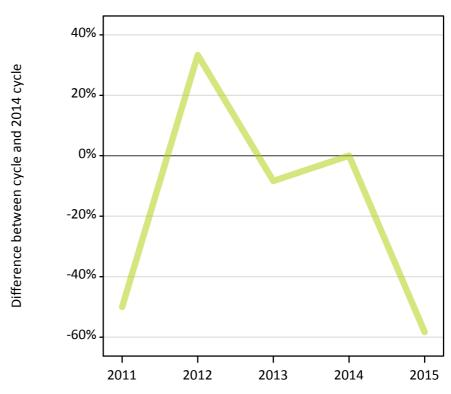
Selected placed routes: difference between cycle and 2014 cycle

Applicant type	Status	2011	2012	2013	2014	2015
Main scheme	Placed (Clearing)	7%	20%	14%	0%	24%
	Placed (Firm)	-7%	-7%	-4%	0%	3%
	Placed (Insurance)	7%	7%	-8%	0%	7%

AX.9 Main scheme applicants placed through adjustment: 6 days after A level results day

Placed through adjustment: difference between cycle and 2014 cycle

Placed (Adjustment)



AX.10 Main scheme applicants placed through adjustment: 6 days after A level results day Placed through adjustment: applicants at 6 days after A level results day

Applicant type	Status	2011	2012	2013	2014	2015
Main scheme	Placed (Adjustment)	10	20	10	10	10

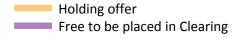
AX.11 Main scheme applicants placed through adjustment: 6 days after A level results day

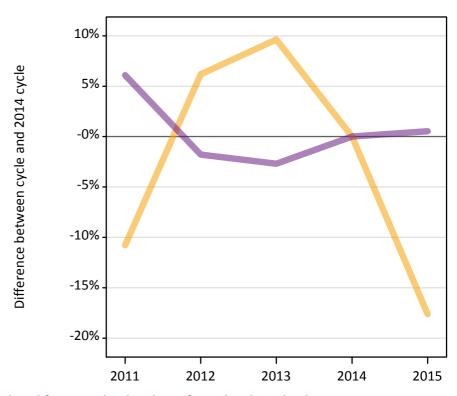
Placed through adjustment: difference between cycle and 2014 cycle

Applicant type	Status	2011	2012	2013	2014	2015
Main scheme	Placed (Adjustment)	-50%	33%	-8%	0%	-58%

AX.12 Main scheme applicants not currently placed from Scotland: 6 days after A level results day

Applicants in unplaced states: difference between cycle and 2014 cycle





AX.13 Main scheme applicants not currently placed from Scotland: 6 days after A level results day Applicants in unplaced states: applicants at 6 days after A level results day

Applicant type	Status	2011	2012	2013	2014	2015
Main scheme	Holding offer	1,890	2,250	2,320	2,120	1,740
	Free to be placed in Clearing	13,090	12,120	12,010	12,340	12,410

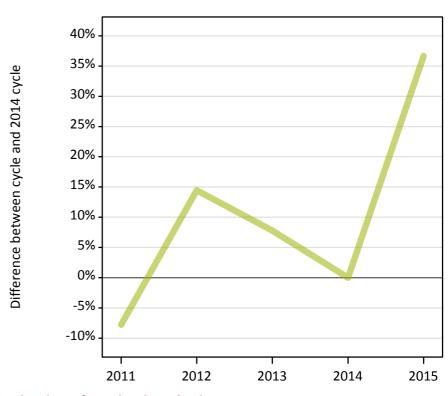
AX.14 Main scheme applicants not currently placed from Scotland: 6 days after A level results day Applicants in unplaced states: difference between cycle and 2014 cycle

Applicar	nt type	Status	2011	2012	2013	2014	2015
Main sch	heme	Holding offer	-11%	6%	10%	0%	-18%
		Free to be placed in Clearing	6%	-2%	-3%	0%	1%

AX.15 Direct to Clearing applicants from Scotland: 6 days after A level results day

Placed (Direct to Clearing): difference between cycle and 2014 cycle

Placed (Direct to Clearing)



AX.16 Direct to Clearing applicants from Scotland: 6 days after A level results day Direct to Clearing 6 days after A level results day

Applicant type	Status	2011	2012	2013	2014	2015
Direct to Clearing	Placed (Direct to Clearing)	80	100	100	90	120
	Other (Direct to Clearing)	260	280	290	250	350

AX.17 Direct to Clearing applicants from Scotland: 6 days after A level results day

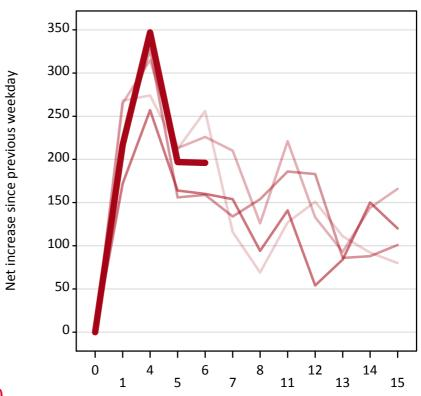
Placed (Direct to Clearing): difference between cycle and 2014 cycle

Applicant type Status	2011	2012	2013	2014	2015
Direct to Clearing Placed (Direct to Clearing)	-8%	14%	8%	0%	37%

AX.18 All Placed: Daily net change (from Scotland)

Net increase since previous weekday (2015 cycle up to 6 days after A level results day)





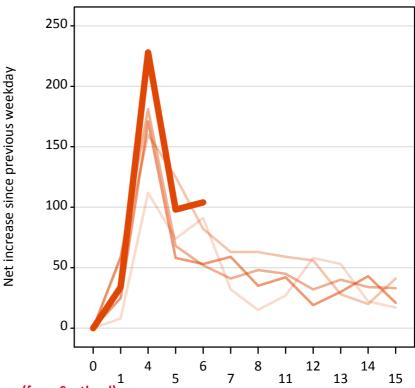
AX.19 All Placed: Daily net change (from Scotland)

Applicant status, days since	A level results day	2011	2012	2013	2014	2015
All Placed	0	0	0	0	0	0
	1	270	270	230	170	220
	4	270	320	330	260	350
	5	210	210	160	160	200
	6	260	230	160	160	200
	7	120	210	130	150	
	8	70	130	150	90	
	11	130	220	190	140	
	12	150	130	180	50	
	13	110	90	90	80	
	14	90	140	90	150	
	15	80	170	100	120	

AX.20 Placed through Clearing only: Daily net change (from Scotland)

Net increase since previous weekday (2015 cycle up to 6 days after A level results day)





AX.21 Placed through Clearing only: Daily net change (from Scotland)

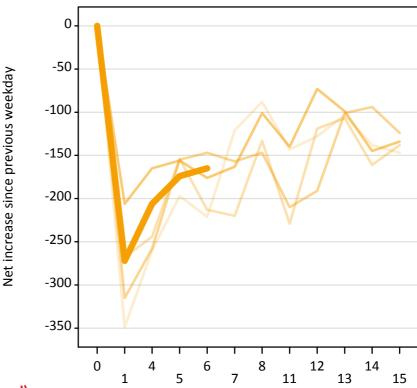
Net increase since provious week to 100 in

Applicant status, days since A level results day		2011	2012	2013	2014	2015
Placed through Clearing only	0	0	0	0	0	0
	1	10	60	60	30	30
	4	110	160	180	170	230
	5	70	130	70	60	100
	6	90	80	50	50	100
	7	30	60	40	60	
	8	20	60	50	40	
	11	30	60	50	40	
	12	60	60	30	20	
	13	50	30	40	30	
	14	20	20	30	40	
	15	20	40	30	20	

AX.22 Holding Offer: Daily net change (from Scotland)

Net increase since previous weekday (2015 cycle up to 6 days after A level results day)





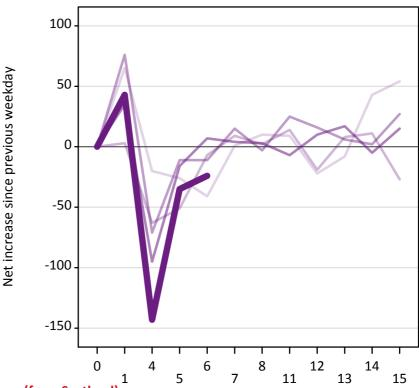
AX.23 Holding Offer: Daily net change (from Scotland)

Applicant status, days sir	nce A level results day	2011	2012	2013	2014	2015
Holding Offer	0	0	0	0	0	0
	1	-350	-270	-320	-210	-270
	4	-260	-240	-260	-170	-210
	5	-200	-150	-160	-160	-170
	6	-220	-210	-150	-180	-170
	7	-120	-220	-160	-160	
	8	-90	-130	-150	-100	
	11	-140	-230	-210	-140	
	12	-130	-120	-190	-70	
	13	-100	-110	-100	-100	
	14	-140	-160	-90	-150	
	15	-150	-140	-120	-130	

AX.24 Free to be placed in Clearing: Daily net change (from Scotland)

Net increase since previous weekday (2015 cycle up to 6 days after A level results day)





AX.25 Free to be placed in Clearing: Daily net change (from Scotland)

Net increase since provious was the control of the cont

Applicant status, days since A level results day		2011	2012	2013	2014	2015
Free to be placed in Clearing	0	0	0	0	0	0
	1	70	0	80	40	40
	4	-20	-60	-70	-100	-140
	5	-30	-50	-10	-20	-40
	6	-40	-10	-10	10	-20
	7	0	10	20	0	
	8	10	0	0	0	
	11	10	10	30	-10	
	12	-20	-20	20	10	
	13	-10	10	10	20	
	14	40	10	0	-10	
	15	50	-30	30	20	