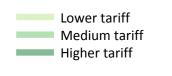
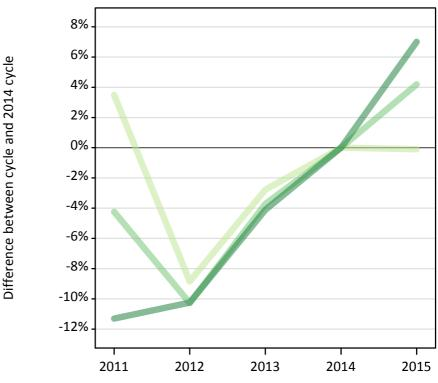
Daily Clearing Analysis: Tariff

Analysis at 00:05 on Wednesday 19 August 2015 (6 days after A level results day) T.1 Placed applicants from all domiciles by tariff group: 6 days after A level results day Placed applicants: change relative to 2014 cycle totals





T.2 Placed applicants from all domiciles by tariff group: 6 days after A level results day

Applicant Status	Tariff group	2011	2012	2013	2014	2015
Placed	Lower tariff	184,140	162,190	173,000	177,940	177,760
	Medium tariff	138,430	129,710	139,180	144,570	150,620
	Higher tariff	117,270	118,670	126,770	132,210	141,480

T.3 Placed applicants from all domiciles by tariff group: 6 days after A level results day

Placed applicants: change relative to 2014 cycle totals

Applicant Status	Tariff group	2011	2012	2013	2014	2015
Placed	Lower tariff	3%	-9%	-3%	0%	-0%
	Medium tariff	-4%	-10%	-4%	0%	4%
	Higher tariff	-11%	-10%	-4%	0%	7%

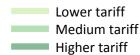
T.4 Placed applicants from all domiciles by tariff group: 6 days after A level results day

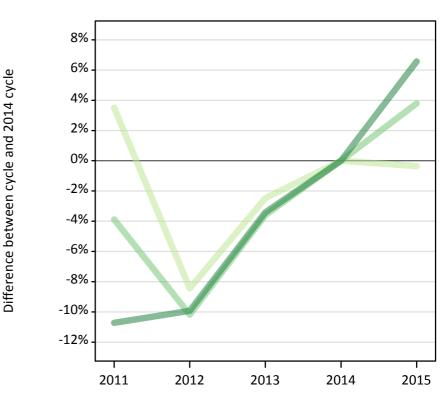
Placed applicants: absolute change relative to 2014 cycle totals

Applicant Status	Tariff group	2011	2012	2013	2014	2015
Placed	Lower tariff	6,200	-15,750	-4,940	0	-190
	Medium tariff	-6,130	-14,860	-5,390	0	6,060
	Higher tariff	-14,950	-13,550	-5,450	0	9,260

T.5 Placed applicants from the UK by tariff group: 6 days after A level results day

Placed applicants: change relative to 2014 cycle totals





T.6 Placed applicants from the UK by tariff group: 6 days after A level results day

Applicant Status	Tariff group	2011	2012	2013	2014	2015
Placed	Lower tariff	172,850	152,880	162,860	166,990	166,390
	Medium tariff	123,420	115,330	123,790	128,400	133,280
	Higher tariff	93,130	93,960	100,750	104,310	111,170

T.7 Placed applicants from the UK by tariff group: 6 days after A level results day

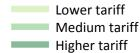
Placed applicants: change relative to 2014 cycle totals

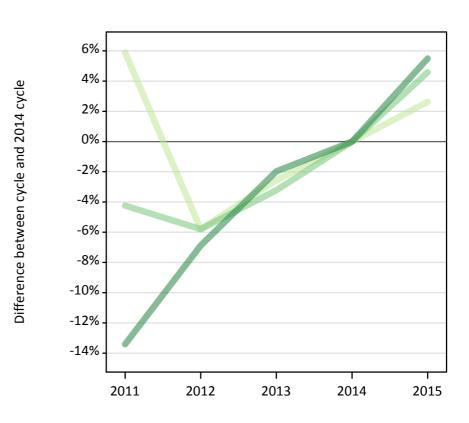
Applicant Status	Tariff group	2011	2012	2013	2014	2015
Placed	Lower tariff	4%	-8%	-2%	0%	-0%
	Medium tariff	-4%	-10%	-4%	0%	4%
	Higher tariff	-11%	-10%	-3%	0%	7%

T.8 Placed applicants from the UK by tariff group: 6 days after A level results day Placed applicants: absolute change relative to 2014 cycle totals

Applicant Status	Tariff group	2011	2012	2013	2014	2015
Placed	Lower tariff	5,860	-14,110	-4,130	0	-600
	Medium tariff	-4,980	-13,070	-4,620	0	4,880
	Higher tariff	-11,180	-10,350	-3,560	0	6,860

T.9 Placed 18 year old applicants from the UK by tariff group: 6 days after A level results day Placed 18 year old applicants: change relative to 2014 cycle totals





T.10 Placed 18 year old applicants from the UK by tariff group: 6 days after A level results day

Applicant Status	Tariff group	2011	2012	2013	2014	2015
Placed	Lower tariff	78,860	70,160	72,570	74,470	76,420
	Medium tariff	67,110	66,020	67,820	70,080	73,290
	Higher tariff	64,190	69,030	72,670	74,130	78,200


T.11 Placed 18 year old applicants from the UK by tariff group: 6 days after A level results day Placed 18 year old applicants: change relative to 2014 cycle totals

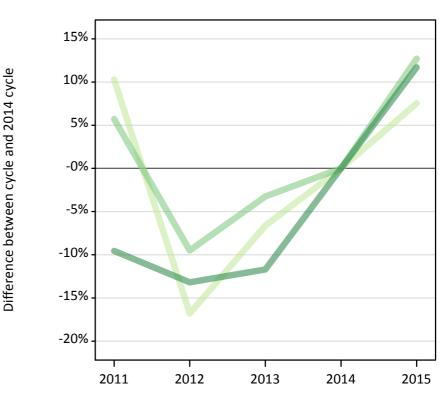
Applicant Status	Tariff group	2011	2012	2013	2014	2015
Placed	Lower tariff	6%	-6%	-3%	0%	3%
	Medium tariff	-4%	-6%	-3%	0%	5%
	Higher tariff	-13%	-7%	-2%	0%	5%

T.12 Placed 18 year old applicants from the UK by tariff group: 6 days after A level results day Placed 18 year old applicants: absolute change relative to 2014 cycle totals

Applicant Status	Tariff group	2011	2012	2013	2014	2015
Placed	Lower tariff	4,380	-4,320	-1,900	0	1,950
	Medium tariff	-2,970	-4,060	-2,260	0	3,210
	Higher tariff	-9,940	-5,100	-1,460	0	4,070

T.13 Placed applicants from the EU (excluding the UK) by tariff group: 6 days after A level results day Placed applicants: change relative to 2014 cycle totals





T.14 Placed applicants from the EU (excluding the UK) by tariff group: 6 days after A level results day

Applicant Status	Tariff group	2011	2012	2013	2014	2015
Placed	Lower tariff	7,540	5,690	6,380	6,840	7,350
	Medium tariff	7,690	6,580	7,030	7,270	8,190
	Higher tariff	8,760	8,400	8,550	9,680	10,810

T.15 Placed applicants from the EU (excluding the UK) by tariff group: 6 days after A level results day

Placed applicants: change relative to 2014 cycle totals


Applicant Status	Tariff group	2011	2012	2013	2014	2015
Placed	Lower tariff	10%	-17%	-7%	0%	8%
	Medium tariff	6%	-10%	-3%	0%	13%
	Higher tariff	-10%	-13%	-12%	0%	12%

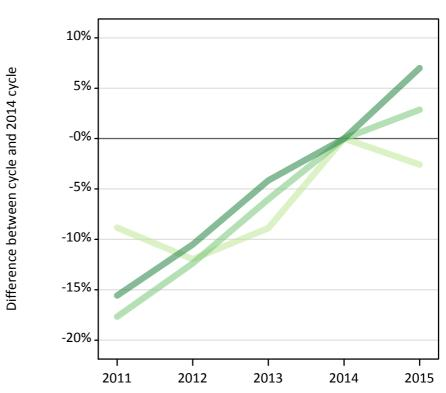
T.16 Placed applicants from the EU (excluding the UK) by tariff group: 6 days after A level results day Placed applicants: absolute change relative to 2014 cycle totals

Applicant Status	Tariff group	2011	2012	2013	2014	2015
Placed	Lower tariff	700	-1,150	-450	0	520
	Medium tariff	420	-690	-240	0	920
	Higher tariff	-920	-1,280	-1,130	0	1,130

T.17 Placed applicants from overseas (not EU) by tariff group: 6 days after A level results day

Placed applicants: change relative to 2014 cycle totals





T.18 Placed applicants from overseas (not EU) by tariff group: 6 days after A level results day

Applicant Status	Tariff group	2011	2012	2013	2014	2015
Placed	Lower tariff	3,750	3,630	3,750	4,120	4,010
	Medium tariff	7,320	7,790	8,360	8,890	9,150
	Higher tariff	15,390	16,310	17,470	18,220	19,500

T.19 Placed applicants from overseas (not EU) by tariff group: 6 days after A level results day

Placed applicants: change relative to 2014 cycle totals

Applicant Status	Tariff group	2011	2012	2013	2014	2015
Placed	Lower tariff	-9%	-12%	-9%	0%	-3%
	Medium tariff	-18%	-12%	-6%	0%	3%
	Higher tariff	-16%	-11%	-4%	0%	7%

T.20 Placed applicants from overseas (not EU) by tariff group: 6 days after A level results day Placed applicants: absolute change relative to 2014 cycle totals

Applicant Status	Tariff group	2011	2012	2013	2014	2015
Placed	Lower tariff	-360	-490	-370	0	-110
	Medium tariff	-1,570	-1,100	-530	0	260
	Higher tariff	-2,840	-1,920	-760	0	1,270