

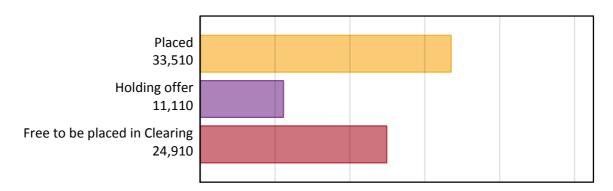
# **Daily Clearing Analysis: Overview**

# Analysis at 00:05 on Friday 21 August 2015 (8 days after A level results day - No Scot.X1)

# AX.1 Applicants by type and status from outside the EU, 2015 cycle

Applicant type	Status	2015
Main scheme	Placed (Clearing)	2,260
	Placed (Adjustment)	70
	Placed (Firm)	25,740
	Placed (Insurance)	3,300
	Placed (Other)	1,780
	Holding offer	11,110
	Free to be placed in Clearing	24,910
Direct to Clearing	Placed (Direct to Clearing)	360
	Other (Direct to Clearing)	810
All applicants	Placed	33,510

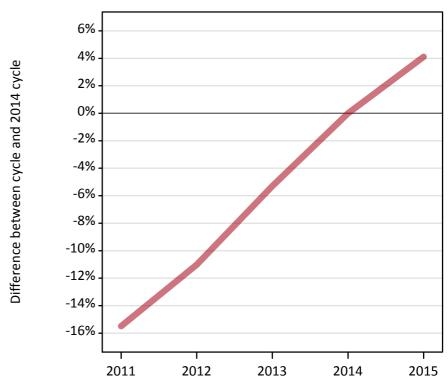
# AX.2 Summary of applicants who are placed, holding offers or free to be placed in Clearing (outside the EU)



# AX.3 All placed applicants from outside the EU: 8 days after A level results day

All placed applicants: difference between cycle and 2014 cycle

Placed



# AX.4 All placed applicants from outside the EU: 8 days after A level results day

All placed applicants: applicants at 8 days after A level results day

Applicant type Status	2011	2012	2013	2014	2015
All applicants Placed	27,200	28,640	30,480	32,190	33,510

# AX.5 All placed applicants from outside the EU: 8 days after A level results day

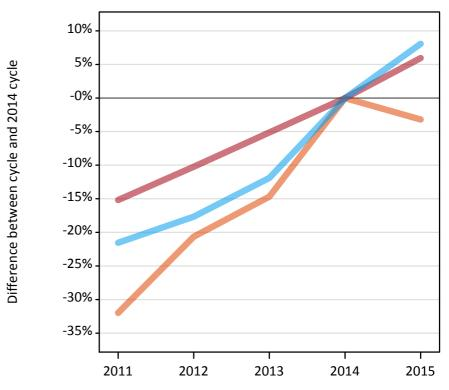
All placed applicants: difference between cycle and 2014 cycle

Applicant type Status	201:	. 2012	2013	2014	2015
All applicants Placed	-15%	-11%	-5%	0%	4%

# AX.6 Placed main scheme applicants from outside the EU: 8 days after A level results day

Selected placed routes: difference between cycle and 2014 cycle

Placed (Clearing)
Placed (Firm)
Placed (Insurance)



**AX.7 Placed main scheme applicants from outside the EU: 8 days after A level results day**All Main scheme placed routes (excluding Adjustment): applicants at 8 days after A level results day

Applicant type	Status	2011	2012	2013	2014	2015
Main scheme	Placed (Clearing)	1,590	1,850	1,990	2,340	2,260
	Placed (Firm)	20,610	21,810	23,050	24,300	25,740
	Placed (Insurance)	2,400	2,510	2,690	3,050	3,300
	Placed (Other)	2,330	2,080	2,340	2,080	1,780

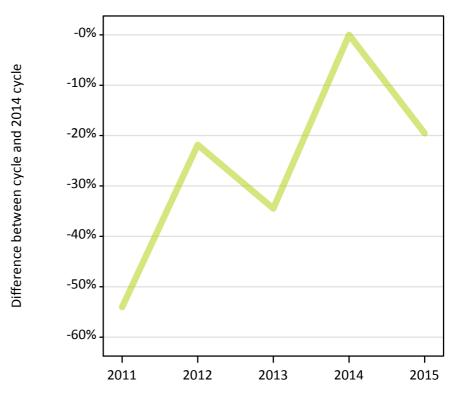
# **AX.8** Placed main scheme applicants from outside the EU: 8 days after A level results day Selected placed routes: difference between cycle and 2014 cycle

Applicant type	Status	2011	2012	2013	2014	2015
Main scheme	Placed (Clearing)	-32%	-21%	-15%	0%	-3%
	Placed (Firm)	-15%	-10%	-5%	0%	6%
	Placed (Insurance)	-22%	-18%	-12%	0%	8%

### AX.9 Main scheme applicants placed through adjustment: 8 days after A level results day

Placed through adjustment: difference between cycle and 2014 cycle

Placed (Adjustment)



**AX.10 Main scheme applicants placed through adjustment: 8 days after A level results day** Placed through adjustment: applicants at 8 days after A level results day

Applicant type	Status	2011	2012	2013	2014	2015
Main scheme	Placed (Adjustment)	40	70	60	90	70

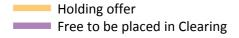
# AX.11 Main scheme applicants placed through adjustment: 8 days after A level results day

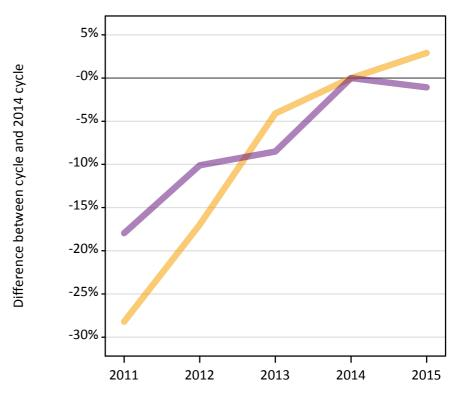
Placed through adjustment: difference between cycle and 2014 cycle

Applicant type	Status	2011	2012	2013	2014	2015
Main scheme	Placed (Adjustment)	-54%	-22%	-34%	0%	-20%

### AX.12 Main scheme applicants not currently placed from outside the EU: 8 days after A level results day

Applicants in unplaced states: difference between cycle and 2014 cycle





**AX.13** Main scheme applicants not currently placed from outside the EU: 8 days after A level results day Applicants in unplaced states: applicants at 8 days after A level results day

Applicant type	Status	2011	2012	2013	2014	2015
Main scheme	Holding offer	7,750	8,960	10,350	10,790	11,110
	Free to be placed in Clearing	20,660	22,640	23,040	25,190	24,910

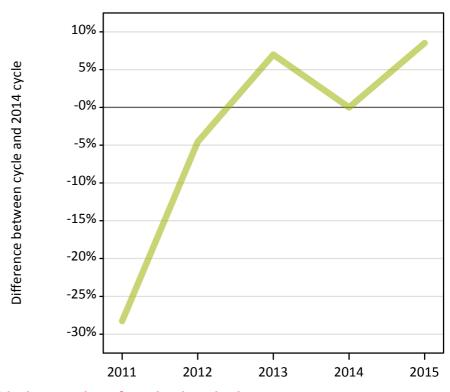
# **AX.14** Main scheme applicants not currently placed from outside the EU: 8 days after A level results day Applicants in unplaced states: difference between cycle and 2014 cycle

Applicant type	Status	2011	2012	2013	2014	2015
Main scheme	Holding offer	-28%	-17%	-4%	0%	3%
	Free to be placed in Clearing	-18%	-10%	-9%	0%	-1%

### AX.15 Direct to Clearing applicants from outside the EU: 8 days after A level results day

Placed (Direct to Clearing): difference between cycle and 2014 cycle

Placed (Direct to Clearing)



# **AX.16 Direct to Clearing applicants from outside the EU: 8 days after A level results day** Direct to Clearing 8 days after A level results day

Applicant type	Status	2011	2012	2013	2014	2015
Direct to Clearing	Placed (Direct to Clearing)	240	310	350	330	360
	Other (Direct to Clearing)	780	740	850	690	810

# AX.17 Direct to Clearing applicants from outside the EU: 8 days after A level results day

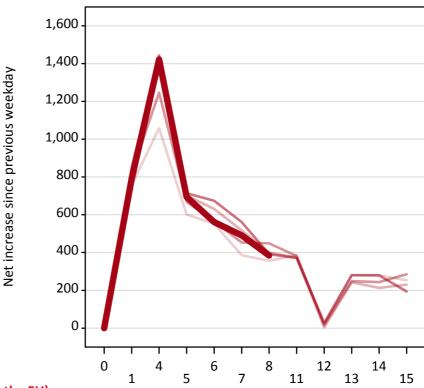
Placed (Direct to Clearing): difference between cycle and 2014 cycle

Applicant type Status	201	2012	2013	2014	2015
Direct to Clearing Placed (Direct	t to Clearing) -289	-5%	7%	0%	9%

# AX.18 All Placed: Daily net change (from outside the EU)

Net increase since previous weekday (2015 cycle up to 8 days after A level results day)





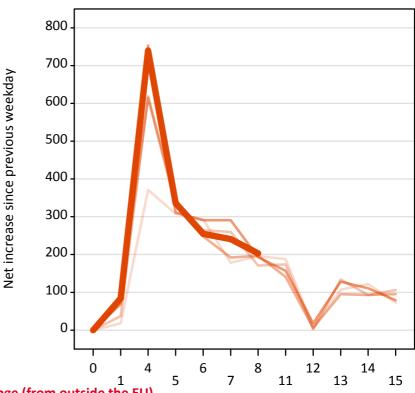
AX.19 All Placed: Daily net change (from outside the EU)

Applicant status, days since A lev	el results day	2011	2012	2013	2014	2015
All Placed	0	0	0	0	0	0
	1	760	790	820	850	790
	4	1,060	1,430	1,250	1,440	1,420
	5	600	700	670	710	690
	6	550	630	570	670	560
	7	390	520	450	560	490
	8	360	400	450	390	380
	11	390	370	380	370	
	12	10	0	20	30	
	13	280	240	250	280	
	14	280	210	240	280	
	15	250	230	290	190	

# AX.20 Placed through Clearing only: Daily net change (from outside the EU)

Net increase since previous weekday (2015 cycle up to 8 days after A level results day)





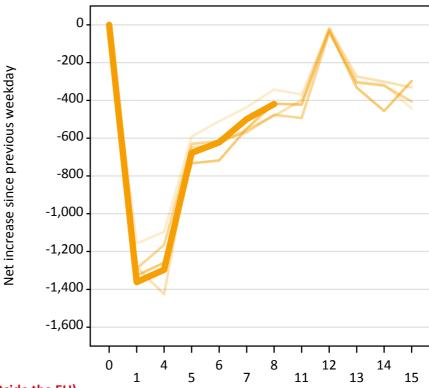
AX.21 Placed through Clearing only: Daily net change (from outside the EU)

Applicant status, days since A level results day		2011	2012	2013	2014	2015
Placed through Clearing only	0	0	0	0	0	0
	1	20	40	80	70	80
	4	370	620	620	750	740
	5	310	340	330	310	340
	6	290	260	250	290	260
	7	180	260	190	290	240
	8	200	170	200	190	200
	11	190	170	140	160	
	12	10	0	10	20	
	13	110	130	100	130	
	14	120	90	90	110	
	15	70	110	100	80	

# AX.22 Holding Offer: Daily net change (from outside the EU)

Net increase since previous weekday (2015 cycle up to 8 days after A level results day)



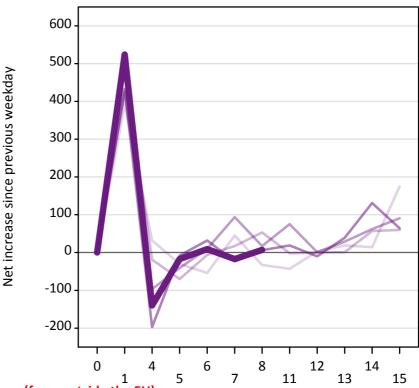


AX.23 Holding Offer: Daily net change (from outside the EU)

Applicant status, days since A level results day		2011	2012	2013	2014	2015
Holding Offer	0	0	0	0	0	0
	1	-1,160	-1,280	-1,290	-1,330	-1,360
	4	-1,100	-1,430	-1,170	-1,260	-1,300
	5	-590	-650	-630	-730	-680
	6	-510	-630	-620	-720	-620
	7	-440	-550	-570	-550	-500
	8	-340	-480	-480	-420	-420
	11	-370	-400	-490	-420	
	12	-20	-20	-40	-30	
	13	-300	-270	-310	-330	
	14	-320	-300	-320	-460	
	15	-440	-330	-410	-300	

# AX.24 Free to be placed in Clearing: Daily net change (from outside the EU)





AX.25 Free to be placed in Clearing: Daily net change (from outside the EU)

Net increase since previous weekday (2015 cycle up to 8 days after A level results day)

Applicant status, days since A level results day		2011	2012	2013	2014	2015
Free to be placed in Clearing	0	0	0	0	0	0
	1	390	490	430	430	520
	4	30	-20	-100	-200	-140
	5	-30	-70	-40	-10	-20
	6	-50	-10	10	30	10
	7	50	20	90	-20	-20
	8	-30	50	20	10	10
	11	-40	0	80	20	
	12	0	0	0	-10	
	13	20	0	30	40	
	14	10	60	60	130	
	15	180	60	90	60	