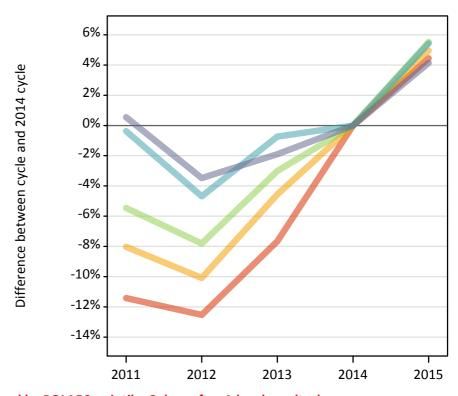


### **Daily Clearing Analysis: POLAR3**

Analysis at 00:05 on Friday 21 August 2015 (8 days after A level results day - No Scot.X1)
PX.1 Placed 18 year old applicants from England by POLAR3 quintile: 8 days after A level results day

Placed 18 year old applicants: change relative to 2014 cycle totals





PX.2 Placed 18 year old applicants from England by POLAR3 quintile: 8 days after A level results day

Applicant Status	POLAR3	2011	2012	2013	2014	2015
Placed	Quintile 1	18,410	18,170	19,190	20,780	21,700
	Quintile 2	26,900	26,300	27,910	29,250	30,690
	Quintile 3	35,040	34,170	35,950	37,070	39,110
	Quintile 4	43,220	41,350	43,070	43,390	45,740
	Quintile 5	58,330	55,990	56,910	58,010	60,400

#### PX.3 Placed 18 year old applicants from England by POLAR3 quintile: 8 days after A level results day

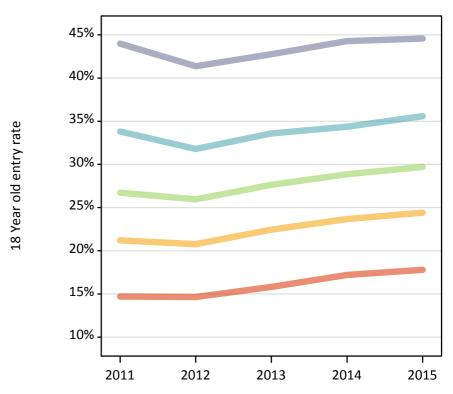
Placed 18 year old applicants: change relative to 2014 cycle totals

Applicant Status	POLAR3	2011	2012	2013	2014	2015
Placed	Quintile 1	-11%	-13%	-8%	0%	4%
	Quintile 2	-8%	-10%	-5%	0%	5%
	Quintile 3	-5%	-8%	-3%	0%	6%
	Quintile 4	-0%	-5%	-1%	0%	5%
	Quintile 5	1%	-3%	-2%	0%	4%

#### PX.4 Placed 18 year old applicants from England by POLAR3 quintile: 8 days after A level results day

Placed 18 year old applicants: entry rate





PX.5 Placed 18 year old applicants from England by POLAR3 quintile: 8 days after A level results day Placed 18 year old applicants: entry rate


Applicant Status	POLAR3	2011	2012	2013	2014	2015
Placed	Quintile 1	14.7%	14.7%	15.8%	17.2%	17.8%
	Quintile 2	21.2%	20.8%	22.4%	23.7%	24.4%
	Quintile 3	26.7%	25.9%	27.6%	28.9%	29.7%
	Quintile 4	33.8%	31.8%	33.6%	34.4%	35.6%
	Quintile 5	44.0%	41.4%	42.8%	44.3%	44.6%

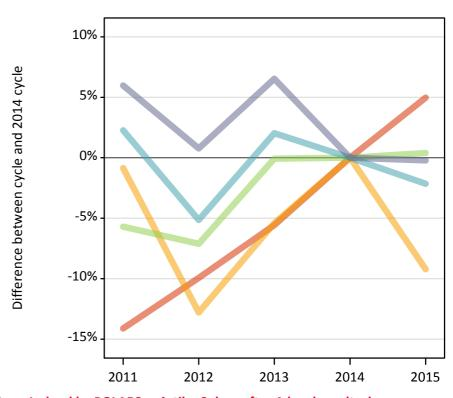
## **PX.6 Placed 18 year old applicants from England by POLAR3 quintile: 8 days after A level results day** Placed 18 year old applicants: entry rate (indexed to 100 = Quintile 1)

Applicant Status	POLAR3	2011	2012	2013	2014	2015
Placed	Quintile 1	100	100	100	100	100
	Quintile 2	144	142	142	138	137
	Quintile 3	182	177	175	168	167
	Quintile 4	230	217	212	200	200
	Quintile 5	299	282	270	257	250

#### PX.7 Placed 18 year old applicants from Northern Ireland by POLAR3 quintile: 8 days after A level results day

Placed 18 year old applicants: change relative to 2014 cycle totals





PX.8 Placed 18 year old applicants from Northern Ireland by POLAR3 quintile: 8 days after A level results day

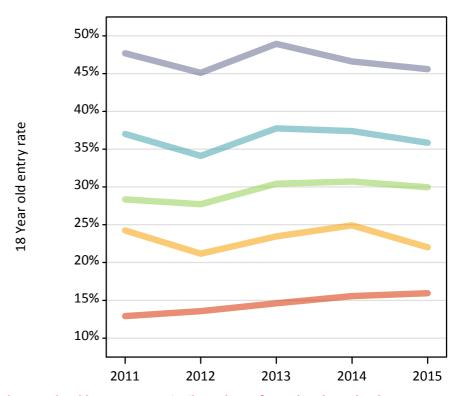
Applicant Status	POLAR3	2011	2012	2013	2014	2015
Placed	Quintile 1	430	450	480	500	530
	Quintile 2	810	710	770	810	740
	Quintile 3	1,210	1,190	1,280	1,280	1,290
	Quintile 4	2,570	2,380	2,560	2,510	2,450
	Quintile 5	3,410	3,240	3,430	3,220	3,210

## **PX.9 Placed 18 year old applicants from Northern Ireland by POLAR3 quintile: 8 days after A level results day** Placed 18 year old applicants: change relative to 2014 cycle totals

Applicant Status	POLAR3	2011	2012	2013	2014	2015
Placed	Quintile 1	-14%	-10%	-6%	0%	5%
	Quintile 2	-1%	-13%	-5%	0%	-9%
	Quintile 3	-6%	-7%	-0%	0%	0%
	Quintile 4	2%	-5%	2%	0%	-2%
	Quintile 5	6%	1%	7%	0%	-0%

## **PX.10 Placed 18 year old applicants from Northern Ireland by POLAR3 quintile: 8 days after A level results day** Placed 18 year old applicants: entry rate





**PX.11** Placed 18 year old applicants from Northern Ireland by POLAR3 quintile: 8 days after A level results day Placed 18 year old applicants: entry rate

Applicant Status	POLAR3	2011	2012	2013	2014	2015
Placed	Quintile 1	12.9%	13.6%	14.6%	15.6%	15.9%
	Quintile 2	24.3%	21.2%	23.5%	24.9%	22.0%
	Quintile 3	28.4%	27.7%	30.4%	30.7%	30.0%
	Quintile 4	37.0%	34.1%	37.7%	37.4%	35.9%
	Quintile 5	47.7%	45.1%	48.9%	46.6%	45.6%

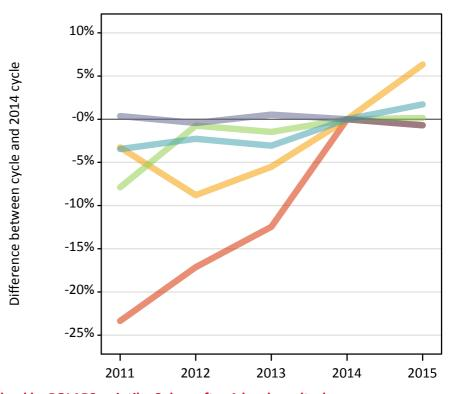
**PX.12** Placed 18 year old applicants from Northern Ireland by POLAR3 quintile: 8 days after A level results day Placed 18 year old applicants: entry rate (indexed to 100 = Quintile 1)

Applicant Status	POLAR3	2011	2012	2013	2014	2015
Placed	Quintile 1	100	100	100	100	100
	Quintile 2	188	156	161	160	138
	Quintile 3	220	204	208	197	188
	Quintile 4	287	251	258	240	225
	Quintile 5	369	332	335	300	286

#### PX.13 Placed 18 year old applicants from Scotland by POLAR3 quintile: 8 days after A level results day

Placed 18 year old applicants: change relative to 2014 cycle totals





PX.14 Placed 18 year old applicants from Scotland by POLAR3 quintile: 8 days after A level results day

Applicant Status	POLAR3	2011	2012	2013	2014	2015
Placed	Quintile 1	440	480	510	580	570
	Quintile 2	1,300	1,230	1,270	1,340	1,430
	Quintile 3	1,950	2,100	2,090	2,120	2,120
	Quintile 4	3,160	3,200	3,170	3,270	3,330
	Quintile 5	6,610	6,550	6,620	6,580	6,540

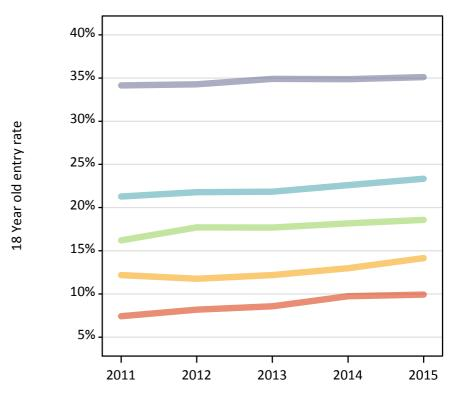
## **PX.15** Placed 18 year old applicants from Scotland by POLAR3 quintile: 8 days after A level results day Placed 18 year old applicants: change relative to 2014 cycle totals

Applicant Status	POLAR3	2011	2012	2013	2014	2015
Placed	Quintile 1	-23%	-17%	-12%	0%	-1%
	Quintile 2	-3%	-9%	-6%	0%	6%
	Quintile 3	-8%	-1%	-1%	0%	0%
	Quintile 4	-3%	-2%	-3%	0%	2%
	Quintile 5	0%	-0%	1%	0%	-1%

#### PX.16 Placed 18 year old applicants from Scotland by POLAR3 quintile: 8 days after A level results day

Placed 18 year old applicants: entry rate





PX.17 Placed 18 year old applicants from Scotland by POLAR3 quintile: 8 days after A level results day Placed 18 year old applicants: entry rate


Applicant Status	POLAR3	2011	2012	2013	2014	2015
Placed	Quintile 1	7.4%	8.2%	8.6%	9.7%	9.9%
	Quintile 2	12.2%	11.7%	12.2%	13.0%	14.1%
	Quintile 3	16.2%	17.7%	17.7%	18.2%	18.6%
	Quintile 4	21.3%	21.8%	21.8%	22.6%	23.3%
	Quintile 5	34.1%	34.3%	34.9%	34.9%	35.1%

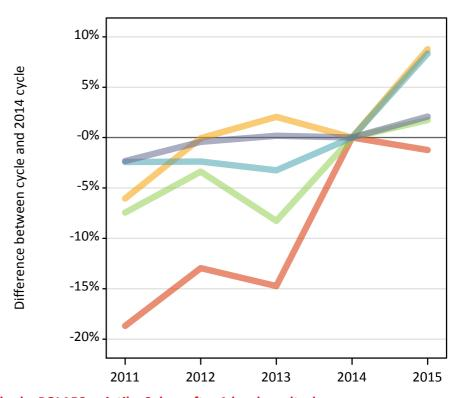
## **PX.18** Placed 18 year old applicants from Scotland by POLAR3 quintile: 8 days after A level results day Placed 18 year old applicants: entry rate (indexed to 100 = Quintile 1)

Applicant Status	POLAR3	2011	2012	2013	2014	2015
Placed	Quintile 1	100	100	100	100	100
	Quintile 2	164	144	142	133	143
	Quintile 3	218	216	206	187	187
	Quintile 4	287	266	255	232	235
	Quintile 5	460	419	407	358	354

#### PX.19 Placed 18 year old applicants from Wales by POLAR3 quintile: 8 days after A level results day

Placed 18 year old applicants: change relative to 2014 cycle totals





PX.20 Placed 18 year old applicants from Wales by POLAR3 quintile: 8 days after A level results day


Applicant Status	POLAR3	2011	2012	2013	2014	2015
Placed	Quintile 1	1,190	1,280	1,250	1,470	1,450
	Quintile 2	1,820	1,940	1,980	1,940	2,110
	Quintile 3	1,590	1,660	1,580	1,720	1,750
	Quintile 4	2,140	2,140	2,120	2,190	2,370
	Quintile 5	2,560	2,610	2,630	2,630	2,680

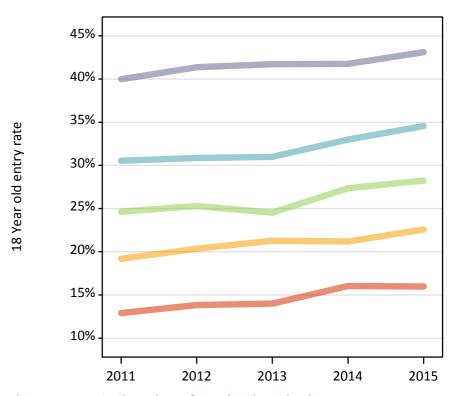
# **PX.21** Placed 18 year old applicants from Wales by POLAR3 quintile: 8 days after A level results day Placed 18 year old applicants: change relative to 2014 cycle totals

Applicant Status	POLAR3	2011	2012	2013	2014	2015
Placed	Quintile 1	-19%	-13%	-15%	0%	-1%
	Quintile 2	-6%	-0%	2%	0%	9%
	Quintile 3	-7%	-3%	-8%	0%	2%
	Quintile 4	-2%	-2%	-3%	0%	8%
	Quintile 5	-2%	-0%	0%	0%	2%

#### PX.22 Placed 18 year old applicants from Wales by POLAR3 quintile: 8 days after A level results day

Placed 18 year old applicants: entry rate





PX.23 Placed 18 year old applicants from Wales by POLAR3 quintile: 8 days after A level results day Placed 18 year old applicants: entry rate

Applicant Status	POLAR3	2011	2012	2013	2014	2015
Placed	Quintile 1	12.9%	13.8%	14.0%	16.0%	16.0%
	Quintile 2	19.2%	20.4%	21.3%	21.2%	22.6%
	Quintile 3	24.6%	25.3%	24.5%	27.4%	28.3%
	Quintile 4	30.5%	30.9%	31.0%	33.0%	34.6%
	Quintile 5	40.0%	41.4%	41.7%	41.8%	43.1%

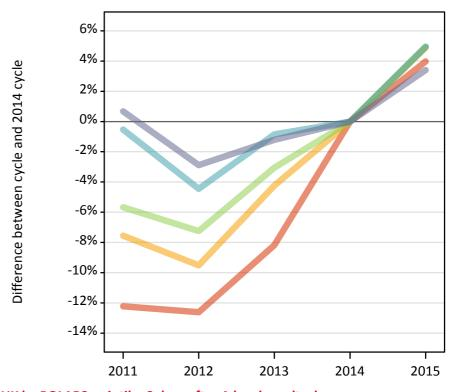
## **PX.24** Placed 18 year old applicants from Wales by POLAR3 quintile: 8 days after A level results day Placed 18 year old applicants: entry rate (indexed to 100 = Quintile 1)

Applicant Status	POLAR3	2011	2012	2013	2014	2015
Placed	Quintile 1	100	100	100	100	100
	Quintile 2	149	147	152	132	141
	Quintile 3	191	183	175	171	177
	Quintile 4	237	223	221	206	216
	Quintile 5	310	299	298	260	270

#### PX.25 Placed 18 year old applicants from the UK by POLAR3 quintile: 8 days after A level results day

Placed 18 year old applicants: change relative to 2014 cycle totals





PX.26 Placed 18 year old applicants from the UK by POLAR3 quintile: 8 days after A level results day

Applicant Status	POLAR3	2011	2012	2013	2014	2015
Placed	Quintile 1	20,470	20,380	21,420	23,330	24,250
	Quintile 2	30,820	30,170	31,930	33,340	34,970
	Quintile 3	39,790	39,120	40,890	42,180	44,270
	Quintile 4	51,080	49,070	50,920	51,360	53,900
	Quintile 5	70,900	68,400	69,580	70,430	72,830

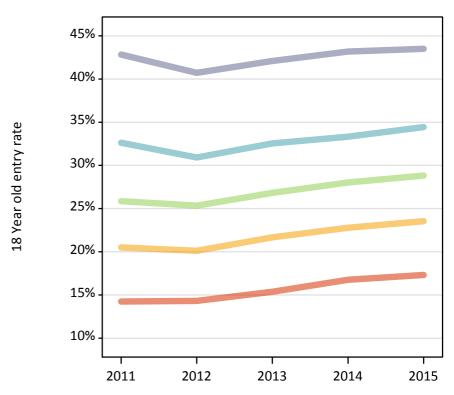
## **PX.27 Placed 18 year old applicants from the UK by POLAR3 quintile: 8 days after A level results day** Placed 18 year old applicants: change relative to 2014 cycle totals

Applicant Status	POLAR3	2011	2012	2013	2014	2015
Placed	Quintile 1	-12%	-13%	-8%	0%	4%
	Quintile 2	-8%	-10%	-4%	0%	5%
	Quintile 3	-6%	-7%	-3%	0%	5%
	Quintile 4	-1%	-4%	-1%	0%	5%
	Quintile 5	1%	-3%	-1%	0%	3%

#### PX.28 Placed 18 year old applicants from the UK by POLAR3 quintile: 8 days after A level results day

Placed 18 year old applicants: entry rate





PX.29 Placed 18 year old applicants from the UK by POLAR3 quintile: 8 days after A level results day Placed 18 year old applicants: entry rate

Applicant Status	POLAR3	2011	2012	2013	2014	2015
Placed	Quintile 1	14.2%	14.3%	15.4%	16.8%	17.3%
	Quintile 2	20.5%	20.1%	21.7%	22.8%	23.5%
	Quintile 3	25.9%	25.3%	26.8%	28.0%	28.8%
	Quintile 4	32.6%	30.9%	32.6%	33.3%	34.4%
	Quintile 5	42.8%	40.7%	42.1%	43.2%	43.5%

## PX.30 Placed 18 year old applicants from the UK by POLAR3 quintile: 8 days after A level results day Placed 18 year old applicants: entry rate (indexed to 100 = Quintile 1)

Applicant Status	POLAR3	2011	2012	2013	2014	2015
Placed	Quintile 1	100	100	100	100	100
	Quintile 2	144	141	141	136	136
	Quintile 3	182	177	174	167	167
	Quintile 4	229	216	212	199	199
	Quintile 5	301	285	274	258	251