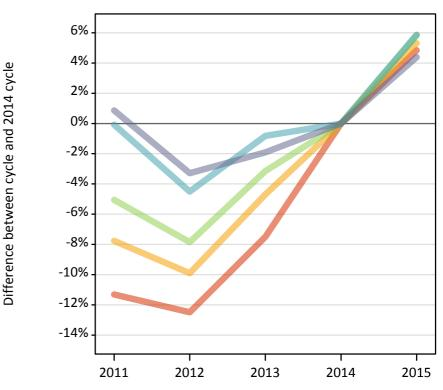
# **Daily Clearing Analysis: POLAR3**

Analysis at 00:05 on Thursday 27 August 2015 (14 days after A level results day - No Scot.X1) PX.1 Placed 18 year old applicants from England by POLAR3 quintile: 14 days after A level results day Placed 18 year old applicants: change relative to 2014 cycle totals





#### PX.2 Placed 18 year old applicants from England by POLAR3 quintile: 14 days after A level results day

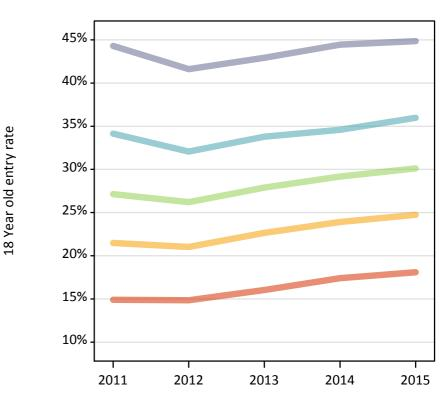
Applicant Status	POLAR3	2011	2012	2013	2014	2015
Placed	Quintile 1	18,650	18,410	19,460	21,030	22,050
	Quintile 2	27,260	26,630	28,160	29,550	31,120
	Quintile 3	35,570	34,530	36,290	37,470	39,650
	Quintile 4	43,650	41,710	43,330	43,680	46,250
	Quintile 5	58,730	56,310	57,120	58,230	60,790

#### **PX.3 Placed 18 year old applicants from England by POLAR3 quintile: 14 days after A level results day** Placed 18 year old applicants: change relative to 2014 cycle totals

Applicant Status	POLAR3	2011	2012	2013	2014	2015
Placed	Quintile 1	-11%	-12%	-8%	0%	5%
	Quintile 2	-8%	-10%	-5%	0%	5%
	Quintile 3	-5%	-8%	-3%	0%	6%
	Quintile 4	-0%	-5%	-1%	0%	6%
	Quintile 5	1%	-3%	-2%	0%	4%

# **PX.4 Placed 18 year old applicants from England by POLAR3 quintile: 14 days after A level results day** Placed 18 year old applicants: entry rate





# **PX.5 Placed 18 year old applicants from England by POLAR3 quintile: 14 days after A level results day** Placed 18 year old applicants: entry rate

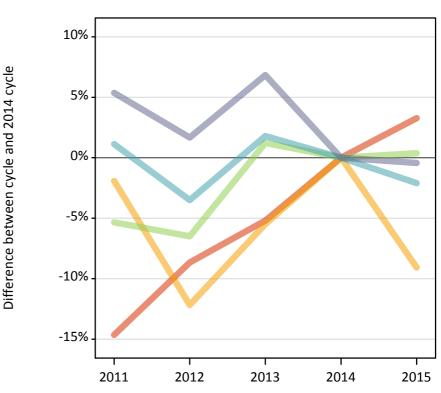
Applicant Status	POLAR3	2011	2012	2013	2014	2015
Placed	Quintile 1	14.9%	14.8%	16.0%	17.4%	18.1%
	Quintile 2	21.5%	21.0%	22.6%	23.9%	24.7%
	Quintile 3	27.1%	26.2%	27.9%	29.2%	30.1%
	Quintile 4	34.1%	32.1%	33.8%	34.6%	36.0%
	Quintile 5	44.3%	41.6%	42.9%	44.4%	44.9%

# PX.6 Placed 18 year old applicants from England by POLAR3 quintile: 14 days after A level results day

Applicant Status	POLAR3	2011	2012	2013	2014	2015
Placed	Quintile 1	100	100	100	100	100
	Quintile 2	144	142	141	137	137
	Quintile 3	182	177	174	168	167
	Quintile 4	229	216	211	199	199
	Quintile 5	297	280	268	255	248

## **PX.7 Placed 18 year old applicants from Northern Ireland by POLAR3 quintile: 14 days after A level results day** Placed 18 year old applicants: change relative to 2014 cycle totals





#### PX.8 Placed 18 year old applicants from Northern Ireland by POLAR3 quintile: 14 days after A level results day

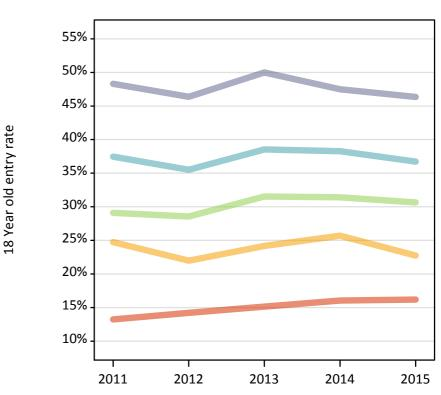
Applicant Status	POLAR3	2011	2012	2013	2014	2015
Placed	Quintile 1	440	470	490	520	540
	Quintile 2	820	740	790	840	760
	Quintile 3	1,240	1,220	1,330	1,310	1,310
	Quintile 4	2,600	2,480	2,610	2,570	2,510
	Quintile 5	3,450	3,330	3,500	3,280	3,260

#### **PX.9 Placed 18 year old applicants from Northern Ireland by POLAR3 quintile: 14 days after A level results day** Placed 18 year old applicants: change relative to 2014 cycle totals

Applicant Status	POLAR3	2011	2012	2013	2014	2015
Placed	Quintile 1	-15%	-9%	-5%	0%	3%
	Quintile 2	-2%	-12%	-5%	0%	-9%
	Quintile 3	-5%	-6%	1%	0%	0%
	Quintile 4	1%	-4%	2%	0%	-2%
	Quintile 5	5%	2%	7%	0%	-0%

## **PX.10 Placed 18 year old applicants from Northern Ireland by POLAR3 quintile: 14 days after A level results day** Placed 18 year old applicants: entry rate





# **PX.11 Placed 18 year old applicants from Northern Ireland by POLAR3 quintile: 14 days after A level results day** Placed 18 year old applicants: entry rate

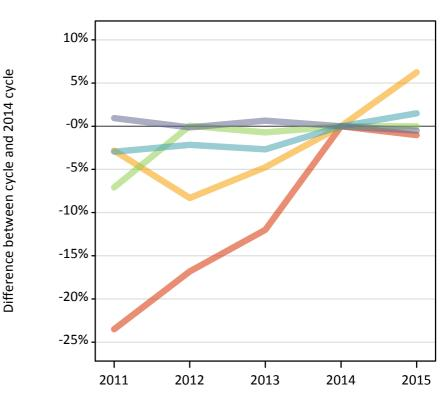
Applicant Status	POLAR3	2011	2012	2013	2014	2015
Placed	Quintile 1	13.2%	14.2%	15.1%	16.1%	16.2%
	Quintile 2	24.7%	22.0%	24.2%	25.7%	22.7%
	Quintile 3	29.1%	28.5%	31.5%	31.4%	30.6%
	Quintile 4	37.5%	35.5%	38.5%	38.3%	36.7%
	Quintile 5	48.3%	46.4%	50.0%	47.5%	46.4%

#### **PX.12** Placed 18 year old applicants from Northern Ireland by POLAR3 quintile: 14 days after A level results day Placed 18 year old applicants: entry rate (indexed to 100 = Quintile 1)

Applicant Status	POLAR3	2011	2012	2013	2014	2015
Placed	Quintile 1	100	100	100	100	100
	Quintile 2	187	155	160	160	141
	Quintile 3	220	201	208	196	189
	Quintile 4	283	250	255	238	227
	Quintile 5	365	327	330	296	287

# **PX.13 Placed 18 year old applicants from Scotland by POLAR3 quintile: 14 days after A level results day** Placed 18 year old applicants: change relative to 2014 cycle totals





# PX.14 Placed 18 year old applicants from Scotland by POLAR3 quintile: 14 days after A level results day

Applicant Status	POLAR3	2011	2012	2013	2014	2015
Placed	Quintile 1	450	490	510	580	580
	Quintile 2	1,310	1,240	1,280	1,350	1,430
	Quintile 3	1,970	2,120	2,100	2,120	2,120
	Quintile 4	3,180	3,210	3,190	3,280	3,330
	Quintile 5	6,640	6,570	6,620	6,580	6,550

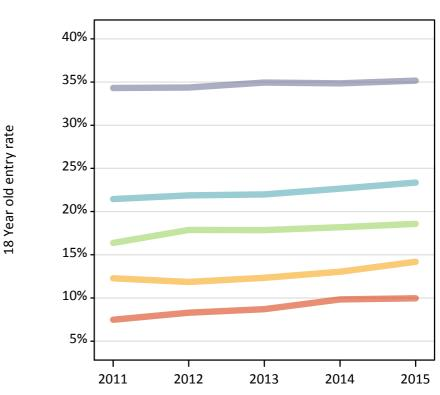
# PX.15 Placed 18 year old applicants from Scotland by POLAR3 quintile: 14 days after A level results day

Placed 18 year old applicants: change relative to 2014 cycle totals

Applicant Status	POLAR3	2011	2012	2013	2014	2015
Placed	Quintile 1	-23%	-17%	-12%	0%	-1%
	Quintile 2	-3%	-8%	-5%	0%	6%
	Quintile 3	-7%	0%	-1%	0%	0%
	Quintile 4	-3%	-2%	-3%	0%	1%
	Quintile 5	1%	-0%	1%	0%	-1%

# **PX.16 Placed 18 year old applicants from Scotland by POLAR3 quintile: 14 days after A level results day** Placed 18 year old applicants: entry rate





# **PX.17 Placed 18 year old applicants from Scotland by POLAR3 quintile: 14 days after A level results day** Placed 18 year old applicants: entry rate

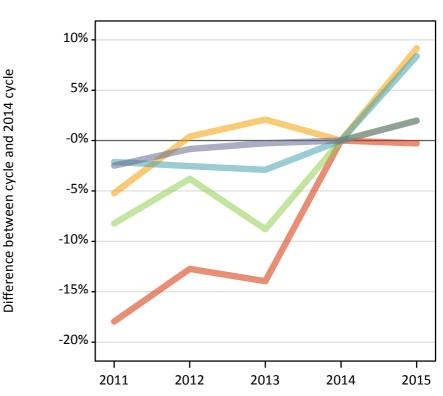
Applicant Status	POLAR3	2011	2012	2013	2014	2015
Placed	Quintile 1	7.5%	8.3%	8.7%	9.8%	10.0%
	Quintile 2	12.3%	11.9%	12.3%	13.0%	14.2%
	Quintile 3	16.4%	17.9%	17.8%	18.2%	18.6%
	Quintile 4	21.5%	21.9%	22.0%	22.7%	23.4%
	Quintile 5	34.3%	34.4%	34.9%	34.9%	35.2%

# PX.18 Placed 18 year old applicants from Scotland by POLAR3 quintile: 14 days after A level results day

Applicant Status	POLAR3	2011	2012	2013	2014	2015
Placed	Quintile 1	100	100	100	100	100
	Quintile 2	164	143	142	133	142
	Quintile 3	219	216	205	185	186
	Quintile 4	287	264	253	231	234
	Quintile 5	459	415	402	355	353

## **PX.19 Placed 18 year old applicants from Wales by POLAR3 quintile: 14 days after A level results day** Placed 18 year old applicants: change relative to 2014 cycle totals





## PX.20 Placed 18 year old applicants from Wales by POLAR3 quintile: 14 days after A level results day

Applicant Status	POLAR3	2011	2012	2013	2014	2015
Placed	Quintile 1	1,210	1,290	1,270	1,480	1,470
	Quintile 2	1,850	1,960	2,000	1,960	2,140
	Quintile 3	1,600	1,680	1,590	1,740	1,780
	Quintile 4	2,160	2,150	2,150	2,210	2,400
	Quintile 5	2,580	2,630	2,640	2,650	2,700

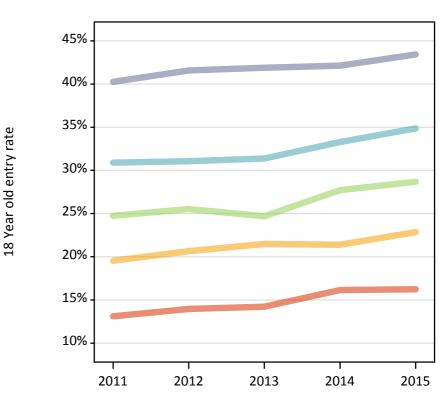
# PX.21 Placed 18 year old applicants from Wales by POLAR3 quintile: 14 days after A level results day

Placed 18 year old applicants: change relative to 2014 cycle totals

Applicant Status	POLAR3	2011	2012	2013	2014	2015
Placed	Quintile 1	-18%	-13%	-14%	0%	-0%
	Quintile 2	-5%	0%	2%	0%	9%
	Quintile 3	-8%	-4%	-9%	0%	2%
	Quintile 4	-2%	-3%	-3%	0%	8%
	Quintile 5	-2%	-1%	-0%	0%	2%

# **PX.22 Placed 18 year old applicants from Wales by POLAR3 quintile: 14 days after A level results day** Placed 18 year old applicants: entry rate





# **PX.23 Placed 18 year old applicants from Wales by POLAR3 quintile: 14 days after A level results day** Placed 18 year old applicants: entry rate

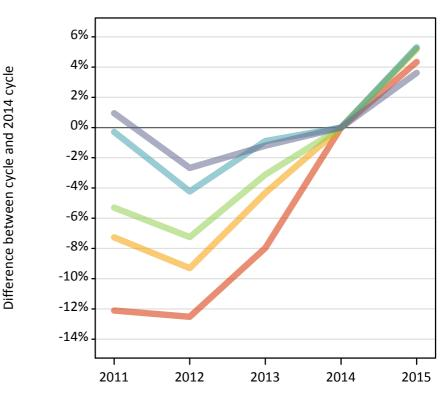
Applicant Status	POLAR3	2011	2012	2013	2014	2015
Placed	Quintile 1	13.1%	14.0%	14.2%	16.2%	16.2%
	Quintile 2	19.5%	20.6%	21.5%	21.4%	22.9%
	Quintile 3	24.8%	25.5%	24.7%	27.7%	28.7%
	Quintile 4	30.9%	31.1%	31.4%	33.3%	34.9%
	Quintile 5	40.3%	41.6%	41.9%	42.1%	43.4%

# PX.24 Placed 18 year old applicants from Wales by POLAR3 quintile: 14 days after A level results day

Applicant Status	POLAR3	2011	2012	2013	2014	2015
Placed	Quintile 1	100	100	100	100	100
	Quintile 2	149	148	151	132	141
	Quintile 3	189	183	174	172	177
	Quintile 4	236	223	221	206	215
	Quintile 5	307	298	295	261	267

## **PX.25 Placed 18 year old applicants from the UK by POLAR3 quintile: 14 days after A level results day** Placed 18 year old applicants: change relative to 2014 cycle totals





#### PX.26 Placed 18 year old applicants from the UK by POLAR3 quintile: 14 days after A level results day

Applicant Status	POLAR3	2011	2012	2013	2014	2015
Placed	Quintile 1	20,750	20,660	21,730	23,610	24,640
	Quintile 2	31,240	30,560	32,240	33,690	35,450
	Quintile 3	40,380	39,540	41,300	42,630	44,860
	Quintile 4	51,590	49,550	51,280	51,740	54,490
	Quintile 5	71,410	68,840	69,880	70,740	73,300

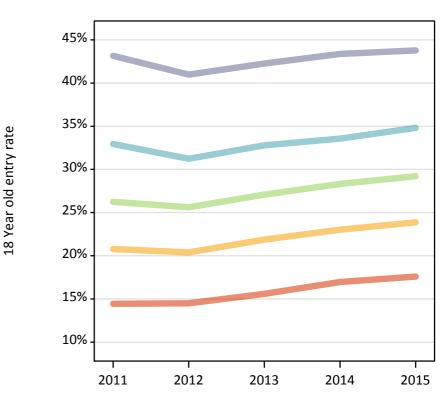
# PX.27 Placed 18 year old applicants from the UK by POLAR3 quintile: 14 days after A level results day

Placed 18 year old applicants: change relative to 2014 cycle totals

Applicant Status	POLAR3	2011	2012	2013	2014	2015
Placed	Quintile 1	-12%	-13%	-8%	0%	4%
	Quintile 2	-7%	-9%	-4%	0%	5%
	Quintile 3	-5%	-7%	-3%	0%	5%
	Quintile 4	-0%	-4%	-1%	0%	5%
	Quintile 5	1%	-3%	-1%	0%	4%

# **PX.28 Placed 18 year old applicants from the UK by POLAR3 quintile: 14 days after A level results day** Placed 18 year old applicants: entry rate





# **PX.29 Placed 18 year old applicants from the UK by POLAR3 quintile: 14 days after A level results day** Placed 18 year old applicants: entry rate

Applicant Status	POLAR3	2011	2012	2013	2014	2015
Placed	Quintile 1	14.4%	14.5%	15.6%	17.0%	17.6%
	Quintile 2	20.8%	20.4%	21.9%	23.0%	23.9%
	Quintile 3	26.2%	25.6%	27.1%	28.3%	29.2%
	Quintile 4	32.9%	31.2%	32.8%	33.6%	34.8%
	Quintile 5	43.1%	41.0%	42.3%	43.4%	43.8%

# PX.30 Placed 18 year old applicants from the UK by POLAR3 quintile: 14 days after A level results day

Applicant Status	POLAR3	2011	2012	2013	2014	2015
Placed	Quintile 1	100	100	100	100	100
	Quintile 2	144	141	140	136	136
	Quintile 3	182	177	174	167	166
	Quintile 4	228	215	210	198	198
	Quintile 5	299	283	271	256	249