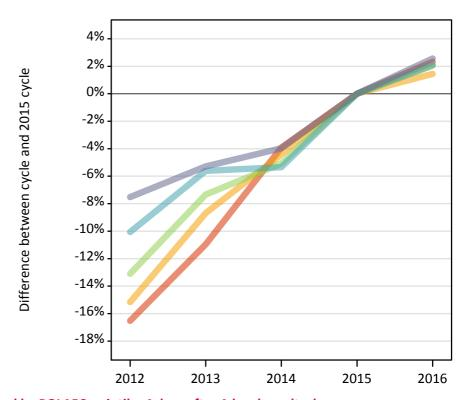


Daily Clearing Analysis: POLAR3

Analysis at 00:05 on Monday 22 August 2016 (4 days after A level results day)
P.1 Placed 18 year old applicants from England by POLAR3 quintile: 4 days after A level results day

Placed 18 year old applicants: change relative to 2015 cycle totals





P.2 Placed 18 year old applicants from England by POLAR3 quintile: 4 days after A level results day

Applicant Status	POLAR3	2012	2013	2014	2015	2016
Placed	Quintile 1	17,330	18,490	19,950	20,760	21,240
	Quintile 2	25,020	26,930	28,190	29,490	29,920
	Quintile 3	32,460	34,620	35,460	37,360	38,120
	Quintile 4	39,620	41,580	41,700	44,050	44,970
	Quintile 5	53,880	55,180	55,950	58,250	59,750


P.3 Placed 18 year old applicants from England by POLAR3 quintile: 4 days after A level results day

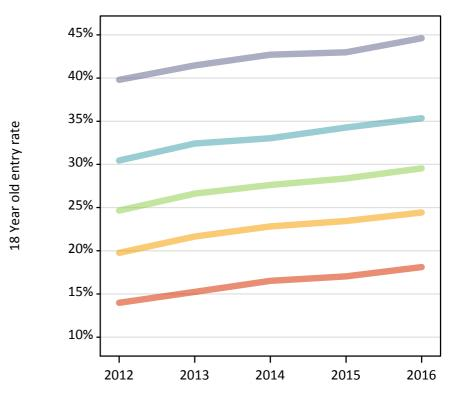
Placed 18 year old applicants: change relative to 2015 cycle totals

Applicant Status	POLAR3	2012	2013	2014	2015	2016
Placed	Quintile 1	-17%	-11%	-4%	0%	2%
	Quintile 2	-15%	-9%	-4%	0%	1%
	Quintile 3	-13%	-7%	-5%	0%	2%
	Quintile 4	-10%	-6%	-5%	0%	2%
	Quintile 5	-8%	-5%	-4%	0%	3%

P.4 Placed 18 year old applicants from England by POLAR3 quintile: 4 days after A level results day

Placed 18 year old applicants: entry rate





P.5 Placed 18 year old applicants from England by POLAR3 quintile: 4 days after A level results day Placed 18 year old applicants: entry rate


Applicant Status	POLAR3	2012	2013	2014	2015	2016
Placed	Quintile 1	14.0%	15.2%	16.5%	17.0%	18.1%
	Quintile 2	19.8%	21.7%	22.8%	23.5%	24.4%
	Quintile 3	24.6%	26.6%	27.6%	28.4%	29.5%
	Quintile 4	30.5%	32.4%	33.0%	34.3%	35.3%
	Quintile 5	39.8%	41.5%	42.7%	43.0%	44.6%

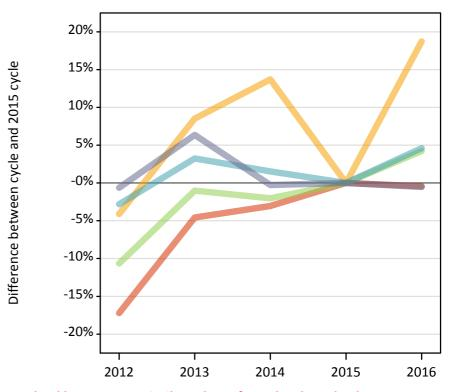
P.6 Placed 18 year old applicants from England by POLAR3 quintile: 4 days after A level results day Placed 18 year old applicants: entry rate (indexed to 100 = Quintile 1)

Applicant Status	POLAR3	2012	2013	2014	2015	2016
Placed	Quintile 1	100	100	100	100	100
	Quintile 2	141	142	138	138	135
	Quintile 3	176	175	167	167	163
	Quintile 4	218	213	200	201	195
	Quintile 5	285	272	259	252	246

P.7 Placed 18 year old applicants from Northern Ireland by POLAR3 quintile: 4 days after A level results day

Placed 18 year old applicants: change relative to 2015 cycle totals





P.8 Placed 18 year old applicants from Northern Ireland by POLAR3 quintile: 4 days after A level results day


Applicant Status	POLAR3	2012	2013	2014	2015	2016
Placed	Quintile 1	380	440	450	460	460
	Quintile 2	630	710	750	660	780
	Quintile 3	1,060	1,170	1,160	1,180	1,230
	Quintile 4	2,210	2,350	2,310	2,280	2,380
	Quintile 5	2,980	3,190	3,000	3,000	2,990

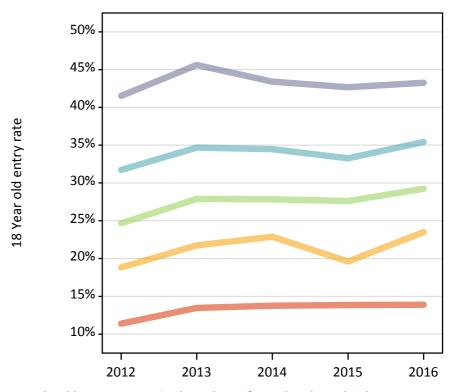
P.9 Placed 18 year old applicants from Northern Ireland by POLAR3 quintile: 4 days after A level results day Placed 18 year old applicants: change relative to 2015 cycle totals

Applicant Status	POLAR3	2012	2013	2014	2015	2016
Placed	Quintile 1	-17%	-5%	-3%	0%	-0%
	Quintile 2	-4%	9%	14%	0%	19%
	Quintile 3	-11%	-1%	-2%	0%	4%
	Quintile 4	-3%	3%	2%	0%	5%
	Quintile 5	-1%	6%	-0%	0%	-1%

P.10 Placed 18 year old applicants from Northern Ireland by POLAR3 quintile: 4 days after A level results day

Placed 18 year old applicants: entry rate





P.11 Placed 18 year old applicants from Northern Ireland by POLAR3 quintile: 4 days after A level results day Placed 18 year old applicants: entry rate


Applicant Status	POLAR3	2012	2013	2014	2015	2016
Placed	Quintile 1	11.4%	13.5%	13.8%	13.9%	13.9%
	Quintile 2	18.8%	21.8%	22.9%	19.6%	23.5%
	Quintile 3	24.7%	27.9%	27.8%	27.6%	29.3%
	Quintile 4	31.7%	34.7%	34.5%	33.3%	35.4%
	Quintile 5	41.5%	45.6%	43.4%	42.7%	43.3%

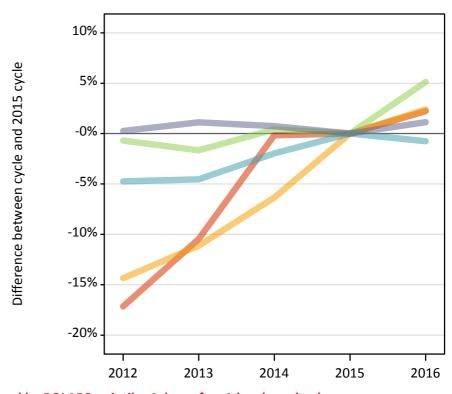
P.12 Placed 18 year old applicants from Northern Ireland by POLAR3 quintile: 4 days after A level results day Placed 18 year old applicants: entry rate (indexed to 100 = Quintile 1)

Applicant Status	POLAR3	2012	2013	2014	2015	2016
Placed	Quintile 1	100	100	100	100	100
	Quintile 2	165	161	166	142	169
	Quintile 3	217	207	202	199	210
	Quintile 4	279	257	250	240	255
	Quintile 5	365	339	315	308	311

P.13 Placed 18 year old applicants from Scotland by POLAR3 quintile: 4 days after A level results day

Placed 18 year old applicants: change relative to 2015 cycle totals





P.14 Placed 18 year old applicants from Scotland by POLAR3 quintile: 4 days after A level results day


Applicant Status	POLAR3	2012	2013	2014	2015	2016
Placed	Quintile 1	480	520	580	580	600
	Quintile 2	1,250	1,300	1,370	1,460	1,500
	Quintile 3	2,150	2,130	2,170	2,160	2,280
	Quintile 4	3,250	3,260	3,350	3,420	3,390
	Quintile 5	6,670	6,720	6,700	6,650	6,720

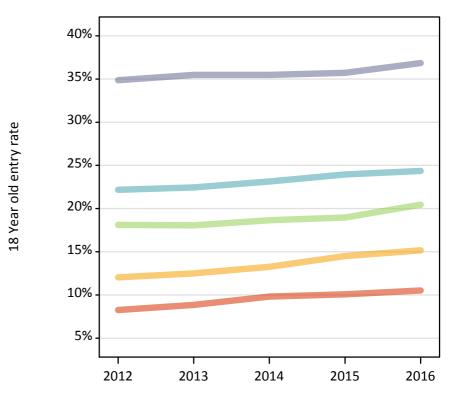
P.15 Placed 18 year old applicants from Scotland by POLAR3 quintile: 4 days after A level results day Placed 18 year old applicants: change relative to 2015 cycle totals

Applicant Status	POLAR3	2012	2013	2014	2015	2016
Placed	Quintile 1	-17%	-10%	-0%	0%	2%
	Quintile 2	-14%	-11%	-6%	0%	2%
	Quintile 3	-1%	-2%	0%	0%	5%
	Quintile 4	-5%	-5%	-2%	0%	-1%
	Quintile 5	0%	1%	1%	0%	1%

P.16 Placed 18 year old applicants from Scotland by POLAR3 quintile: 4 days after A level results day

Placed 18 year old applicants: entry rate





P.17 Placed 18 year old applicants from Scotland by POLAR3 quintile: 4 days after A level results day Placed 18 year old applicants: entry rate

Applicant Status	POLAR3	2012	2013	2014	2015	2016
Placed	Quintile 1	8.2%	8.8%	9.8%	10.1%	10.5%
	Quintile 2	12.0%	12.5%	13.3%	14.5%	15.2%
	Quintile 3	18.1%	18.1%	18.7%	19.0%	20.5%
	Quintile 4	22.2%	22.5%	23.1%	24.0%	24.4%
	Quintile 5	34.9%	35.5%	35.5%	35.7%	36.8%

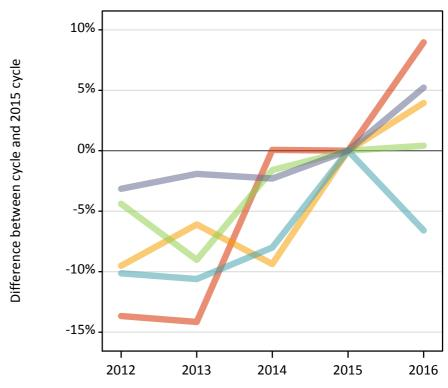
P.18 Placed 18 year old applicants from Scotland by POLAR3 quintile: 4 days after A level results day Placed 18 year old applicants: entry rate (indexed to 100 = Quintile 1)

Applicant Status	POLAR3	2012	2013	2014	2015	2016
Placed	Quintile 1	100	100	100	100	100
	Quintile 2	146	141	135	144	144
	Quintile 3	220	204	190	188	194
	Quintile 4	269	254	236	238	231
	Quintile 5	423	401	362	355	350

P.19 Placed 18 year old applicants from Wales by POLAR3 quintile: 4 days after A level results day

Placed 18 year old applicants: change relative to 2015 cycle totals





P.20 Placed 18 year old applicants from Wales by POLAR3 quintile: 4 days after A level results day

Applicant Status	POLAR3	2012	2013	2014	2015	2016
Placed	Quintile 1	1,210	1,210	1,410	1,410	1,530
	Quintile 2	1,860	1,930	1,860	2,050	2,130
	Quintile 3	1,610	1,530	1,660	1,690	1,690
	Quintile 4	2,080	2,070	2,130	2,310	2,160
	Quintile 5	2,530	2,560	2,550	2,610	2,740

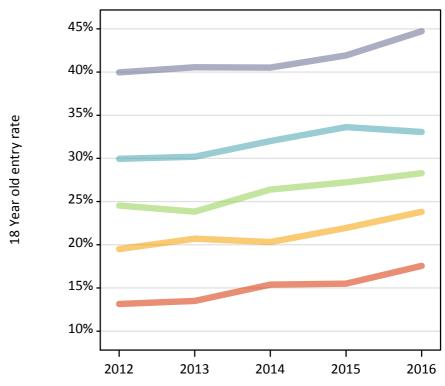
P.21 Placed 18 year old applicants from Wales by POLAR3 quintile: 4 days after A level results day Placed 18 year old applicants: change relative to 2015 cycle totals

Applicant Status	POLAR3	2012	2013	2014	2015	2016
Placed	Quintile 1	-14%	-14%	0%	0%	9%
	Quintile 2	-10%	-6%	-9%	0%	4%
	Quintile 3	-4%	-9%	-2%	0%	0%
	Quintile 4	-10%	-11%	-8%	0%	-7%
	Quintile 5	-3%	-2%	-2%	0%	5%

P.22 Placed 18 year old applicants from Wales by POLAR3 quintile: 4 days after A level results day

Placed 18 year old applicants: entry rate





P.23 Placed 18 year old applicants from Wales by POLAR3 quintile: 4 days after A level results day Placed 18 year old applicants: entry rate


Applicant Status	POLAR3	2012	2013	2014	2015	2016
Placed	Quintile 1	13.1%	13.5%	15.4%	15.5%	17.6%
	Quintile 2	19.5%	20.7%	20.3%	22.0%	23.8%
	Quintile 3	24.5%	23.8%	26.4%	27.2%	28.3%
	Quintile 4	29.9%	30.2%	32.0%	33.6%	33.1%
	Quintile 5	40.0%	40.6%	40.5%	41.9%	44.7%

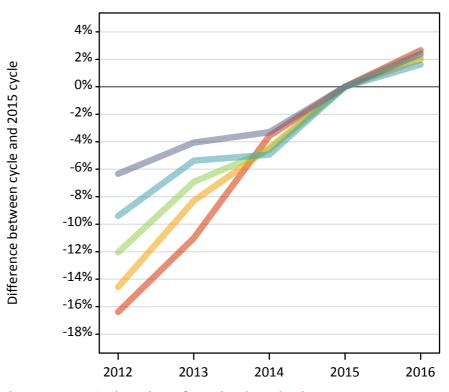
P.24 Placed 18 year old applicants from Wales by POLAR3 quintile: 4 days after A level results day Placed 18 year old applicants: entry rate (indexed to 100 = Quintile 1)

Applicant Status	POLAR3	2012	2013	2014	2015	2016
Placed	Quintile 1	100	100	100	100	100
	Quintile 2	148	153	132	142	136
	Quintile 3	187	176	172	176	161
	Quintile 4	228	224	208	217	188
	Quintile 5	304	300	263	271	255

P.25 Placed 18 year old applicants from the UK by POLAR3 quintile: 4 days after A level results day

Placed 18 year old applicants: change relative to 2015 cycle totals





P.26 Placed 18 year old applicants from the UK by POLAR3 quintile: 4 days after A level results day


Applicant Status	POLAR3	2012	2013	2014	2015	2016
Placed	Quintile 1	19,410	20,650	22,380	23,210	23,830
	Quintile 2	28,760	30,870	32,170	33,660	34,330
	Quintile 3	37,280	39,450	40,450	42,390	43,320
	Quintile 4	47,160	49,250	49,490	52,050	52,900
	Quintile 5	66,050	67,650	68,190	70,510	72,210

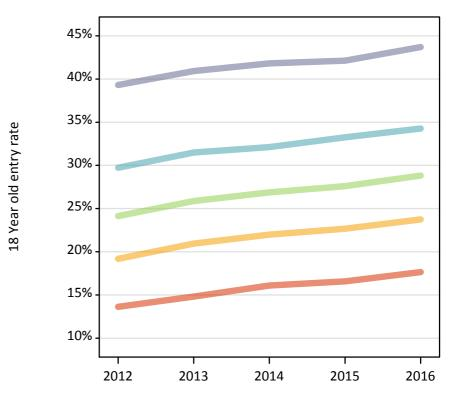
P.27 Placed 18 year old applicants from the UK by POLAR3 quintile: 4 days after A level results day Placed 18 year old applicants: change relative to 2015 cycle totals

Applicant Status	POLAR3	2012	2013	2014	2015	2016
Placed	Quintile 1	-16%	-11%	-4%	0%	3%
	Quintile 2	-15%	-8%	-4%	0%	2%
	Quintile 3	-12%	-7%	-5%	0%	2%
	Quintile 4	-9%	-5%	-5%	0%	2%
	Quintile 5	-6%	-4%	-3%	0%	2%

P.28 Placed 18 year old applicants from the UK by POLAR3 quintile: 4 days after A level results day

Placed 18 year old applicants: entry rate





P.29 Placed 18 year old applicants from the UK by POLAR3 quintile: 4 days after A level results day Placed 18 year old applicants: entry rate

Applicant Status	POLAR3	2012	2013	2014	2015	2016
Placed	Quintile 1	13.6%	14.8%	16.1%	16.6%	17.6%
	Quintile 2	19.2%	20.9%	22.0%	22.7%	23.7%
	Quintile 3	24.1%	25.9%	26.9%	27.6%	28.8%
	Quintile 4	29.7%	31.5%	32.1%	33.3%	34.3%
	Quintile 5	39.3%	40.9%	41.8%	42.1%	43.7%

P.30 Placed 18 year old applicants from the UK by POLAR3 quintile: 4 days after A level results day Placed 18 year old applicants: entry rate (indexed to 100 = Quintile 1)

Applicant Status POLAR3 Placed Quintile 1 Quintile 2 Quintile 3 Quintile 4 Quintile 5