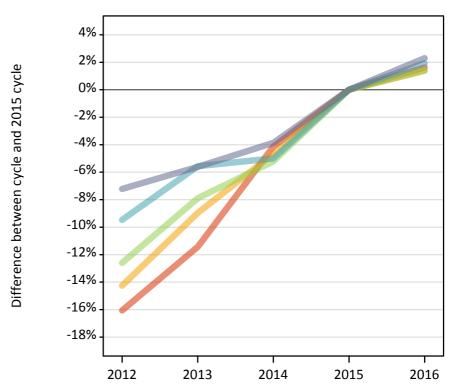


Daily Clearing Analysis: POLAR3

Analysis at 00:05 on Thursday 25 August 2016 (7 days after A level results day)
P.1 Placed 18 year old applicants from England by POLAR3 quintile: 7 days after A level results day
Placed 18 year old applicants; shange relative to 2015 cycle totals

Placed 18 year old applicants: change relative to 2015 cycle totals





P.2 Placed 18 year old applicants from England by POLAR3 quintile: 7 days after A level results day

Applicant Status	POLAR3	2012	2013	2014	2015	2016
Placed	Quintile 1	18,060	19,050	20,620	21,510	21,860
	Quintile 2	26,130	27,740	29,050	30,470	30,890
	Quintile 3	33,920	35,750	36,780	38,810	39,360
	Quintile 4	41,110	42,890	43,150	45,410	46,290
	Quintile 5	55,750	56,720	57,770	60,090	61,480

P.3 Placed 18 year old applicants from England by POLAR3 quintile: 7 days after A level results day

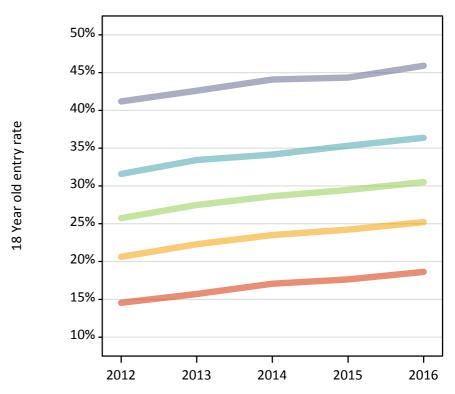
Placed 18 year old applicants: change relative to 2015 cycle totals

Applicant Status	POLAR3	2012	2013	2014	2015	2016
Placed	Quintile 1	-16%	-11%	-4%	0%	2%
	Quintile 2	-14%	-9%	-5%	0%	1%
	Quintile 3	-13%	-8%	-5%	0%	1%
	Quintile 4	-9%	-6%	-5%	0%	2%
	Quintile 5	-7%	-6%	-4%	0%	2%

P.4 Placed 18 year old applicants from England by POLAR3 quintile: 7 days after A level results day

Placed 18 year old applicants: entry rate





P.5 Placed 18 year old applicants from England by POLAR3 quintile: 7 days after A level results day Placed 18 year old applicants: entry rate


Applicant Status	POLAR3	2012	2013	2014	2015	2016
Placed	Quintile 1	14.6%	15.7%	17.1%	17.6%	18.6%
	Quintile 2	20.6%	22.3%	23.5%	24.2%	25.2%
	Quintile 3	25.8%	27.5%	28.6%	29.5%	30.5%
	Quintile 4	31.6%	33.4%	34.2%	35.3%	36.4%
	Quintile 5	41.2%	42.6%	44.1%	44.3%	45.9%

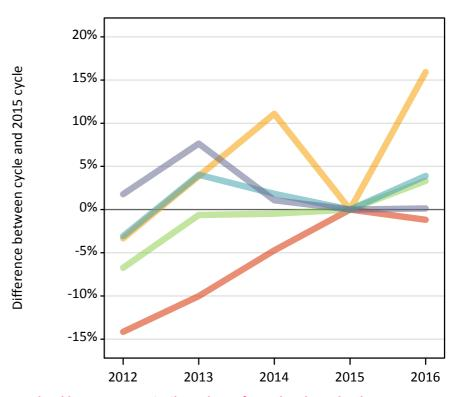
P.6 Placed 18 year old applicants from England by POLAR3 quintile: 7 days after A level results day Placed 18 year old applicants: entry rate (indexed to 100 = Quintile 1)

Applicant Status	POLAR3	2012	2013	2014	2015	2016
Placed	Quintile 1	100	100	100	100	100
	Quintile 2	142	142	138	137	135
	Quintile 3	177	175	168	167	164
	Quintile 4	217	213	200	200	195
	Quintile 5	283	271	258	251	246

P.7 Placed 18 year old applicants from Northern Ireland by POLAR3 quintile: 7 days after A level results day

Placed 18 year old applicants: change relative to 2015 cycle totals





P.8 Placed 18 year old applicants from Northern Ireland by POLAR3 quintile: 7 days after A level results day


Applicant Status	POLAR3	2012	2013	2014	2015	2016
Placed	Quintile 1	440	460	490	510	500
	Quintile 2	700	750	800	720	840
	Quintile 3	1,180	1,250	1,260	1,260	1,300
	Quintile 4	2,340	2,510	2,460	2,410	2,510
	Quintile 5	3,200	3,380	3,180	3,140	3,150

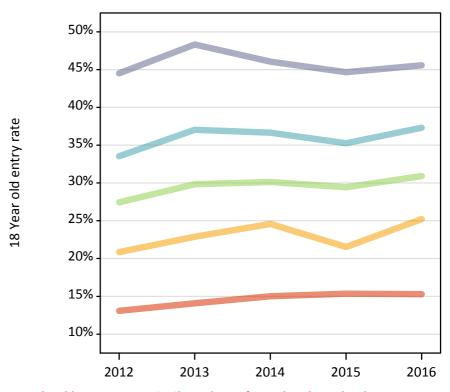
P.9 Placed 18 year old applicants from Northern Ireland by POLAR3 quintile: 7 days after A level results day Placed 18 year old applicants: change relative to 2015 cycle totals

Applicant Status	POLAR3	2012	2013	2014	2015	2016
Placed	Quintile 1	-14%	-10%	-5%	0%	-1%
	Quintile 2	-3%	4%	11%	0%	16%
	Quintile 3	-7%	-1%	-0%	0%	3%
	Quintile 4	-3%	4%	2%	0%	4%
	Quintile 5	2%	8%	1%	0%	0%

P.10 Placed 18 year old applicants from Northern Ireland by POLAR3 quintile: 7 days after A level results day

Placed 18 year old applicants: entry rate





P.11 Placed 18 year old applicants from Northern Ireland by POLAR3 quintile: 7 days after A level results day Placed 18 year old applicants: entry rate

Applicant Status	POLAR3	2012	2013	2014	2015	2016
Placed	Quintile 1	13.1%	14.1%	15.0%	15.4%	15.3%
	Quintile 2	20.8%	22.9%	24.6%	21.5%	25.2%
	Quintile 3	27.4%	29.8%	30.1%	29.4%	30.9%
	Quintile 4	33.6%	37.0%	36.6%	35.3%	37.3%
	Quintile 5	44.5%	48.3%	46.0%	44.7%	45.6%

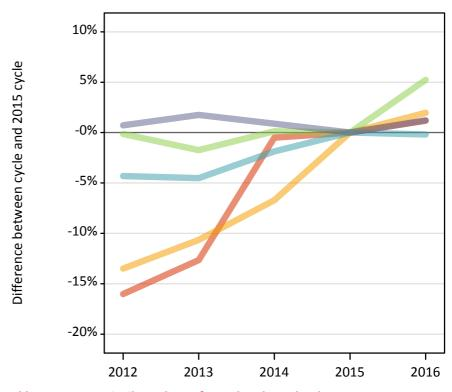
P.12 Placed 18 year old applicants from Northern Ireland by POLAR3 quintile: 7 days after A level results day Placed 18 year old applicants: entry rate (indexed to 100 = Quintile 1)

Applicant Status	POLAR3	2012	2013	2014	2015	2016
Placed	Quintile 1	100	100	100	100	100
	Quintile 2	159	162	164	140	165
	Quintile 3	210	212	201	192	202
	Quintile 4	256	263	244	230	244
	Quintile 5	340	343	307	291	298

P.13 Placed 18 year old applicants from Scotland by POLAR3 quintile: 7 days after A level results day

Placed 18 year old applicants: change relative to 2015 cycle totals





P.14 Placed 18 year old applicants from Scotland by POLAR3 quintile: 7 days after A level results day


Applicant Status	POLAR3	2012	2013	2014	2015	2016
Placed	Quintile 1	500	520	590	590	600
	Quintile 2	1,280	1,320	1,380	1,470	1,500
	Quintile 3	2,170	2,140	2,180	2,180	2,290
	Quintile 4	3,280	3,270	3,370	3,430	3,420
	Quintile 5	6,720	6,790	6,730	6,670	6,750

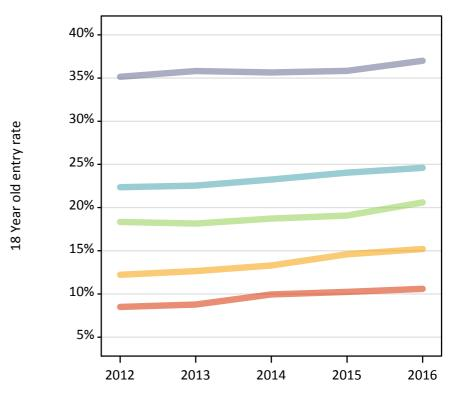
P.15 Placed 18 year old applicants from Scotland by POLAR3 quintile: 7 days after A level results day Placed 18 year old applicants: change relative to 2015 cycle totals

Applicant Status	POLAR3	2012	2013	2014	2015	2016
Placed	Quintile 1	-16%	-13%	-1%	0%	1%
	Quintile 2	-14%	-11%	-7%	0%	2%
	Quintile 3	-0%	-2%	0%	0%	5%
	Quintile 4	-4%	-5%	-2%	0%	-0%
	Quintile 5	1%	2%	1%	0%	1%

P.16 Placed 18 year old applicants from Scotland by POLAR3 quintile: 7 days after A level results day

Placed 18 year old applicants: entry rate





P.17 Placed 18 year old applicants from Scotland by POLAR3 quintile: 7 days after A level results day Placed 18 year old applicants: entry rate

Applicant Status	POLAR3	2012	2013	2014	2015	2016
Placed	Quintile 1	8.5%	8.8%	9.9%	10.2%	10.6%
	Quintile 2	12.2%	12.6%	13.3%	14.6%	15.2%
	Quintile 3	18.3%	18.1%	18.7%	19.1%	20.6%
	Quintile 4	22.4%	22.5%	23.2%	24.0%	24.6%
	Quintile 5	35.1%	35.8%	35.7%	35.8%	37.0%

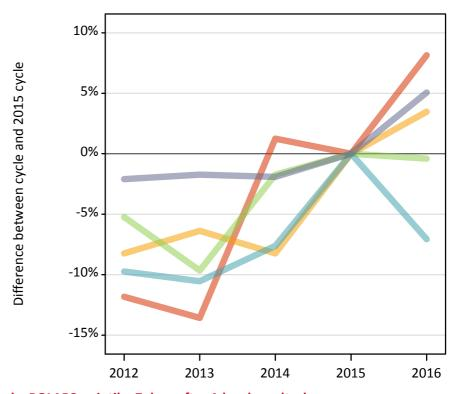
P.18 Placed 18 year old applicants from Scotland by POLAR3 quintile: 7 days after A level results day Placed 18 year old applicants: entry rate (indexed to 100 = Quintile 1)

Applicant Status	POLAR3	2012	2013	2014	2015	2016
Placed	Quintile 1	100	100	100	100	100
	Quintile 2	144	144	134	143	144
	Quintile 3	215	207	188	186	194
	Quintile 4	263	257	234	235	232
	Quintile 5	413	408	359	350	349

P.19 Placed 18 year old applicants from Wales by POLAR3 quintile: 7 days after A level results day

Placed 18 year old applicants: change relative to 2015 cycle totals





P.20 Placed 18 year old applicants from Wales by POLAR3 quintile: 7 days after A level results day

Applicant Status	POLAR3	2012	2013	2014	2015	2016
Placed	Quintile 1	1,270	1,240	1,460	1,440	1,550
	Quintile 2	1,930	1,970	1,930	2,100	2,170
	Quintile 3	1,650	1,570	1,710	1,740	1,730
	Quintile 4	2,130	2,110	2,180	2,360	2,200
	Quintile 5	2,610	2,620	2,610	2,660	2,800

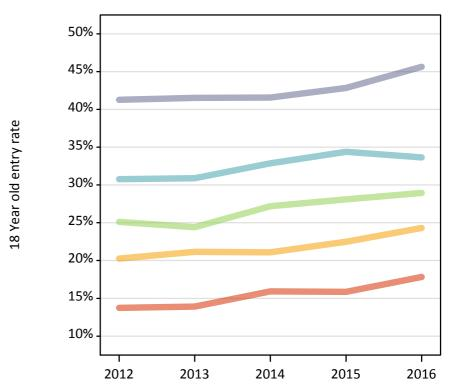
P.21 Placed 18 year old applicants from Wales by POLAR3 quintile: 7 days after A level results day Placed 18 year old applicants: change relative to 2015 cycle totals

Applicant Status	POLAR3	2012	2013	2014	2015	2016
Placed	Quintile 1	-12%	-14%	1%	0%	8%
	Quintile 2	-8%	-6%	-8%	0%	3%
	Quintile 3	-5%	-10%	-2%	0%	-0%
	Quintile 4	-10%	-11%	-8%	0%	-7%
	Quintile 5	-2%	-2%	-2%	0%	5%

P.22 Placed 18 year old applicants from Wales by POLAR3 quintile: 7 days after A level results day

Placed 18 year old applicants: entry rate





P.23 Placed 18 year old applicants from Wales by POLAR3 quintile: 7 days after A level results day Placed 18 year old applicants: entry rate

Applicant Status	POLAR3	2012	2013	2014	2015	2016
Placed	Quintile 1	13.7%	13.9%	15.9%	15.8%	17.8%
	Quintile 2	20.3%	21.2%	21.1%	22.5%	24.3%
	Quintile 3	25.1%	24.4%	27.2%	28.1%	28.9%
	Quintile 4	30.8%	30.9%	32.9%	34.4%	33.6%
	Quintile 5	41.3%	41.5%	41.6%	42.8%	45.6%

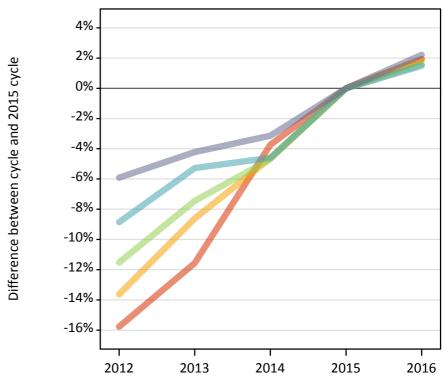
P.24 Placed 18 year old applicants from Wales by POLAR3 quintile: 7 days after A level results day Placed 18 year old applicants: entry rate (indexed to 100 = Quintile 1)

Applicant Status	POLAR3	2012	2013	2014	2015	2016
Placed	Quintile 1	100	100	100	100	100
	Quintile 2	148	152	132	142	136
	Quintile 3	183	176	171	177	162
	Quintile 4	224	222	206	217	189
	Quintile 5	301	299	261	270	256

P.25 Placed 18 year old applicants from the UK by POLAR3 quintile: 7 days after A level results day

Placed 18 year old applicants: change relative to 2015 cycle totals





P.26 Placed 18 year old applicants from the UK by POLAR3 quintile: 7 days after A level results day


Applicant Status	POLAR3	2012	2013	2014	2015	2016
Placed	Quintile 1	20,260	21,270	23,150	24,050	24,520
	Quintile 2	30,030	31,770	33,160	34,770	35,410
	Quintile 3	38,920	40,710	41,930	43,990	44,680
	Quintile 4	48,870	50,790	51,150	53,620	54,410
	Quintile 5	68,280	69,510	70,290	72,570	74,170

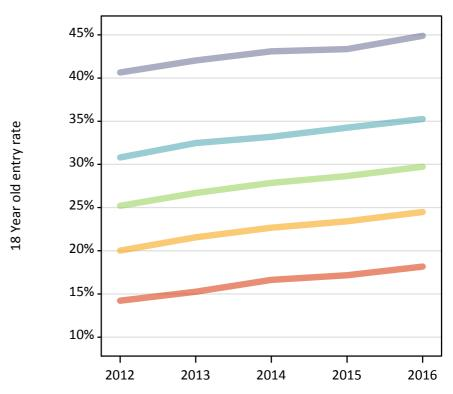
P.27 Placed 18 year old applicants from the UK by POLAR3 quintile: 7 days after A level results day Placed 18 year old applicants: change relative to 2015 cycle totals

Applicant Status	POLAR3	2012	2013	2014	2015	2016
Placed	Quintile 1	-16%	-12%	-4%	0%	2%
	Quintile 2	-14%	-9%	-5%	0%	2%
	Quintile 3	-12%	-7%	-5%	0%	2%
	Quintile 4	-9%	-5%	-5%	0%	1%
	Quintile 5	-6%	-4%	-3%	0%	2%

P.28 Placed 18 year old applicants from the UK by POLAR3 quintile: 7 days after A level results day

Placed 18 year old applicants: entry rate





P.29 Placed 18 year old applicants from the UK by POLAR3 quintile: 7 days after A level results day Placed 18 year old applicants: entry rate

Applicant Status	POLAR3	2012	2013	2014	2015	2016
Placed	Quintile 1	14.2%	15.3%	16.6%	17.2%	18.2%
	Quintile 2	20.0%	21.6%	22.7%	23.4%	24.5%
	Quintile 3	25.2%	26.7%	27.9%	28.6%	29.7%
	Quintile 4	30.8%	32.5%	33.2%	34.3%	35.2%
	Quintile 5	40.6%	42.0%	43.1%	43.4%	44.9%

P.30 Placed 18 year old applicants from the UK by POLAR3 quintile: 7 days after A level results day Placed 18 year old applicants: entry rate (indexed to 100 = Quintile 1)

Applicant Status	POLAR3	2012	2013	2014	2015	2016
Placed	Quintile 1	100	100	100	100	100
	Quintile 2	141	141	136	136	135
	Quintile 3	177	175	167	167	164
	Quintile 4	217	213	200	200	194
	Quintile 5	286	275	259	253	247