

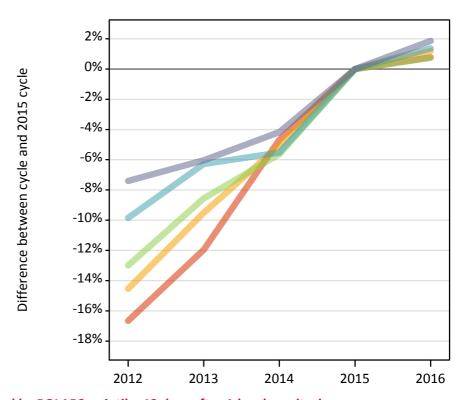
Daily Clearing Analysis: POLAR3

Analysis at 00:05 on Wednesday 31 August 2016 (13 days after A level results day)

P.1 Placed 18 year old applicants from England by POLAR3 quintile: 13 days after A level results day

Placed 18 year old applicants: change relative to 2015 cycle totals





P.2 Placed 18 year old applicants from England by POLAR3 quintile: 13 days after A level results day

Applicant Status	POLAR3	2012	2013	2014	2015	2016
Placed	Quintile 1	18,350	19,380	20,980	22,010	22,180
	Quintile 2	26,540	28,100	29,480	31,050	31,420
	Quintile 3	34,440	36,190	37,350	39,580	39,870
	Quintile 4	41,630	43,280	43,630	46,180	46,810
	Quintile 5	56,250	57,080	58,210	60,750	61,880

P.3 Placed 18 year old applicants from England by POLAR3 quintile: 13 days after A level results day

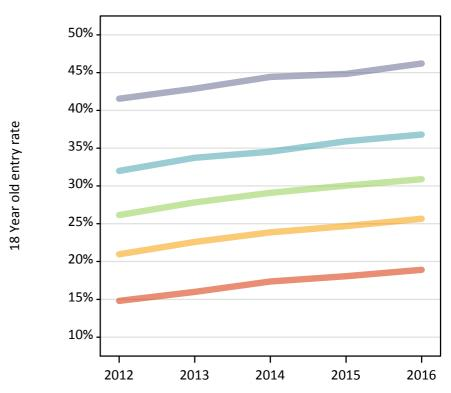
Placed 18 year old applicants: change relative to 2015 cycle totals

Applicant Status	POLAR3	2012	2013	2014	2015	2016
Placed	Quintile 1	-17%	-12%	-5%	0%	1%
	Quintile 2	-15%	-10%	-5%	0%	1%
	Quintile 3	-13%	-9%	-6%	0%	1%
	Quintile 4	-10%	-6%	-6%	0%	1%
	Quintile 5	-7%	-6%	-4%	0%	2%

P.4 Placed 18 year old applicants from England by POLAR3 quintile: 13 days after A level results day

Placed 18 year old applicants: entry rate





P.5 Placed 18 year old applicants from England by POLAR3 quintile: 13 days after A level results day Placed 18 year old applicants: entry rate

Applicant Status	POLAR3	2012	2013	2014	2015	2016
Placed	Quintile 1	14.8%	16.0%	17.4%	18.1%	18.9%
	Quintile 2	21.0%	22.6%	23.9%	24.7%	25.7%
	Quintile 3	26.1%	27.8%	29.1%	30.1%	30.9%
	Quintile 4	32.0%	33.7%	34.5%	35.9%	36.8%
	Quintile 5	41.5%	42.9%	44.4%	44.8%	46.2%

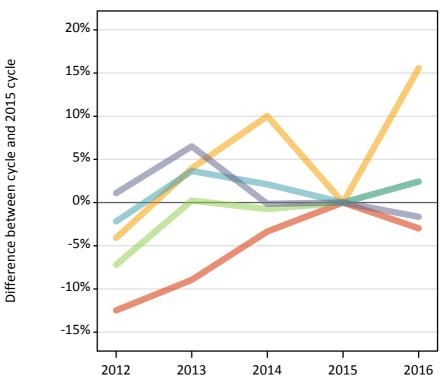
P.6 Placed 18 year old applicants from England by POLAR3 quintile: 13 days after A level results day Placed 18 year old applicants: entry rate (indexed to 100 = Quintile 1)

Applicant Status	POLAR3	2012	2013	2014	2015	2016
Placed	Quintile 1	100	100	100	100	100
	Quintile 2	142	141	137	137	136
	Quintile 3	177	174	168	167	163
	Quintile 4	216	211	199	199	195
	Quintile 5	281	268	256	248	244

P.7 Placed 18 year old applicants from Northern Ireland by POLAR3 quintile: 13 days after A level results day

Placed 18 year old applicants: change relative to 2015 cycle totals





P.8 Placed 18 year old applicants from Northern Ireland by POLAR3 quintile: 13 days after A level results day


Applicant Status	POLAR3	2012	2013	2014	2015	2016
Placed	Quintile 1	470	490	520	540	520
	Quintile 2	730	790	840	760	880
	Quintile 3	1,230	1,320	1,310	1,320	1,350
	Quintile 4	2,460	2,610	2,570	2,510	2,580
	Quintile 5	3,310	3,490	3,270	3,280	3,220

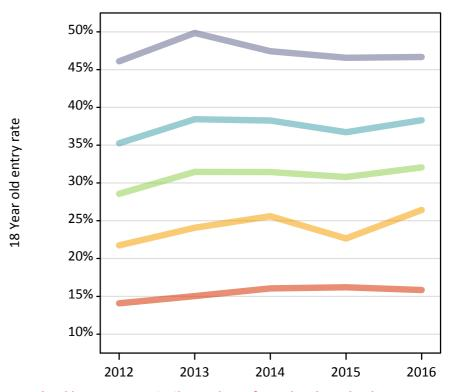
P.9 Placed 18 year old applicants from Northern Ireland by POLAR3 quintile: 13 days after A level results day Placed 18 year old applicants: change relative to 2015 cycle totals

Applicant Status	POLAR3	2012	2013	2014	2015	2016
Placed	Quintile 1	-12%	-9%	-3%	0%	-3%
	Quintile 2	-4%	4%	10%	0%	16%
	Quintile 3	-7%	0%	-1%	0%	2%
	Quintile 4	-2%	4%	2%	0%	2%
	Quintile 5	1%	6%	-0%	0%	-2%

P.10 Placed 18 year old applicants from Northern Ireland by POLAR3 quintile: 13 days after A level results day

Placed 18 year old applicants: entry rate





P.11 Placed 18 year old applicants from Northern Ireland by POLAR3 quintile: 13 days after A level results day Placed 18 year old applicants: entry rate


Applicant Status	POLAR3	2012	2013	2014	2015	2016
Placed	Quintile 1	14.1%	15.0%	16.1%	16.2%	15.8%
	Quintile 2	21.7%	24.1%	25.6%	22.6%	26.4%
	Quintile 3	28.6%	31.5%	31.4%	30.8%	32.1%
	Quintile 4	35.3%	38.4%	38.3%	36.7%	38.3%
	Quintile 5	46.1%	49.8%	47.4%	46.6%	46.7%

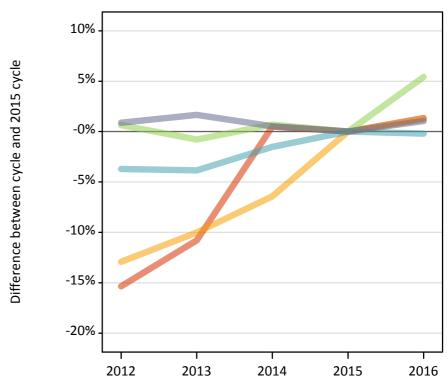
P.12 Placed 18 year old applicants from Northern Ireland by POLAR3 quintile: 13 days after A level results day Placed 18 year old applicants: entry rate (indexed to 100 = Quintile 1)

Applicant Status	POLAR3	2012	2013	2014	2015	2016
Placed	Quintile 1	100	100	100	100	100
	Quintile 2	154	160	159	140	167
	Quintile 3	203	209	196	190	202
	Quintile 4	250	256	238	227	242
	Quintile 5	327	331	295	287	295

P.13 Placed 18 year old applicants from Scotland by POLAR3 quintile: 13 days after A level results day

Placed 18 year old applicants: change relative to 2015 cycle totals





P.14 Placed 18 year old applicants from Scotland by POLAR3 quintile: 13 days after A level results day


Applicant Status	POLAR3	2012	2013	2014	2015	2016
Placed	Quintile 1	500	530	600	590	600
	Quintile 2	1,290	1,330	1,380	1,480	1,500
	Quintile 3	2,190	2,160	2,190	2,180	2,290
	Quintile 4	3,300	3,300	3,380	3,430	3,420
	Quintile 5	6,750	6,800	6,730	6,690	6,760

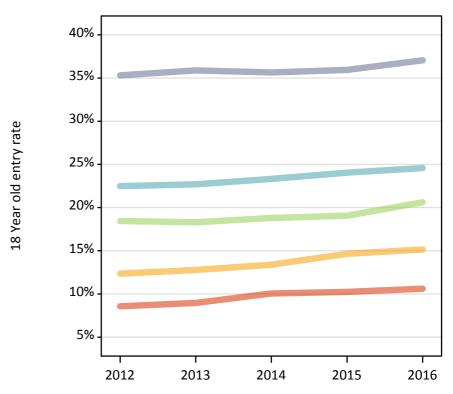
P.15 Placed 18 year old applicants from Scotland by POLAR3 quintile: 13 days after A level results day Placed 18 year old applicants: change relative to 2015 cycle totals

Applicant Status	POLAR3	2012	2013	2014	2015	2016
Placed	Quintile 1	-15%	-11%	1%	0%	1%
	Quintile 2	-13%	-10%	-6%	0%	1%
	Quintile 3	1%	-1%	1%	0%	5%
	Quintile 4	-4%	-4%	-2%	0%	-0%
	Quintile 5	1%	2%	1%	0%	1%

P.16 Placed 18 year old applicants from Scotland by POLAR3 quintile: 13 days after A level results day

Placed 18 year old applicants: entry rate





P.17 Placed 18 year old applicants from Scotland by POLAR3 quintile: 13 days after A level results day Placed 18 year old applicants: entry rate


Applicant Status	POLAR3	2012	2013	2014	2015	2016
Placed	Quintile 1	8.6%	9.0%	10.0%	10.2%	10.6%
	Quintile 2	12.4%	12.8%	13.4%	14.7%	15.2%
	Quintile 3	18.5%	18.3%	18.8%	19.1%	20.6%
	Quintile 4	22.5%	22.7%	23.3%	24.0%	24.6%
	Quintile 5	35.3%	35.9%	35.6%	35.9%	37.1%

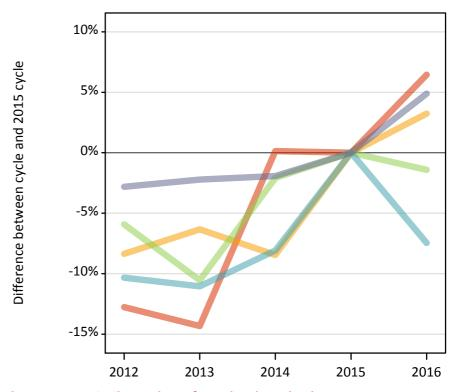
P.18 Placed 18 year old applicants from Scotland by POLAR3 quintile: 13 days after A level results day Placed 18 year old applicants: entry rate (indexed to 100 = Quintile 1)

Applicant Status	POLAR3	2012	2013	2014	2015	2016
Placed	Quintile 1	100	100	100	100	100
	Quintile 2	144	143	133	143	143
	Quintile 3	215	204	187	186	194
	Quintile 4	262	253	232	235	232
	Quintile 5	412	400	355	351	349

P.19 Placed 18 year old applicants from Wales by POLAR3 quintile: 13 days after A level results day

Placed 18 year old applicants: change relative to 2015 cycle totals





P.20 Placed 18 year old applicants from Wales by POLAR3 quintile: 13 days after A level results day

Applicant Status	POLAR3	2012	2013	2014	2015	2016
Placed	Quintile 1	1,280	1,260	1,470	1,470	1,570
	Quintile 2	1,950	2,000	1,950	2,130	2,200
	Quintile 3	1,670	1,590	1,740	1,770	1,750
	Quintile 4	2,150	2,130	2,210	2,400	2,220
	Quintile 5	2,620	2,640	2,650	2,700	2,830

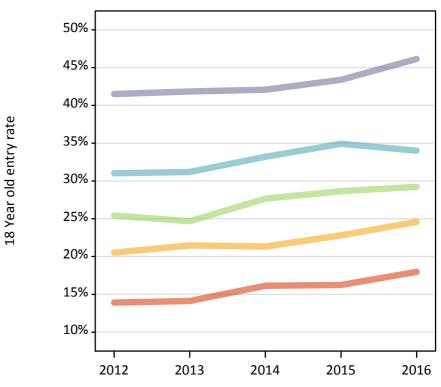
P.21 Placed 18 year old applicants from Wales by POLAR3 quintile: 13 days after A level results day Placed 18 year old applicants: change relative to 2015 cycle totals

Applicant Status	POLAR3	2012	2013	2014	2015	2016
Placed	Quintile 1	-13%	-14%	0%	0%	6%
	Quintile 2	-8%	-6%	-8%	0%	3%
	Quintile 3	-6%	-11%	-2%	0%	-1%
	Quintile 4	-10%	-11%	-8%	0%	-7%
	Quintile 5	-3%	-2%	-2%	0%	5%

P.22 Placed 18 year old applicants from Wales by POLAR3 quintile: 13 days after A level results day

Placed 18 year old applicants: entry rate





P.23 Placed 18 year old applicants from Wales by POLAR3 quintile: 13 days after A level results day Placed 18 year old applicants: entry rate

Applicant Status	POLAR3	2012	2013	2014	2015	2016
Placed	Quintile 1	13.9%	14.1%	16.1%	16.2%	18.0%
	Quintile 2	20.5%	21.5%	21.3%	22.8%	24.6%
	Quintile 3	25.4%	24.7%	27.6%	28.7%	29.2%
	Quintile 4	31.0%	31.2%	33.2%	34.9%	34.0%
	Quintile 5	41.5%	41.8%	42.1%	43.4%	46.1%

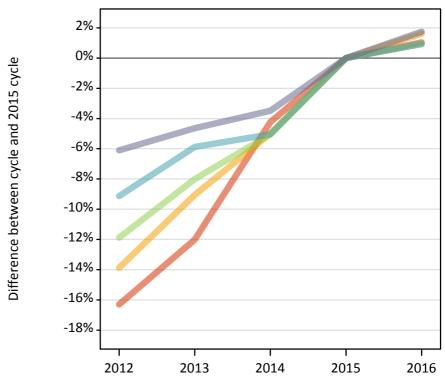
P.24 Placed 18 year old applicants from Wales by POLAR3 quintile: 13 days after A level results day Placed 18 year old applicants: entry rate (indexed to 100 = Quintile 1)

Applicant Status	POLAR3	2012	2013	2014	2015	2016
Placed	Quintile 1	100	100	100	100	100
	Quintile 2	147	152	132	140	137
	Quintile 3	183	175	171	176	163
	Quintile 4	223	221	206	215	189
	Quintile 5	298	296	261	267	257

P.25 Placed 18 year old applicants from the UK by POLAR3 quintile: 13 days after A level results day

Placed 18 year old applicants: change relative to 2015 cycle totals





P.26 Placed 18 year old applicants from the UK by POLAR3 quintile: 13 days after A level results day

Applicant Status	POLAR3	2012	2013	2014	2015	2016
Placed	Quintile 1	20,600	21,660	23,570	24,620	24,870
	Quintile 2	30,510	32,210	33,650	35,420	35,990
	Quintile 3	39,520	41,260	42,580	44,850	45,260
	Quintile 4	49,540	51,320	51,770	54,520	55,030
	Quintile 5	68,930	70,010	70,850	73,410	74,690

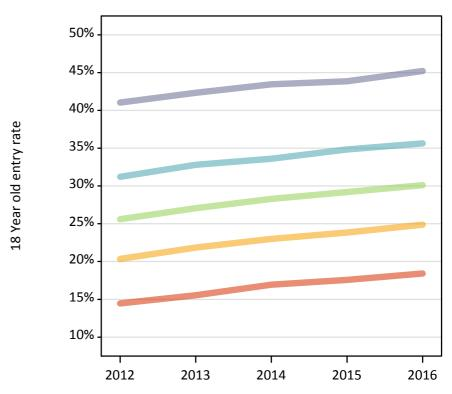
P.27 Placed 18 year old applicants from the UK by POLAR3 quintile: 13 days after A level results day Placed 18 year old applicants: change relative to 2015 cycle totals

Applicant Status	POLAR3	2012	2013	2014	2015	2016
Placed	Quintile 1	-16%	-12%	-4%	0%	1%
	Quintile 2	-14%	-9%	-5%	0%	2%
	Quintile 3	-12%	-8%	-5%	0%	1%
	Quintile 4	-9%	-6%	-5%	0%	1%
	Quintile 5	-6%	-5%	-3%	0%	2%

P.28 Placed 18 year old applicants from the UK by POLAR3 quintile: 13 days after A level results day

Placed 18 year old applicants: entry rate





P.29 Placed 18 year old applicants from the UK by POLAR3 quintile: 13 days after A level results day Placed 18 year old applicants: entry rate

Applicant Status	POLAR3	2012	2013	2014	2015	2016
Placed	Quintile 1	14.5%	15.5%	16.9%	17.6%	18.4%
	Quintile 2	20.3%	21.9%	23.0%	23.8%	24.9%
	Quintile 3	25.6%	27.1%	28.3%	29.2%	30.1%
	Quintile 4	31.2%	32.8%	33.6%	34.8%	35.6%
	Quintile 5	41.0%	42.3%	43.4%	43.9%	45.2%

P.30 Placed 18 year old applicants from the UK by POLAR3 quintile: 13 days after A level results day Placed 18 year old applicants: entry rate (indexed to 100 = Quintile 1)

Applicant Status	POLAR3	2012	2013	2014	2015	2016
Placed	Quintile 1	100	100	100	100	100
	Quintile 2	141	141	136	136	135
	Quintile 3	177	174	167	166	163
	Quintile 4	216	211	198	198	193
	Quintile 5	284	272	256	250	245