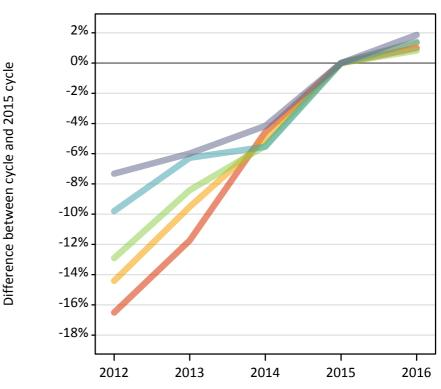
Daily Clearing Analysis: POLAR3

Analysis at 00:05 on Friday 2 September 2016 (15 days after A level results day) P.1 Placed 18 year old applicants from England by POLAR3 quintile: 15 days after A level results day Placed 18 year old applicants: change relative to 2015 cycle totals

Quintile	1
Quintile	2
Quintile	3
Quintile	4
Quintile	5



P.2 Placed 18 year old applicants from England by POLAR3 quintile: 15 days after A level results day

Applicant Status	POLAR3	2012	2013	2014	2015	2016
Placed	Quintile 1	18,450	19,500	21,090	22,100	22,320
	Quintile 2	26,700	28,230	29,620	31,200	31,610
	Quintile 3	34,580	36,370	37,530	39,700	40,030
	Quintile 4	41,780	43,410	43,750	46,310	46,960
	Quintile 5	56,360	57,170	58,280	60,810	61,940

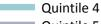
P.3 Placed 18 year old applicants from England by POLAR3 quintile: 15 days after A level results day Placed 18 year old applicants: change relative to 2015 cycle totals

Applicant Status	POLAR3	2012	2013	2014	2015	2016
Placed	Quintile 1	-17%	-12%	-5%	0%	1%
	Quintile 2	-14%	-10%	-5%	0%	1%
	Quintile 3	-13%	-8%	-5%	0%	1%
	Quintile 4	-10%	-6%	-6%	0%	1%
	Quintile 5	-7%	-6%	-4%	0%	2%

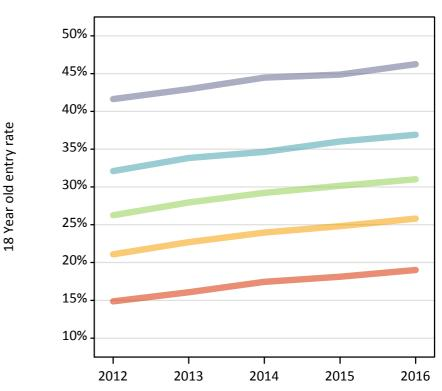
P.4 Placed 18 year old applicants from England by POLAR3 quintile: 15 days after A level results day Placed 18 year old applicants: entry rate







Quintile 5



P.5 Placed 18 year old applicants from England by POLAR3 quintile: 15 days after A level results day Placed 18 year old applicants: entry rate

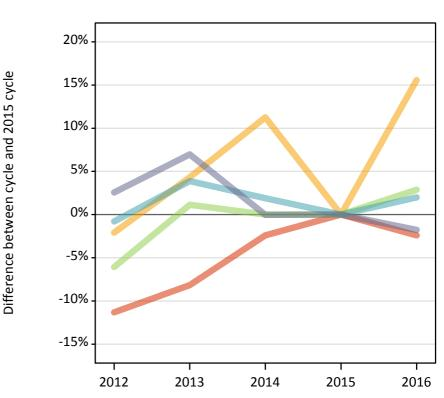
Applicant Status	POLAR3	2012	2013	2014	2015	2016
Placed	Quintile 1	14.9%	16.1%	17.4%	18.1%	19.0%
	Quintile 2	21.1%	22.7%	24.0%	24.8%	25.8%
	Quintile 3	26.3%	28.0%	29.2%	30.2%	31.0%
	Quintile 4	32.1%	33.8%	34.6%	36.0%	36.9%
	Quintile 5	41.6%	43.0%	44.5%	44.9%	46.2%

P.6 Placed 18 year old applicants from England by POLAR3 quintile: 15 days after A level results day

Applicant Status	POLAR3	2012	2013	2014	2015	2016
Placed	Quintile 1	100	100	100	100	100
	Quintile 2	142	141	137	137	136
	Quintile 3	177	174	168	166	163
	Quintile 4	216	210	199	199	194
	Quintile 5	280	267	255	248	243

P.7 Placed 18 year old applicants from Northern Ireland by POLAR3 quintile: 15 days after A level results day Placed 18 year old applicants: change relative to 2015 cycle totals





P.8 Placed 18 year old applicants from Northern Ireland by POLAR3 quintile: 15 days after A level results day

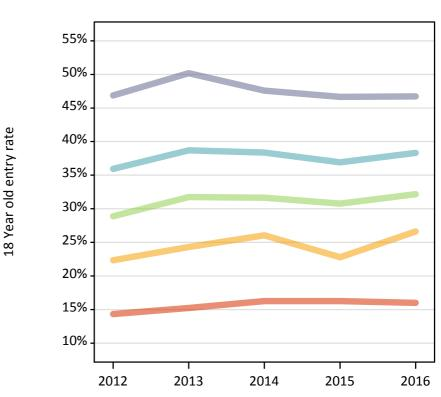
Applicant Status	POLAR3	2012	2013	2014	2015	2016
Placed	Quintile 1	480	500	530	540	530
	Quintile 2	750	800	850	760	880
	Quintile 3	1,240	1,330	1,320	1,320	1,360
	Quintile 4	2,510	2,620	2,570	2,530	2,580
	Quintile 5	3,370	3,510	3,280	3,280	3,230

P.9 Placed 18 year old applicants from Northern Ireland by POLAR3 quintile: 15 days after A level results day Placed 18 year old applicants: change relative to 2015 cycle totals

Applicant Status	POLAR3	2012	2013	2014	2015	2016
Placed	Quintile 1	-11%	-8%	-2%	0%	-2%
	Quintile 2	-2%	4%	11%	0%	16%
	Quintile 3	-6%	1%	0%	0%	3%
	Quintile 4	-1%	4%	2%	0%	2%
	Quintile 5	3%	7%	-0%	0%	-2%

P.10 Placed 18 year old applicants from Northern Ireland by POLAR3 quintile: 15 days after A level results day Placed 18 year old applicants: entry rate





P.11 Placed 18 year old applicants from Northern Ireland by POLAR3 quintile: 15 days after A level results day Placed 18 year old applicants: entry rate

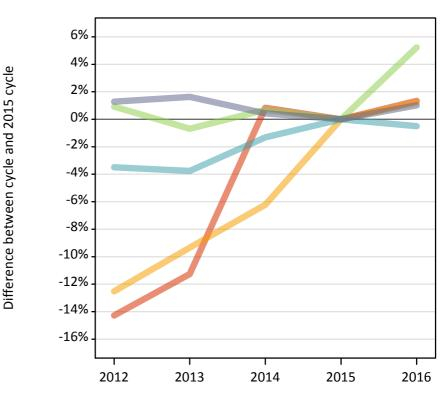
Applicant Status	POLAR3	2012	2013	2014	2015	2016
Placed	Quintile 1	14.3%	15.2%	16.3%	16.3%	16.0%
	Quintile 2	22.3%	24.3%	26.1%	22.8%	26.6%
	Quintile 3	28.9%	31.7%	31.7%	30.8%	32.2%
	Quintile 4	35.9%	38.7%	38.4%	36.9%	38.3%
	Quintile 5	46.9%	50.2%	47.6%	46.7%	46.7%

P.12 Placed 18 year old applicants from Northern Ireland by POLAR3 quintile: 15 days after A level results day Placed 18 year old applicants: entry rate (indexed to 100 = Quintile 1)

Applicant Status	POLAR3	2012	2013	2014	2015	2016
Placed	Quintile 1	100	100	100	100	100
	Quintile 2	156	160	160	140	166
	Quintile 3	202	208	195	189	201
	Quintile 4	251	254	236	227	240
	Quintile 5	327	330	292	287	292

P.13 Placed 18 year old applicants from Scotland by POLAR3 quintile: 15 days after A level results day Placed 18 year old applicants: change relative to 2015 cycle totals





P.14 Placed 18 year old applicants from Scotland by POLAR3 quintile: 15 days after A level results day

Applicant Status	POLAR3	2012	2013	2014	2015	2016
Placed	Quintile 1	510	530	600	600	600
	Quintile 2	1,290	1,340	1,390	1,480	1,500
	Quintile 3	2,200	2,160	2,190	2,180	2,290
	Quintile 4	3,310	3,300	3,390	3,430	3,420
	Quintile 5	6,780	6,810	6,730	6,700	6,770

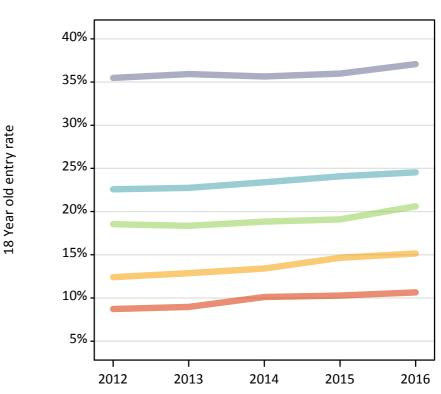
P.15 Placed 18 year old applicants from Scotland by POLAR3 quintile: 15 days after A level results day

Placed 18 year old applicants: change relative to 2015 cycle totals

Applicant Status	POLAR3	2012	2013	2014	2015	2016
Placed	Quintile 1	-14%	-11%	1%	0%	1%
	Quintile 2	-13%	-9%	-6%	0%	1%
	Quintile 3	1%	-1%	1%	0%	5%
	Quintile 4	-3%	-4%	-1%	0%	-0%
	Quintile 5	1%	2%	0%	0%	1%

P.16 Placed 18 year old applicants from Scotland by POLAR3 quintile: 15 days after A level results day Placed 18 year old applicants: entry rate





P.17 Placed 18 year old applicants from Scotland by POLAR3 quintile: 15 days after A level results day Placed 18 year old applicants: entry rate

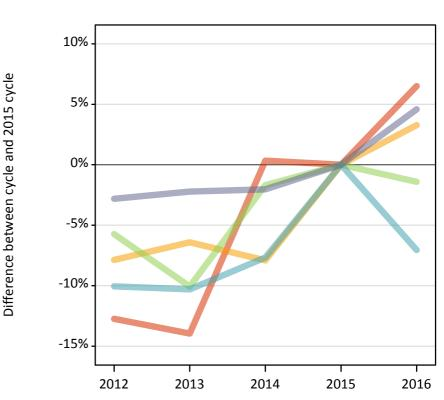
Applicant Status	POLAR3	2012	2013	2014	2015	2016
Placed	Quintile 1	8.7%	9.0%	10.1%	10.3%	10.6%
	Quintile 2	12.4%	12.9%	13.4%	14.6%	15.1%
	Quintile 3	18.5%	18.4%	18.8%	19.1%	20.6%
	Quintile 4	22.6%	22.8%	23.4%	24.1%	24.5%
	Quintile 5	35.5%	35.9%	35.6%	36.0%	37.1%

P.18 Placed 18 year old applicants from Scotland by POLAR3 quintile: 15 days after A level results day

Applicant Status	POLAR3	2012	2013	2014	2015	2016
Placed	Quintile 1	100	100	100	100	100
	Quintile 2	142	144	133	142	142
	Quintile 3	213	205	186	186	194
	Quintile 4	259	254	231	234	230
	Quintile 5	407	401	352	350	348

P.19 Placed 18 year old applicants from Wales by POLAR3 quintile: 15 days after A level results day Placed 18 year old applicants: change relative to 2015 cycle totals





P.20 Placed 18 year old applicants from Wales by POLAR3 quintile: 15 days after A level results day


Applicant Status	POLAR3	2012	2013	2014	2015	2016
Placed	Quintile 1	1,290	1,270	1,480	1,480	1,570
	Quintile 2	1,970	2,000	1,970	2,140	2,210
	Quintile 3	1,680	1,600	1,750	1,780	1,750
	Quintile 4	2,160	2,150	2,210	2,400	2,230
	Quintile 5	2,630	2,640	2,650	2,700	2,830

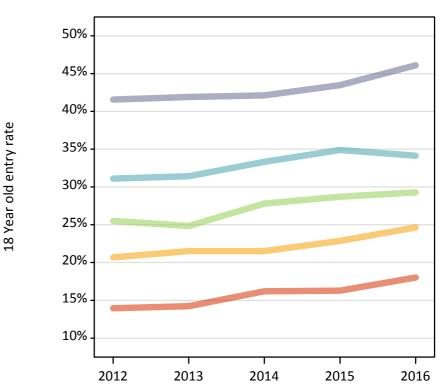
P.21 Placed 18 year old applicants from Wales by POLAR3 quintile: 15 days after A level results day

Placed 18 year old applicants: change relative to 2015 cycle totals

Applicant Status	POLAR3	2012	2013	2014	2015	2016
Placed	Quintile 1	-13%	-14%	0%	0%	7%
	Quintile 2	-8%	-6%	-8%	0%	3%
	Quintile 3	-6%	-10%	-2%	0%	-1%
	Quintile 4	-10%	-10%	-8%	0%	-7%
	Quintile 5	-3%	-2%	-2%	0%	5%

P.22 Placed 18 year old applicants from Wales by POLAR3 quintile: 15 days after A level results day Placed 18 year old applicants: entry rate





P.23 Placed 18 year old applicants from Wales by POLAR3 quintile: 15 days after A level results day Placed 18 year old applicants: entry rate

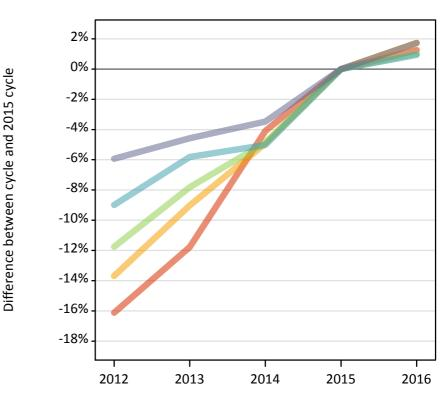
Applicant Status	POLAR3	2012	2013	2014	2015	2016
Placed	Quintile 1	14.0%	14.2%	16.2%	16.3%	18.0%
	Quintile 2	20.7%	21.5%	21.5%	22.9%	24.7%
	Quintile 3	25.5%	24.8%	27.8%	28.7%	29.3%
	Quintile 4	31.1%	31.4%	33.3%	34.9%	34.1%
	Quintile 5	41.6%	41.9%	42.1%	43.5%	46.1%

P.24 Placed 18 year old applicants from Wales by POLAR3 quintile: 15 days after A level results day

Applicant Status	POLAR3	2012	2013	2014	2015	2016
Placed	Quintile 1	100	100	100	100	100
	Quintile 2	148	151	133	140	137
	Quintile 3	183	175	172	176	162
	Quintile 4	223	221	206	214	189
	Quintile 5	298	295	260	267	256

P.25 Placed 18 year old applicants from the UK by POLAR3 quintile: 15 days after A level results day Placed 18 year old applicants: change relative to 2015 cycle totals





P.26 Placed 18 year old applicants from the UK by POLAR3 quintile: 15 days after A level results day

Applicant Status	POLAR3	2012	2013	2014	2015	2016
Placed	Quintile 1	20,730	21,800	23,690	24,710	25,020
	Quintile 2	30,710	32,370	33,820	35,580	36,190
	Quintile 3	39,690	41,460	42,790	44,980	45,430
	Quintile 4	49,750	51,490	51,920	54,670	55,180
	Quintile 5	69,140	70,130	70,940	73,490	74,760

P.27 Placed 18 year old applicants from the UK by POLAR3 quintile: 15 days after A level results day

Placed 18 year old applicants: change relative to 2015 cycle totals

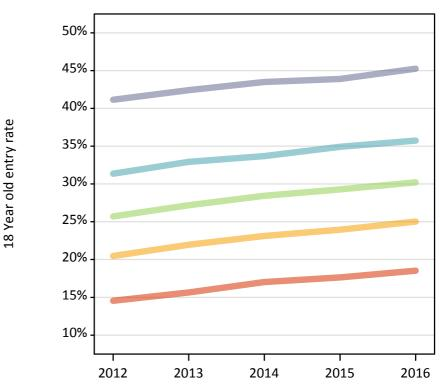
Applicant Status	POLAR3	2012	2013	2014	2015	2016
Placed	Quintile 1	-16%	-12%	-4%	0%	1%
	Quintile 2	-14%	-9%	-5%	0%	2%
	Quintile 3	-12%	-8%	-5%	0%	1%
	Quintile 4	-9%	-6%	-5%	0%	1%
	Quintile 5	-6%	-5%	-3%	0%	2%

P.28 Placed 18 year old applicants from the UK by POLAR3 quintile: 15 days after A level results day Placed 18 year old applicants: entry rate





Quintile 5



P.29 Placed 18 year old applicants from the UK by POLAR3 quintile: 15 days after A level results day Placed 18 year old applicants: entry rate

Applicant Status	POLAR3	2012	2013	2014	2015	2016
Placed	Quintile 1	14.5%	15.6%	17.0%	17.6%	18.5%
	Quintile 2	20.5%	22.0%	23.1%	24.0%	25.0%
	Quintile 3	25.7%	27.2%	28.4%	29.3%	30.2%
	Quintile 4	31.4%	32.9%	33.7%	34.9%	35.7%
	Quintile 5	41.2%	42.4%	43.5%	43.9%	45.2%

P.30 Placed 18 year old applicants from the UK by POLAR3 quintile: 15 days after A level results day

Applicant Status	POLAR3	2012	2013	2014	2015	2016
Placed	Quintile 1	100	100	100	100	100
	Quintile 2	141	140	136	136	135
	Quintile 3	177	174	167	166	163
	Quintile 4	216	210	198	198	193
	Quintile 5	283	271	255	249	244