

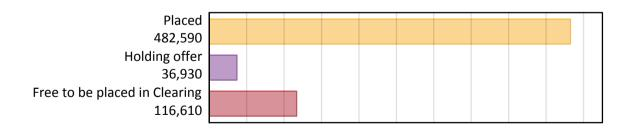


Analysis at 00:05 on Thursday 30 August 2018 (14 days after A level results day)

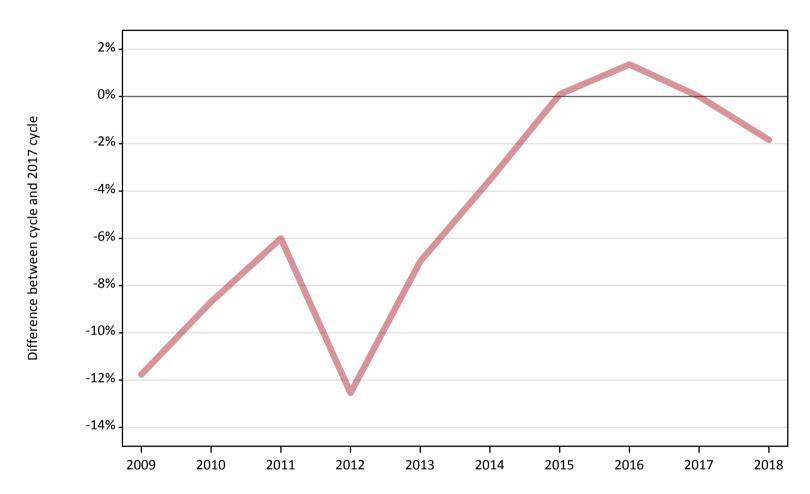
A.1 Applicants by type and status from all domiciles, 2018 cycle

Status	2018
Placed (Clearing)	41,180
Placed (Adjustment)	900
Placed (Firm)	381,900
Placed (Insurance)	33,860
Placed (Other)	14,070
Holding offer	36,930
Free to be placed in Clearing	116,610
Placed (Direct to Clearing)	10,680
Other (Direct to Clearing)	7,630
Placed	482,590
	Placed (Clearing) Placed (Adjustment) Placed (Firm) Placed (Insurance) Placed (Other) Holding offer Free to be placed in Clearing Placed (Direct to Clearing) Other (Direct to Clearing)

A.2 Summary of applicants who are placed, holding offers or free to be placed in Clearing (all domiciles)



Placed



A.4 All placed applicants from all domiciles: 14 days after A level results day

All placed applicants: applicants at 14 days after A level results day

Applicant type Status	2009	2010	2011	2012	2013	2014	2015	2016	2017	2018
All applicants Placed	433,780	448,880	462,080	429,940	457,330	474,260	492,080	498,270	491,600	482,590

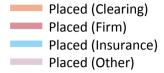
A.5 All placed applicants from all domiciles: 14 days after A level results day

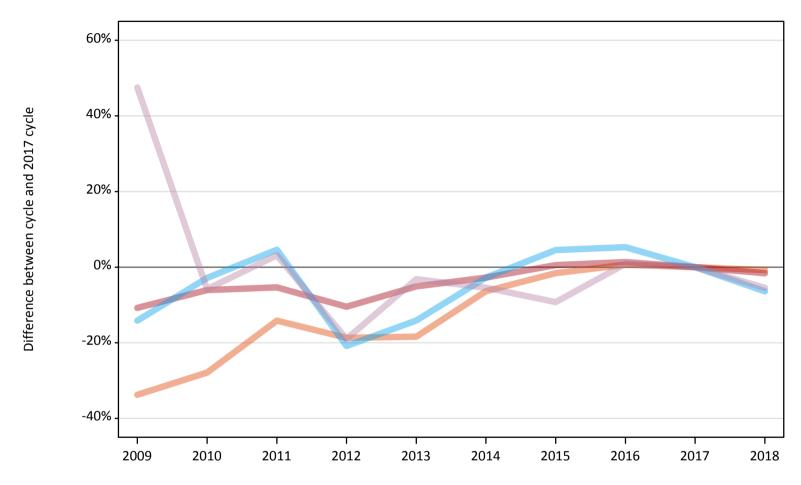
All placed applicants: difference between cycle and 2017 cycle

Applicant type Status	2009	2010	2011	2012	2013	2014	2015	2016	2017	2018
All applicants Placed	-12%	-9%	-6%	-13%	-7%	-4%	0%	1%	0%	-2%

A.6 Placed main scheme applicants from all domiciles: 14 days after A level results day

All Main scheme placed routes (excluding Adjustment): difference between cycle and 2017 cycle





A.7 Placed main scheme applicants from all domiciles: 14 days after A level results day

All Main scheme placed routes (excluding Adjustment): applicants at 14 days after A level results day

Applicant type	Status	2009	2010	2011	2012	2013	2014	2015	2016	2017	2018
Main scheme	Placed (Clearing)	27,470	29,930	35,630	33,740	33,870	38,850	40,850	41,760	41,490	41,180
	Placed (Firm)	346,380	364,670	367,490	347,470	368,370	377,470	390,240	393,370	388,200	381,900
	Placed (Insurance)	31,060	35,150	37,840	28,630	31,080	35,180	37,810	38,080	36,180	33,860
	Placed (Other)	21,950	14,020	15,340	12,060	14,410	14,070	13,500	15,010	14,880	14,070

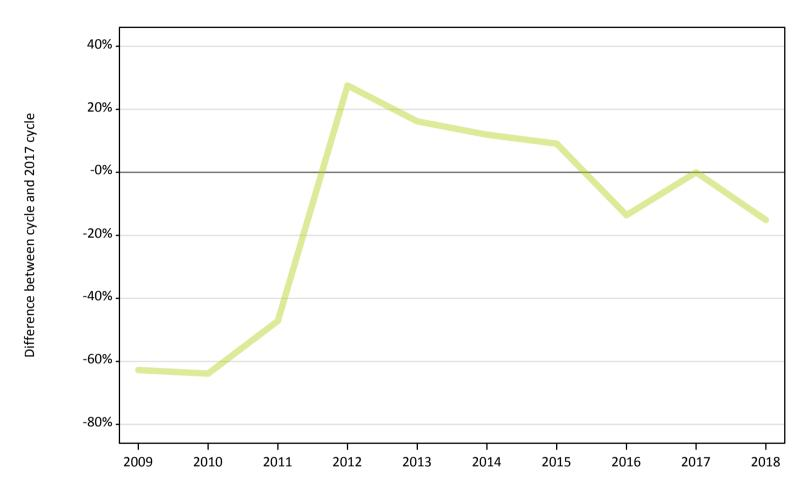
A.8 Placed main scheme applicants from all domiciles: 14 days after A level results day

All Main scheme placed routes (excluding Adjustment): difference between cycle and 2017 cycle

Applicant type	Status	2009	2010	2011	2012	2013	2014	2015	2016	2017	2018
Main scheme	Placed (Clearing)	-34%	-28%	-14%	-19%	-18%	-6%	-2%	1%	0%	-1%
	Placed (Firm)	-11%	-6%	-5%	-10%	-5%	-3%	1%	1%	0%	-2%
	Placed (Insurance)	-14%	-3%	5%	-21%	-14%	-3%	5%	5%	0%	-6%
	Placed (Other)	48%	-6%	3%	-19%	-3%	-5%	-9%	1%	0%	-5%

Placed through adjustment: difference between cycle and 2017 cycle

Placed (Adjustment)



A.10 Main scheme applicants placed through adjustment: 14 days after A level results day

Placed through adjustment: applicants at 14 days after A level results day

Applicant type Status	2009	2010	2011	2012	2013	2014	2015	2016	2017	2018
Main scheme Placed (Adjustment)	400	380	560	1,360	1,240	1,190	1,160	920	1,060	900

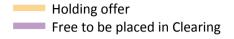
A.11 Main scheme applicants placed through adjustment: 14 days after A level results day

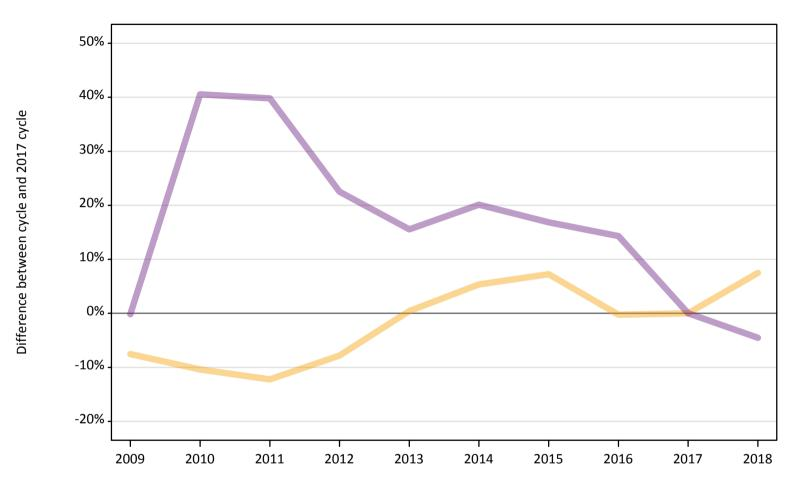
Placed through adjustment: difference between cycle and 2017 cycle

Applicant type Status	2009	2010	2011	2012	2013	2014	2015	2016	2017	2018
Main scheme Placed (Adjustment)	-63%	-64%	-47%	28%	16%	12%	9%	-14%	0%	-15%

A.12 Main scheme applicants not currently placed from all domiciles: 14 days after A level results day

Applicants in unplaced states: difference between cycle and 2017 cycle





A.13 Main scheme applicants not currently placed from all domiciles: 14 days after A level results day

Applicants in unplaced states: applicants at 14 days after A level results day

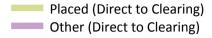
Applicant type	Status	2009	2010	2011	2012	2013	2014	2015	2016	2017	2018
Main scheme	Holding offer	31,770	30,800	30,160	31,680	34,510	36,200	36,860	34,280	34,360	36,930
	Free to be placed in Clearing	121,920	171,640	170,710	149,640	141,100	146,700	142,700	139,600	122,120	116,610

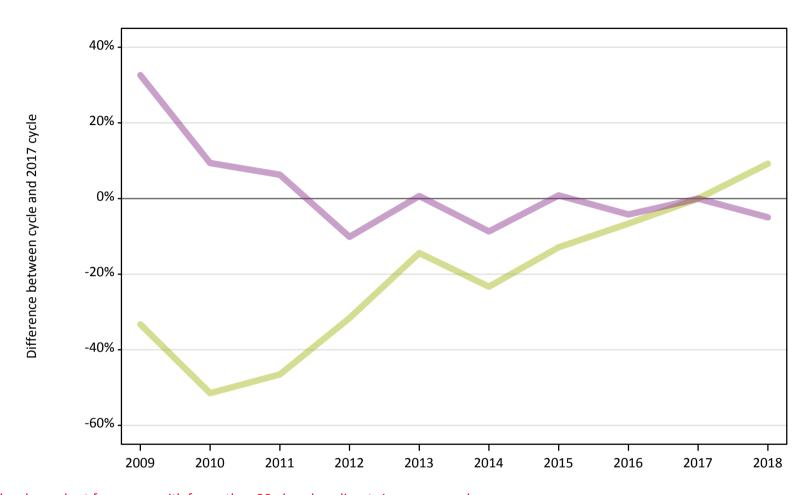
A.14 Main scheme applicants not currently placed from all domiciles: 14 days after A level results day

Applicants in unplaced states: difference between cycle and 2017 cycle

Applicant type	Status	2009	2010	2011	2012	2013	2014	2015	2016	2017	2018
Main scheme	Holding offer	-8%	-10%	-12%	-8%	0%	5%	7%	-0%	0%	7%
	Free to be placed in Clearing	-0%	41%	40%	23%	16%	20%	17%	14%	0%	-5%

Direct to Clearing: difference between cycle and 2017 cycle





A.16 Direct to Clearing applicants from all domiciles: 14 days after A level results day

Direct to Clearing 14 days after A level results day

Applicant type	Status	2009	2010	2011	2012	2013	2014	2015	2016	2017	2018
Direct to Clearing Pl	Placed (Direct to Clearing)	6,530	4,740	5,230	6,690	8,370	7,500	8,520	9,130	9,780	10,680
0	Other (Direct to Clearing)	10,650	8,780	8,530	7,210	8,080	7,330	8,090	7,690	8,030	7,630

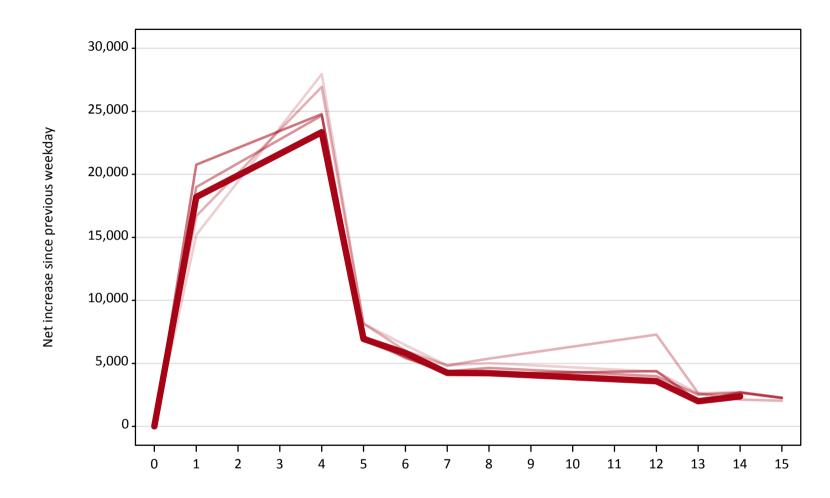
A.17 Direct to Clearing applicants from all domiciles: 14 days after A level results day

Direct to Clearing: difference between cycle and 2017 cycle

Applicant type Stat	tus	2009	2010	2011	2012	2013	2014	2015	2016	2017	2018
Direct to Clearing Place	ed (Direct to Clearing)	-33%	-51%	-47%	-32%	-14%	-23%	-13%	-7%	0%	9%
Other	r (Direct to Clearing)	33%	9%	6%	-10%	1%	-9%	1%	-4%	0%	-5%

A.18 All Placed: Daily net change (from all domiciles)





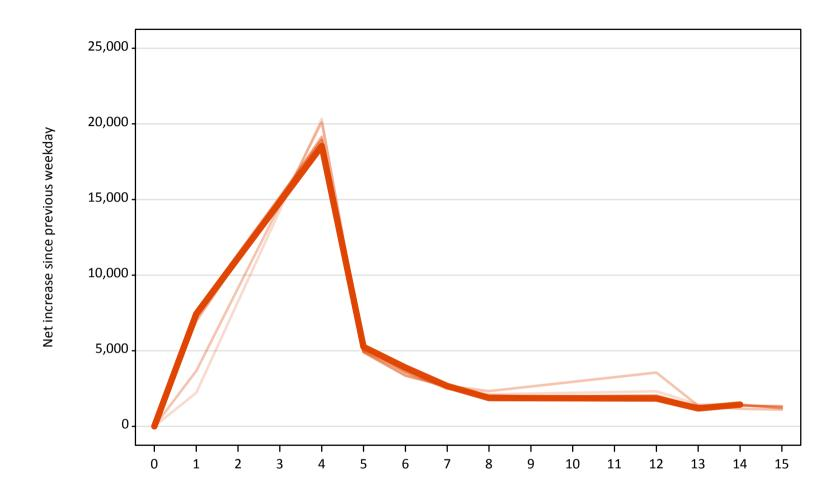
A.19 All Placed: Daily net change (from all domiciles)

Net increase since previous weekday (2018 cycle up to 14 days after A level results day)

Applicant status, days	since A level results day	2014	2015	2016	2017	2018
All Placed	0	0	0	0	0	0
	1	15,180	16,680	18,990	20,770	18,200
	4	27,960	26,940	24,670	24,790	23,340
	5	8,140	8,160	7,170	6,810	6,940
	6	6,450	6,000	5,410	5,510	5,820
	7	4,830	4,830	4,350	4,140	4,240
	8	5,020	5,370	4,640	4,190	4,220
	12	4,340	7,280	3,980	4,380	3,590
	13	2,620	2,630	2,510	2,010	2,000
	14	2,730	2,120	2,660	2,700	2,370
	15	2,280	2,030	2,250	2,260	

A.20 Placed through Clearing only: Daily net change (from all domiciles)





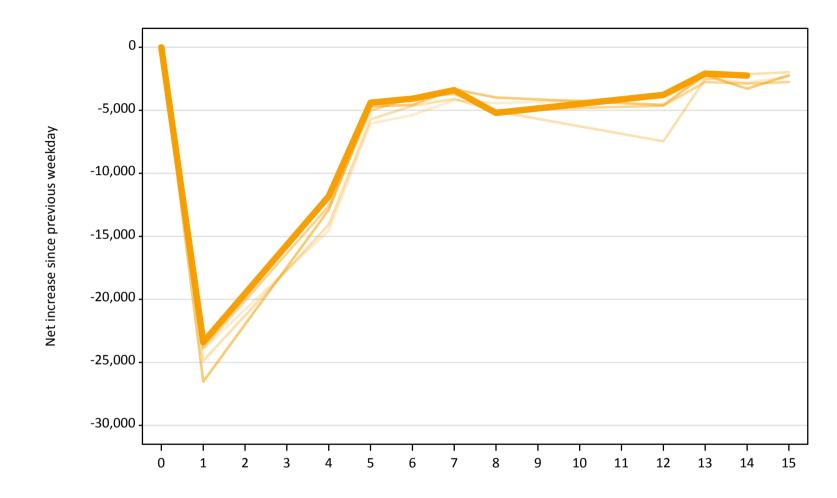
A.21 Placed through Clearing only: Daily net change (from all domiciles)

Net increase since previous weekday (2018 cycle up to 14 days after A level results day)

Applicant status, days since A level results day		2014	2015	2016	2017	2018
Placed through Clearing only	0	0	0	0	0	0
	1	2,220	3,660	6,970	7,640	7,440
	4	20,340	20,110	19,140	18,940	18,550
	5	4,950	5,290	4,960	4,910	5,250
	6	3,810	3,560	3,590	3,360	3,890
	7	2,650	2,680	2,480	2,640	2,660
	8	2,120	2,330	2,050	1,950	1,880
	12	2,310	3,550	1,740	2,030	1,840
	13	1,450	1,370	1,350	1,270	1,190
	14	1,450	1,160	1,420	1,370	1,440
	15	1,190	1,100	1,210	1,320	

A.22 Holding Offer: Daily net change (from all domiciles)





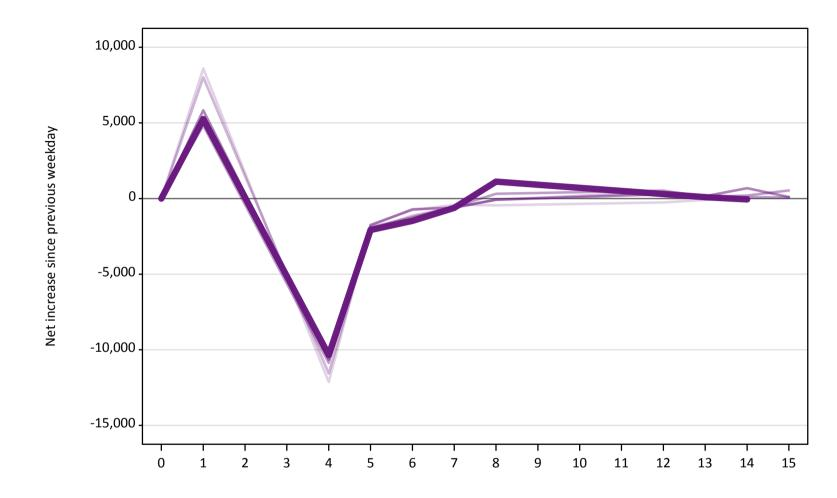
A.23 Holding Offer: Daily net change (from all domiciles)

Net increase since previous weekday (2018 cycle up to 14 days after A level results day)

Applicant status, days since A level results day		2014	2015	2016	2017	2018
Holding Offer	0	0	0	0	0	0
	1	-23,940	-24,880	-23,840	-26,530	-23,410
	4	-14,530	-14,080	-12,600	-12,900	-11,810
	5	-6,060	-5,720	-5,030	-4,680	-4,390
	6	-5,380	-4,650	-3,970	-4,580	-4,080
	7	-4,210	-4,090	-3,700	-3,330	-3,400
	8	-4,430	-5,080	-4,990	-3,990	-5,210
	12	-3,980	-7,460	-4,640	-4,580	-3,770
	13	-2,450	-2,520	-2,760	-2,180	-2,080
	14	-2,790	-2,130	-2,880	-3,280	-2,250
	15	-2,330	-1,980	-2,760	-2,230	

A.24 Free to be placed in Clearing: Daily net change (from all domiciles)





A.25 Free to be placed in Clearing: Daily net change (from all domiciles)

Net increase since previous weekday (2018 cycle up to 14 days after A level results day)

Applicant status, days since A level results day		2014	2015	2016	2017	2018
Free to be placed in Clearing	0	0	0	0	0	0
	1	8,600	8,010	4,820	5,830	5,260
	4	-12,130	-11,570	-10,870	-10,650	-10,350
	5	-1,720	-2,040	-1,900	-1,780	-2,080
	6	-770	-1,130	-1,250	-710	-1,480
	7	-420	-570	-540	-610	-620
	8	-450	-80	310	-80	1,120
	12	-260	430	530	280	290
	13	-90	-40	120	150	90
	14	100	80	200	680	-60
	15	90	60	530	100	