

Analysis at 00:05 on Friday 24 August 2018 (8 days after A level results day)

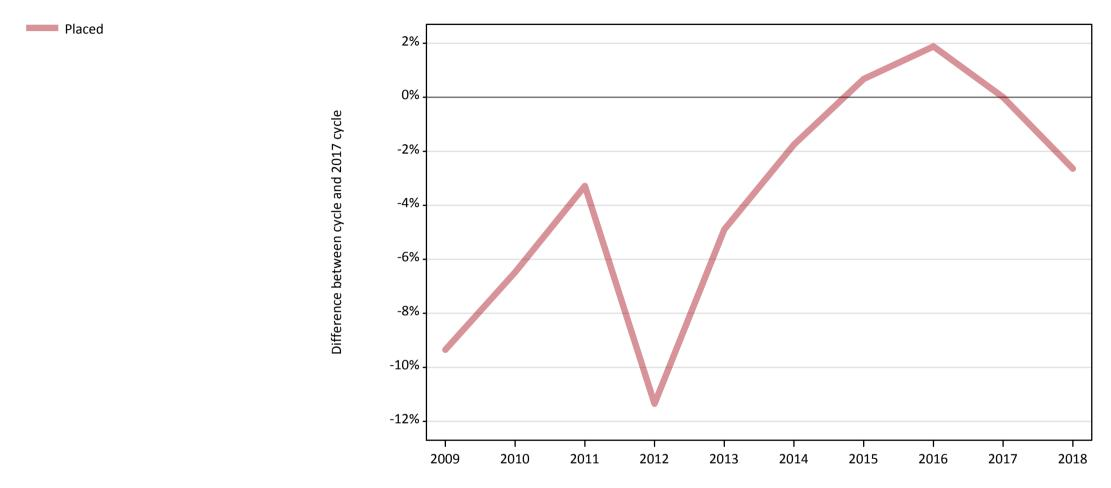
A.1 Applicants by type and status from England, 2018 cycle

Applicant type	Status	2018
Main scheme	Placed (Clearing)	31,400
	Placed (Adjustment)	780
	Placed (Firm)	270,280
	Placed (Insurance)	24,600
	Placed (Other)	9,260
	Holding offer	22,630
	Free to be placed in Clearing	56,920
Direct to Clearing	Placed (Direct to Clearing)	7,490
	Other (Direct to Clearing)	5,830
All applicants	Placed	343,800

A.2 Summary of applicants who are placed, holding offers or free to be placed in Clearing (England)



A.3 All placed applicants from England: 8 days after A level results day All placed applicants: difference between cycle and 2017 cycle



A.4 All placed applicants from England: 8 days after A level results day

All placed applicants: applicants at 8 days after A level results day

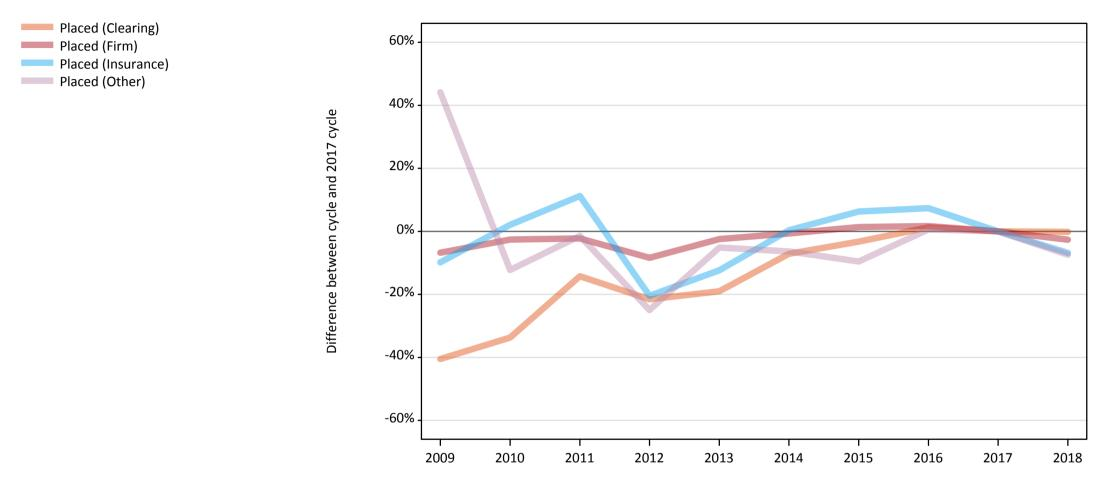
Applicant type Status	2009	2010	2011	2012	2013	2014	2015	2016	2017	2018
All applicants Placed	320,130	330,250	341,540	313,060	335,850	346,940	355,540	359,780	353,140	343,800

A.5 All placed applicants from England: 8 days after A level results day

All placed applicants: difference between cycle and 2017 cycle

Applicant type	Status	2009	2010	2011	2012	2013	2014	2015	2016	2017	2018
All applicants	Placed	-9%	-6%	-3%	-11%	-5%	-2%	1%	2%	0%	-3%

A.6 Placed main scheme applicants from England: 8 days after A level results day All Main scheme placed routes (excluding Adjustment): difference between cycle and 2017 cycle



A.7 Placed main scheme applicants from England: 8 days after A level results day

All Main scheme placed routes (excluding Adjustment): applicants at 8 days after A level results day

Applicant type	Status	2009	2010	2011	2012	2013	2014	2015	2016	2017	2018
Main scheme	Placed (Clearing)	18,700	20,840	26,970	24,670	25,460	29,210	30,420	31,850	31,450	31,400
	Placed (Firm)	258,850	270,360	271,340	254,260	270,800	275,750	281,410	282,250	277,640	270,280
	Placed (Insurance)	23,810	26,950	29,370	21,010	23,140	26,500	28,070	28,340	26,400	24,600
	Placed (Other)	14,430	8,780	9,870	7,510	9,490	9,370	9,050	10,070	10,010	9,260

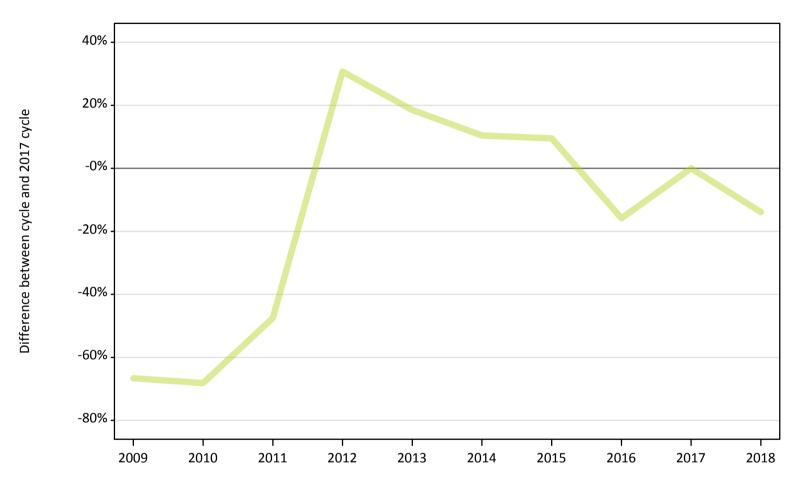
A.8 Placed main scheme applicants from England: 8 days after A level results day

All Main scheme placed routes (excluding Adjustment): difference between cycle and 2017 cycle

Applicant type	Status	2009	2010	2011	2012	2013	2014	2015	2016	2017	2018
Main scheme	Placed (Clearing)	-41%	-34%	-14%	-22%	-19%	-7%	-3%	1%	0%	-0%
	Placed (Firm)	-7%	-3%	-2%	-8%	-2%	-1%	1%	2%	0%	-3%
	Placed (Insurance)	-10%	2%	11%	-20%	-12%	0%	6%	7%	0%	-7%
	Placed (Other)	44%	-12%	-1%	-25%	-5%	-6%	-10%	1%	0%	-7%

A.9 Main scheme applicants placed through adjustment: 8 days after A level results day Placed through adjustment: difference between cycle and 2017 cycle

Placed (Adjustment)



A.10 Main scheme applicants placed through adjustment: 8 days after A level results day

Placed through adjustment: applicants at 8 days after A level results day

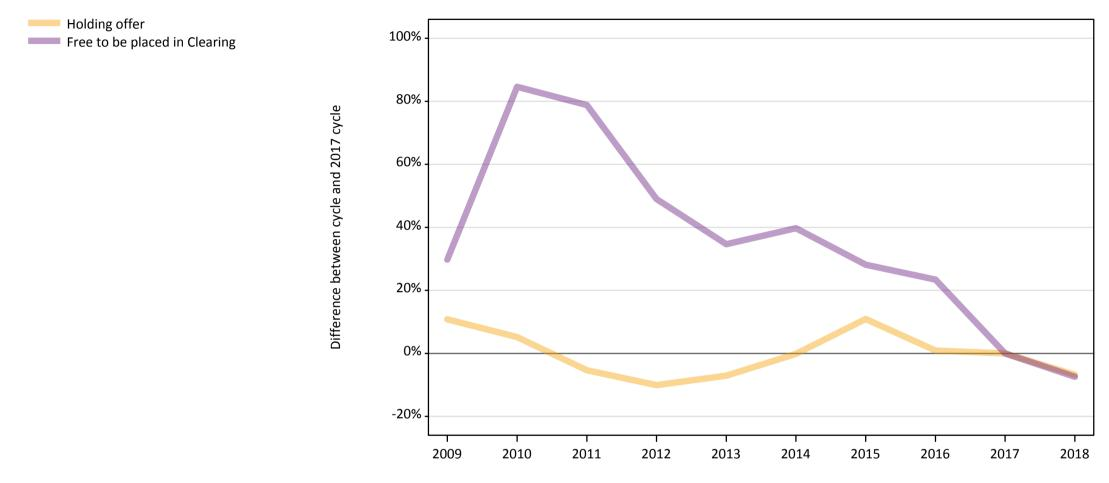
Applicant type	Status	2009	2010	2011	2012	2013	2014	2015	2016	2017	2018
Main scheme	Placed (Adjustment)	300	290	470	1,180	1,070	1,000	990	760	900	780

A.11 Main scheme applicants placed through adjustment: 8 days after A level results day

Placed through adjustment: difference between cycle and 2017 cycle

Applicant type	Status	2009	2010	2011	2012	2013	2014	2015	2016	2017	2018
Main scheme	Placed (Adjustment)	-67%	-68%	-47%	31%	19%	10%	10%	-16%	0%	-14%

A.12 Main scheme applicants not currently placed from England: 8 days after A level results day Applicants in unplaced states: difference between cycle and 2017 cycle



A.13 Main scheme applicants not currently placed from England: 8 days after A level results day

Applicants in unplaced states: applicants at 8 days after A level results day

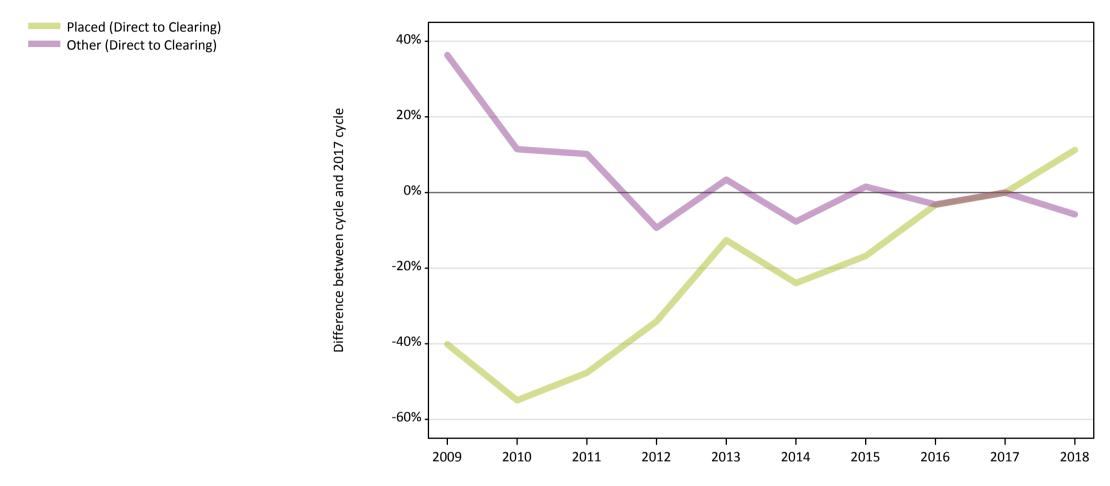
Ар	plicant type	Status	2009	2010	2011	2012	2013	2014	2015	2016	2017	2018
Ma	ain scheme	Holding offer	26,890	25,530	22,970	21,830	22,550	24,230	26,910	24,480	24,270	22,630
		Free to be placed in Clearing	79,810	113,560	109,970	91,630	82,800	85,940	78,820	75,910	61,510	56,920

A.14 Main scheme applicants not currently placed from England: 8 days after A level results day

Applicants in unplaced states: difference between cycle and 2017 cycle

Applicant type	Status	2009	2010	2011	2012	2013	2014	2015	2016	2017	2018
Main scheme	Holding offer	11%	5%	-5%	-10%	-7%	-0%	11%	1%	0%	-7%
	Free to be placed in Clearing	30%	85%	79%	49%	35%	40%	28%	23%	0%	-7%

A.15 Direct to Clearing applicants from England: 8 days after A level results day Direct to Clearing: difference between cycle and 2017 cycle



A.16 Direct to Clearing applicants from England: 8 days after A level results day

Direct to Clearing 8 days after A level results day

Applicant type	Status	2009	2010	2011	2012	2013	2014	2015	2016	2017	2018
Direct to Clearing	Placed (Direct to Clearing)	4,030	3,030	3,520	4,440	5,890	5,120	5,600	6,510	6,730	7,490
	Other (Direct to Clearing)	8,430	6,890	6,810	5,610	6,390	5,710	6,280	5,990	6,180	5,830

A.17 Direct to Clearing applicants from England: 8 days after A level results day

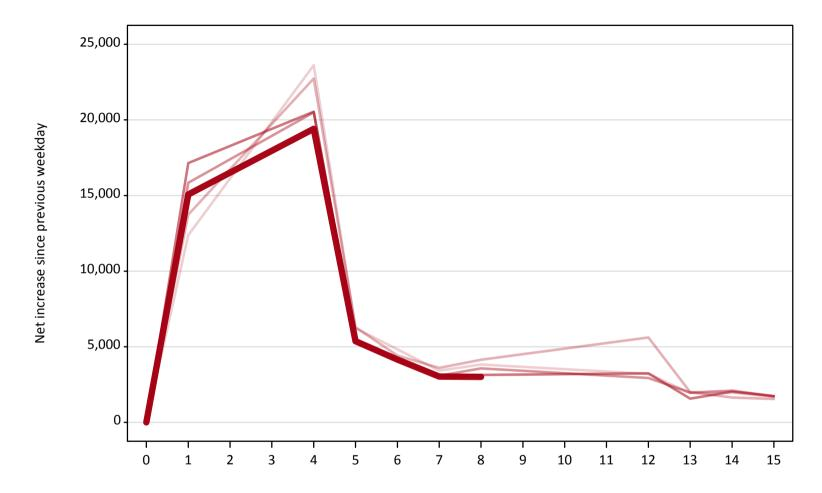
Direct to Clearing: difference between cycle and 2017 cycle

Applicant type Status	2009	2010	2011	2012	2013	2014	2015	2016	2017	2018
Direct to Clearing Placed (Direct to C	Clearing) -40%	-55%	-48%	-34%	-13%	-24%	-17%	-3%	0%	11%
Other (Direct to C	learing) 36%	11%	10%	-9%	3%	-8%	2%	-3%	0%	-6%

A.18 All Placed: Daily net change (from England)

Net increase since previous weekday (2018 cycle up to 8 days after A level results day)

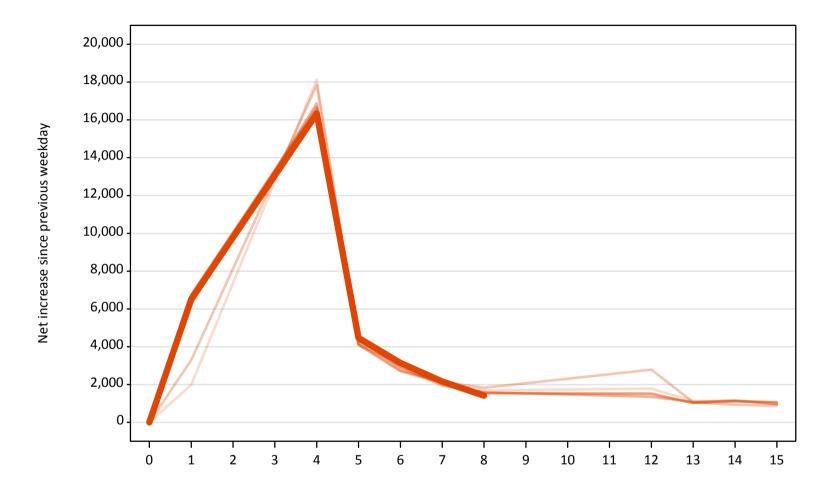




A.19 All Placed: Daily net change (from England) Net increase since previous weekday (2018 cycle up to 8 days after A level results day)

Applicant status, days sir	nce A level results day	2014	2015	2016	2017	2018
All Placed	0	0	0	0	0	0
	1	12,380	13,730	15,840	17,150	15,070
	4	23,620	22,730	20,500	20,540	19,410
	5	6,220	6,300	5,500	5,300	5,370
	6	4,830	4,410	4,120	4,140	4,150
	7	3,420	3,600	3,080	3,030	3,030
	8	3,830	4,140	3,570	3,130	3,010
	12	3,200	5,610	2,940	3,240	
	13	1,940	2,000	1,970	1,560	
	14	1,960	1,640	2,100	2,030	
	15	1,680	1,540	1,730	1,740	

A.20 Placed through Clearing only: Daily net change (from England) Net increase since previous weekday (2018 cycle up to 8 days after A level results day)



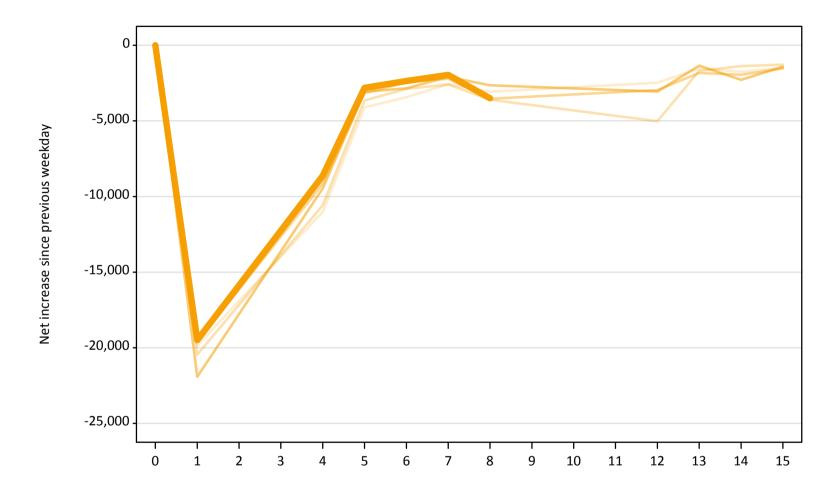
A.21 Placed through Clearing only: Daily net change (from England) Net increase since previous weekday (2018 cycle up to 8 days after A level results day)

Applicant status, days since A level results day		2014	2015	2016	2017	2018
Placed through Clearing only	0	0	0	0	0	0
	1	1,990	3,300	6,260	6,740	6,510
	4	18,140	17,850	16,870	16,660	16,340
	5	4,080	4,470	4,190	4,120	4,470
	6	3,140	2,830	2,940	2,720	3,150
	7	2,060	2,140	1,950	2,100	2,160
	8	1,690	1,830	1,590	1,540	1,410
	12	1,780	2,790	1,360	1,510	
	13	1,130	1,060	1,080	1,020	
	14	1,130	930	1,160	1,120	
	15	960	880	970	1,060	

A.22 Holding Offer: Daily net change (from England)

Net increase since previous weekday (2018 cycle up to 8 days after A level results day)

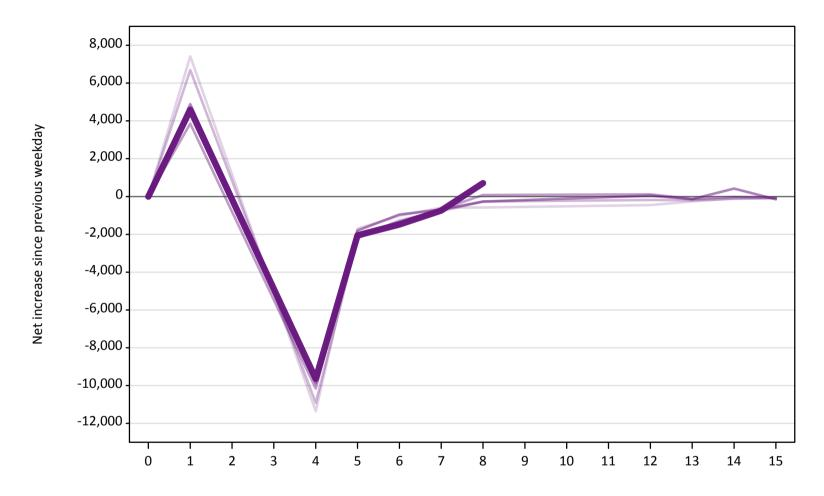




A.23 Holding Offer: Daily net change (from England) Net increase since previous weekday (2018 cycle up to 8 days after A level results day)

Applicant status, days since A level results day		2014	2015	2016	2017	2018
Holding Offer	0	0	0	0	0	0
	1	-19,850	-20,460	-19,620	-21,920	-19,500
	4	-11,010	-10,580	-9,160	-9,470	-8,630
	5	-4,110	-3,660	-3,160	-3,060	-2,820
	6	-3,430	-2,870	-2,450	-2,840	-2,360
	7	-2,570	-2,590	-2,210	-2,080	-1,960
	8	-3,070	-3,590	-3,540	-2,650	-3,510
	12	-2,470	-5,010	-2,970	-3,060	
	13	-1,530	-1,690	-1,830	-1,340	
	14	-1,760	-1,370	-1,950	-2,290	
	15	-1,470	-1,280	-1,530	-1,420	

A.24 Free to be placed in Clearing: Daily net change (from England) Net increase since previous weekday (2018 cycle up to 8 days after A level results day)



A.25 Free to be placed in Clearing: Daily net change (from England) Net increase since previous weekday (2018 cycle up to 8 days after A level results day)

Applicant status, days since A level results day		2014	2015	2016	2017	2018
Free to be placed in Clearing	0	0	0	0	0	0
	1	7,420	6,690	3,860	4,890	4,590
	4	-11,360	-10,920	-10,160	-9,880	-9,640
	5	-1,700	-2,220	-2,000	-1,800	-2,050
	6	-1,020	-1,260	-1,340	-950	-1,480
	7	-590	-770	-680	-690	-740
	8	-580	-270	80	-270	710
	12	-450	-190	110	50	
	13	-260	-200	-130	-140	
	14	-100	-120	-20	420	
	15	-100	-70	-70	-150	