

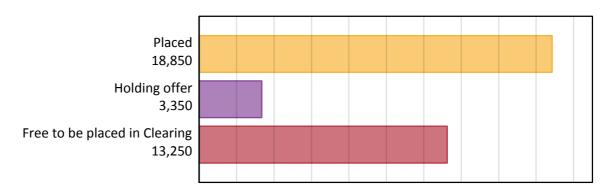
Daily Clearing Analysis: Overview

B7 Nursing analysis at 00:05 on Tuesday 29 August 2017 (12 days after A level results day)

AB.1 Placed applicants to nursing from England, 2017 cycle

Applicant type	Status	2017
Main scheme	Placed (Clearing)	960
	Placed (Adjustment)	10
	Placed (Firm)	16,430
	Placed (Insurance)	400
	Placed (Other)	800
	Holding offer	3,350
	Free to be placed in Clearing	13,250
Direct to Clearing	Placed (Direct to Clearing)	250
	Other (Direct to Clearing)	320
All applicants	Placed	18,850

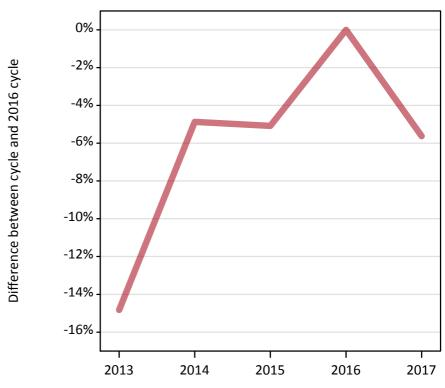
AB.2 Summary of nursing applicants who are placed, holding offers or free to be placed in Clearing (England)



AB.3 Placed applicants to nursing from England: 12 days after A level results day

Placed applicants to nursing: difference between cycle and 2016 cycle

Placed



AB.4 Placed applicants to nursing from England: 12 days after A level results day Placed applicants to nursing: applicants at 12 days after A level results day

Applicant type	Status	2013	2014	2015	2016	2017
All applicants	Placed	17,020	19,000	18,960	19,980	18,850

AB.5 Placed applicants to nursing from England: 12 days after A level results day

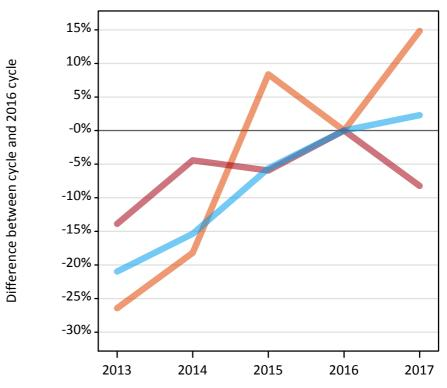
Placed applicants to nursing: difference between cycle and 2016 cycle

Applicant type S	Status	2013	2014	2015	2016	2017
All applicants F	Placed	-15%	-5%	-5%	0%	-6%

AB.6 Placed main scheme applicants to nursing from England: 12 days after A level results day

Selected placed routes: difference between cycle and 2016 cycle

Placed (Clearing)
Placed (Firm)
Placed (Insurance)



AB.7 Placed main scheme applicants to nursing from England: 12 days after A level results day All Main scheme placed routes (excluding Adjustment): applicants at 12 days after A level results day

Applicant type	Status	2013	2014	2015	2016	2017
Main scheme	Placed (Clearing)	620	680	910	840	960
	Placed (Firm)	15,420	17,110	16,840	17,910	16,430
	Placed (Insurance)	310	330	370	390	400
	Placed (Other)	540	790	720	710	800

AB.8 Placed main scheme applicants to nursing from England: 12 days after A level results day Selected placed routes: difference between cycle and 2016 cycle

Applicant type	Status	2013	2014	2015	2016	2017
Main scheme	Placed (Clearing)	-26%	-18%	8%	0%	15%
	Placed (Firm)	-14%	-4%	-6%	0%	-8%
	Placed (Insurance)	-21%	-15%	-6%	0%	2%

[This chart is n	ot part of this report]					
	ne applicants placed to nursing thro sustment: applicants at 12 days after			A level result	s day	
Applicant type	Status	2013	2014	2015	2016	2017
Main scheme	Placed (Adjustment)	10	10	10	0	10
	ne applicants placed to nursing thro fustment: difference between cycle a		2 days after <i>i</i>	A level result	s day	
[This table is n	ot part of this report]					

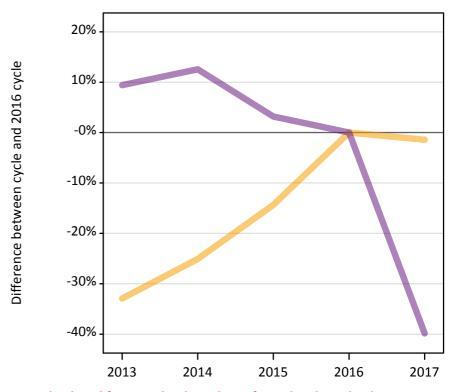
AB.9 Main scheme applicants placed to nursing through adjustment: 12 days after A level results day

Placed through adjustment: difference between cycle and 2016 cycle

AB.12 Main scheme applicants to nursing not currently placed from England: 12 days after A level results day

Applicants in unplaced states: difference between cycle and 2016 cycle

Holding offer
Free to be placed in Clearing



AB.13 Main scheme applicants to nursing not currently placed from England: 12 days after A level results day Applicants in unplaced states: applicants at 12 days after A level results day

Applicant type	Status	2013	2014	2015	2016	2017
Main scheme	Holding offer	2,280	2,540	2,910	3,390	3,350
	Free to be placed in Clearing	24,090	24,790	22,730	22,020	13,250

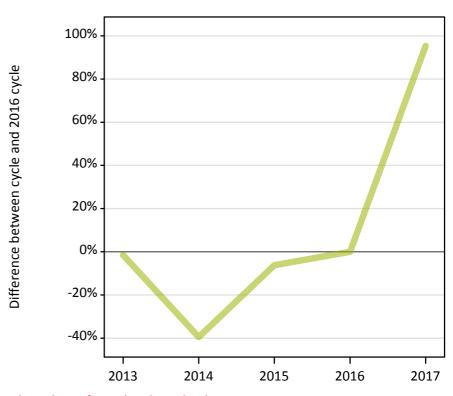
AB.14 Main scheme applicants to nursing not currently placed from England: 12 days after A level results day Applicants in unplaced states: difference between cycle and 2016 cycle

Applicant type Status	2013	2014	2015	2016	2017
Main scheme Holding offer	-33%	-25%	-14%	0%	-1%
Free to be placed in Clearing	9%	13%	3%	0%	-40%

AB.15 Direct to Clearing applicants from England: 12 days after A level results day

Placed (Direct to Clearing): difference between cycle and 2016 cycle

Placed (Direct to Clearing)



AB.16 Direct to Clearing applicants from England: 12 days after A level results day Direct to Clearing 12 days after A level results day

Applicant type	Status	2013	2014	2015	2016	2017
Direct to Clearing	Placed (Direct to Clearing)	130	80	120	130	250
	Other (Direct to Clearing)	170	130	170	210	320

AB.17 Direct to Clearing applicants from England: 12 days after A level results day

Placed (Direct to Clearing): difference between cycle and 2016 cycle

Applicant type	Status	2013	2014	2015	2016	2017
Direct to Clearing	Placed (Direct to Clearing)	-2%	-40%	-6%	0%	95%