UC\S

AB.1 Placed applicants to nursing from England, 2017 cycle

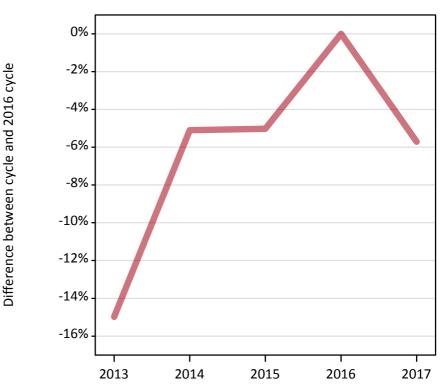
Applicant type	Status	2017
Main scheme	Placed (Clearing)	1,040
	Placed (Adjustment)	10
	Placed (Firm)	16,580
	Placed (Insurance)	410
	Placed (Other)	810
	Holding offer	3,120
	Free to be placed in Clearing	13,170
Direct to Clearing	Placed (Direct to Clearing)	280
	Other (Direct to Clearing)	310
All applicants	Placed	19,140

AB.2 Summary of nursing applicants who are placed, holding offers or free to be placed in Clearing (England)



AB.3 Placed applicants to nursing from England: 13 days after A level results day Placed applicants to nursing: difference between cycle and 2016 cycle

Placed



AB.4 Placed applicants to nursing from England: 13 days after A level results day Placed applicants to nursing: applicants at 13 days after A level results day

Applicant type	Status	2013	2014	2015	2016	2017
All applicants	Placed	17,260	19,260	19,280	20,300	19,140

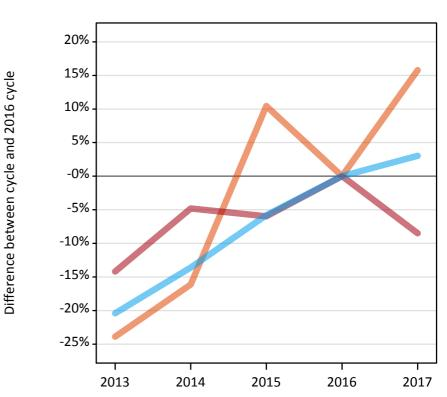
AB.5 Placed applicants to nursing from England: 13 days after A level results day

Placed applicants to nursing: difference between cycle and 2016 cycle

Applicant type	Status	2013	2014	2015	2016	2017
All applicants	Placed	-15%	-5%	-5%	0%	-6%

AB.6 Placed main scheme applicants to nursing from England: 13 days after A level results day Selected placed routes: difference between cycle and 2016 cycle





AB.7 Placed main scheme applicants to nursing from England: 13 days after A level results day All Main scheme placed routes (excluding Adjustment): applicants at 13 days after A level results day

Applicant type	Status	2013	2014	2015	2016	2017
Main scheme	Placed (Clearing)	690	760	990	900	1,040
	Placed (Firm)	15,550	17,250	17,040	18,120	16,580
	Placed (Insurance)	320	340	370	400	410
	Placed (Other)	550	810	720	730	810

AB.8 Placed main scheme applicants to nursing from England: 13 days after A level results day Selected placed routes: difference between cycle and 2016 cycle

2014 2015 2016 Applicant type Status 2013 2017 Main scheme Placed (Clearing) -24% -16% 10% 0% 16% -6% Placed (Firm) -14% -5% 0% -8% Placed (Insurance) -20% -14% -6% 0% 3%

[This chart is not part of this report]

AB.10 Main scheme applicants placed to nursing through adjustment: 13 days after A level results day Placed through adjustment: applicants at 13 days after A level results day

Applicant type	Status	2013	2014	2015	2016	2017
Main scheme	Placed (Adjustment)	10	10	10	0	10

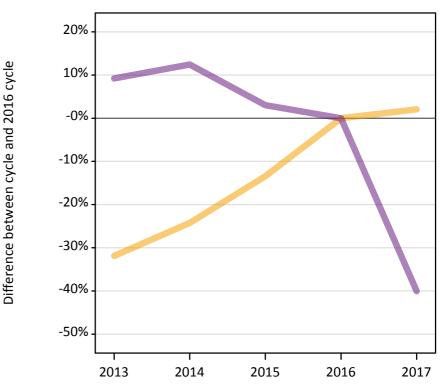
AB.11 Main scheme applicants placed to nursing through adjustment: 13 days after A level results day Placed through adjustment: difference between cycle and 2016 cycle

[This table is not part of this report]

AB.12 Main scheme applicants to nursing not currently placed from England: 13 days after A level results day Applicants in unplaced states: difference between cycle and 2016 cycle

Holding offer

Free to be placed in Clearing



AB.13 Main scheme applicants to nursing not currently placed from England: 13 days after A level results day Applicants in unplaced states: applicants at 13 days after A level results day

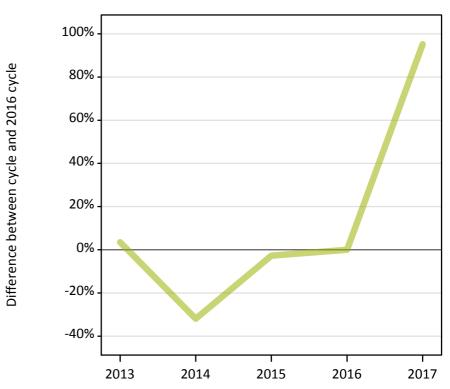
Applicant type	Status	2013	2014	2015	2016	2017
Main scheme	Holding offer	2,080	2,320	2,650	3,060	3,120
	Free to be placed in Clearing	24,000	24,710	22,640	21,970	13,170

AB.14 Main scheme applicants to nursing not currently placed from England: 13 days after A level results day Applicants in unplaced states: difference between cycle and 2016 cycle

Applicant type	Status	2013	2014	2015	2016	2017
Main scheme	Holding offer	-32%	-24%	-13%	0%	2%
	Free to be placed in Clearing	9%	12%	3%	0%	-40%

AB.15 Direct to Clearing applicants from England: 13 days after A level results day Placed (Direct to Clearing): difference between cycle and 2016 cycle

Placed (Direct to Clearing)



AB.16 Direct to Clearing applicants from England: 13 days after A level results day Direct to Clearing 13 days after A level results day

Applicant type	Status	2013	2014	2015	2016	2017
Direct to Clearing	Placed (Direct to Clearing)	150	100	140	140	280
	Other (Direct to Clearing)	160	120	170	210	310

AB.17 Direct to Clearing applicants from England: 13 days after A level results day

Placed (Direct to Clearing): difference between cycle and 2016 cycle

Applicant type	Status	2013	2014	2015	2016	2017
Direct to Clearing	Placed (Direct to Clearing)	3%	-32%	-3%	0%	95%