B7 Nursing analysis at 00:05 on Thursday 31 August 2017 (14 days after A level results day)

AB.1 Placed applicants to nursing from England, 2017 cycle

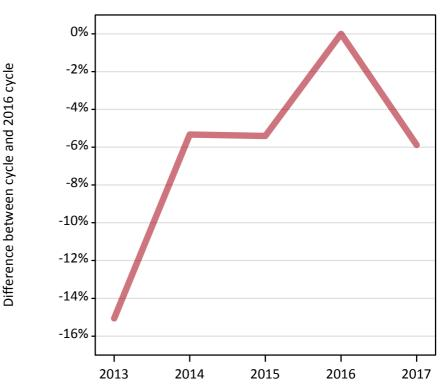
Applicant type	Status	2017
Main scheme	Placed (Clearing)	1,110
	Placed (Adjustment)	10
	Placed (Firm)	16,730
	Placed (Insurance)	410
	Placed (Other)	830
	Holding offer	2,870
	Free to be placed in Clearing	13,180
Direct to Clearing	Placed (Direct to Clearing)	300
	Other (Direct to Clearing)	310
All applicants	Placed	19,390

AB.2 Summary of nursing applicants who are placed, holding offers or free to be placed in Clearing (England)



AB.3 Placed applicants to nursing from England: 14 days after A level results day Placed applicants to nursing: difference between cycle and 2016 cycle

Placed



AB.4 Placed applicants to nursing from England: 14 days after A level results day Placed applicants to nursing: applicants at 14 days after A level results day

Applicant type	Status	2013	2014	2015	2016	2017
All applicants	Placed	17,500	19,500	19,480	20,600	19,390

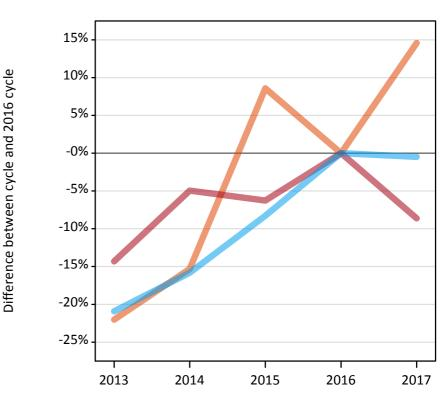
AB.5 Placed applicants to nursing from England: 14 days after A level results day

Placed applicants to nursing: difference between cycle and 2016 cycle

Applicant type	Status	2013	2014	2015	2016	2017
All applicants	Placed	-15%	-5%	-5%	0%	-6%

AB.6 Placed main scheme applicants to nursing from England: 14 days after A level results day Selected placed routes: difference between cycle and 2016 cycle





AB.7 Placed main scheme applicants to nursing from England: 14 days after A level results day All Main scheme placed routes (excluding Adjustment): applicants at 14 days after A level results day

Applicant type	Status	2013	2014	2015	2016	2017
Main scheme	Placed (Clearing)	750	820	1,050	970	1,110
	Placed (Firm)	15,690	17,400	17,160	18,310	16,730
	Placed (Insurance)	330	350	380	410	410
	Placed (Other)	560	820	740	750	830

AB.8 Placed main scheme applicants to nursing from England: 14 days after A level results day Selected placed routes: difference between cycle and 2016 cycle

2014 2015 2016 2017 Applicant type Status 2013 Main scheme Placed (Clearing) -22% -15% 9% 0% 15% Placed (Firm) -14% -5% 0% -9% -6% Placed (Insurance) -21% -16% -8% 0% -0%

[This chart is not part of this report]

AB.10 Main scheme applicants placed to nursing through adjustment: 14 days after A level results day Placed through adjustment: applicants at 14 days after A level results day

Applicant type	Status	2013	2014	2015	2016	2017
Main scheme	Placed (Adjustment)	10	10	10	0	10

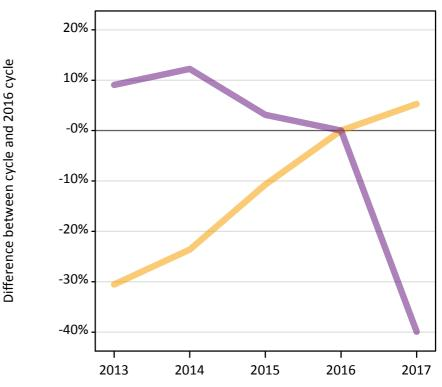
AB.11 Main scheme applicants placed to nursing through adjustment: 14 days after A level results day Placed through adjustment: difference between cycle and 2016 cycle

[This table is not part of this report]

AB.12 Main scheme applicants to nursing not currently placed from England: 14 days after A level results day Applicants in unplaced states: difference between cycle and 2016 cycle

Holding offer

Free to be placed in Clearing



AB.13 Main scheme applicants to nursing not currently placed from England: 14 days after A level results day Applicants in unplaced states: applicants at 14 days after A level results day

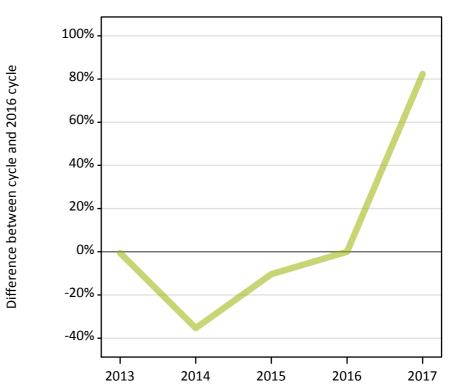
Applicant type	Status	2013	2014	2015	2016	2017
Main scheme	Holding offer	1,890	2,080	2,430	2,720	2,870
	Free to be placed in Clearing	23,930	24,620	22,630	21,940	13,180

AB.14 Main scheme applicants to nursing not currently placed from England: 14 days after A level results day Applicants in unplaced states: difference between cycle and 2016 cycle

Applicant type	Status	2013	2014	2015	2016	2017
Main scheme	Holding offer	-31%	-24%	-11%	0%	5%
	Free to be placed in Clearing	9%	12%	3%	0%	-40%

AB.15 Direct to Clearing applicants from England: 14 days after A level results day Placed (Direct to Clearing): difference between cycle and 2016 cycle

Placed (Direct to Clearing)



AB.16 Direct to Clearing applicants from England: 14 days after A level results day Direct to Clearing 14 days after A level results day

Applicant type	Status	2013	2014	2015	2016	2017
Direct to Clearing	Placed (Direct to Clearing)	160	110	150	160	300
	Other (Direct to Clearing)	150	120	170	210	310

AB.17 Direct to Clearing applicants from England: 14 days after A level results day

Placed (Direct to Clearing): difference between cycle and 2016 cycle

Applicant type	Status	2013	2014	2015	2016	2017
Direct to Clearing	Placed (Direct to Clearing)	-1%	-35%	-10%	0%	82%