Daily Clearing Analysis: Overview

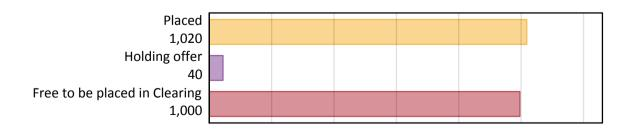


B7 Nursing analysis at 00:05 on Wednesday 29 August 2018 (13 days after A level results day)

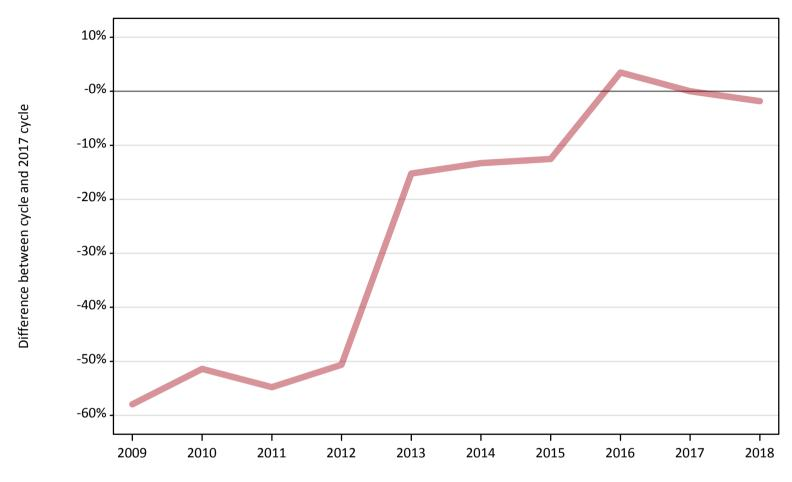
AB.1 Placed applicants to nursing from Northern Ireland, 2018 cycle

Applicant type	Status	2018
Main scheme	Placed (Clearing)	40
	Placed (Adjustment)	0
	Placed (Firm)	940
	Placed (Insurance)	30
	Placed (Other)	0
	Holding offer	40
	Free to be placed in Clearing	1,000
Direct to Clearing	Placed (Direct to Clearing)	0
	Other (Direct to Clearing)	0
All applicants	Placed	1,020

AB.2 Summary of nursing applicants who are placed, holding offers or free to be placed in Clearing (Northern Ireland)



Placed



Note: The percentage change is not plotted in the above chart for groups with fewer than 30 placed applicants in any one cycle.

AB.4 Placed applicants to nursing from Northern Ireland: 13 days after A level results day

Placed applicants to nursing: applicants at 13 days after A level results day

Applicant type Status	2009	2010	2011	2012	2013	2014	2015	2016	2017	2018
All applicants Placed	440	500	470	510	880	900	910	1,070	1,040	1,020

AB.5 Placed applicants to nursing from Northern Ireland: 13 days after A level results day

Placed applicants to nursing: difference between cycle and 2017 cycle

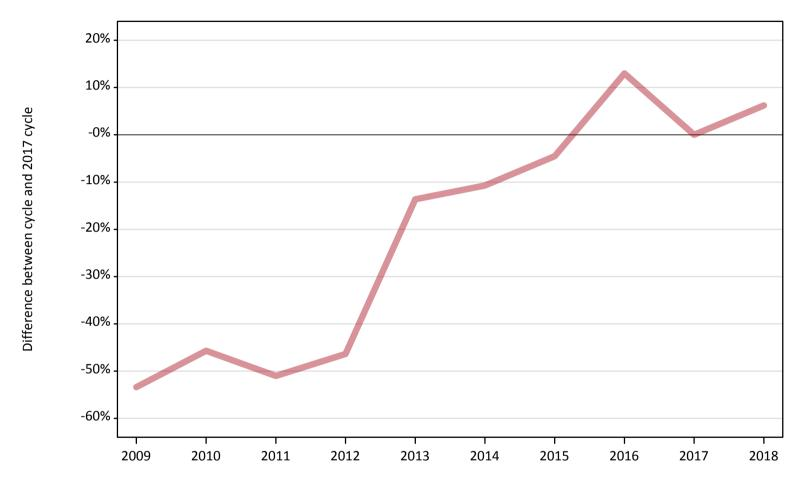
Applicant type Status	2009	2010	2011	2012	2013	2014	2015	2016	2017	2018
All applicants Placed	-58%	-51%	-55%	-51%	-15%	-13%	-13%	3%	0%	-2%

Note: The percentage change is not recorded in the above table for groups with fewer than 10 placed applicants in that cycle or in the 2017 cycle.

AB.6 Placed main scheme applicants to nursing from Northern Ireland: 13 days after A level results day

All Main scheme placed routes (excluding Adjustment): difference between cycle and 2017 cycle





Note: The percentage change is not plotted in the above chart for groups with fewer than 30 placed applicants in any one cycle.

AB.7 Placed main scheme applicants to nursing from Northern Ireland: 13 days after A level results day

All Main scheme placed routes (excluding Adjustment): applicants at 13 days after A level results day

Applicant type	Status	2009	2010	2011	2012	2013	2014	2015	2016	2017	2018
Main scheme	Placed (Clearing)	10	10	20	20	80	70	30	30	100	40
	Placed (Firm)	410	480	430	480	770	790	850	1,000	890	940
	Placed (Insurance)	10	10	10	10	20	30	20	30	20	30
	Placed (Other)	10	10	10	10	10	10	10	10	20	0

AB.8 Placed main scheme applicants to nursing from Northern Ireland: 13 days after A level results day

All Main scheme placed routes (excluding Adjustment): difference between cycle and 2017 cycle

Applicant type	Status	2009	2010	2011	2012	2013	2014	2015	2016	2017	2018
Main scheme	Placed (Clearing)	-95%	-93%	-80%	-85%	-20%	-32%	-73%	-67%	0%	-61%
	Placed (Firm)	-53%	-46%	-51%	-46%	-14%	-11%	-5%	13%	0%	6%
	Placed (Insurance)	-58%	-58%	-79%	-67%	-13%	21%	-13%	29%	0%	33%
	Placed (Other)	-56%	-67%	-50%	-39%	-56%	-50%	-44%	-72%	0%	

Note: The percentage change is not recorded in the above table for groups with fewer than 10 placed applicants in that cycle or in the 2017 cycle.

AB.9 Main scheme applicants placed to nursing through adjustment: 13 days after A level results day

Placed through adjustment: difference between cycle and 2017 cycle

[This chart is not part of this report]

AB.10 Main scheme applicants placed to nursing through adjustment: 13 days after A level results day

Placed through adjustment: applicants at 13 days after A level results day

Applicant type	Status	2009	2010	2011	2012	2013	2014	2015	2016	2017	2018
Main scheme	Placed (Adjustment)	0	0	0	0	0	0	0	0	10	0

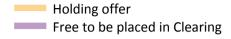
AB.11 Main scheme applicants placed to nursing through adjustment: 13 days after A level results day

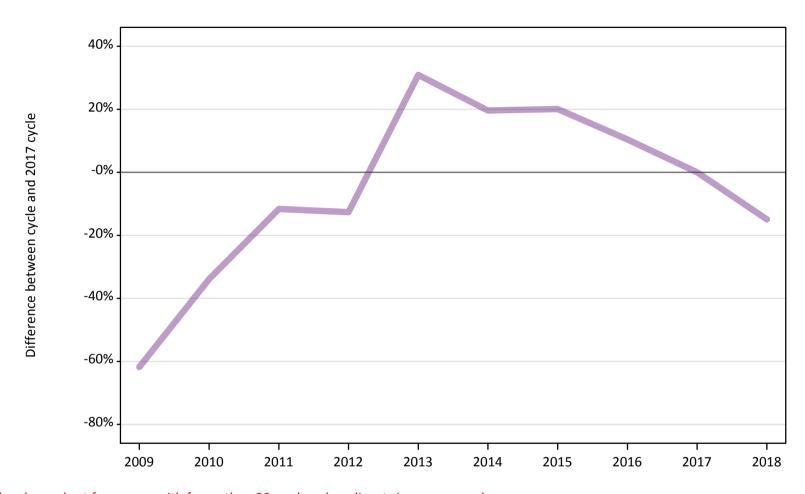
Placed through adjustment: difference between cycle and 2017 cycle

[This table is not part of this report]

AB.12 Main scheme applicants to nursing not currently placed from Northern Ireland: 13 days after A level results day

Applicants in unplaced states: difference between cycle and 2017 cycle





Note: The percentage change is not plotted in the above chart for groups with fewer than 30 unplaced applicants in any one cycle.

AB.13 Main scheme applicants to nursing not currently placed from Northern Ireland: 13 days after A level results day

Applicants in unplaced states: applicants at 13 days after A level results day

Applicant type	Status	2009	2010	2011	2012	2013	2014	2015	2016	2017	2018
Main scheme	Holding offer	100	50	20	50	30	40	40	30	40	40
	Free to be placed in Clearing	450	770	1,040	1,020	1,530	1,400	1,410	1,290	1,170	1,000

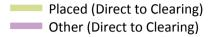
AB.14 Main scheme applicants to nursing not currently placed from Northern Ireland: 13 days after A level results day

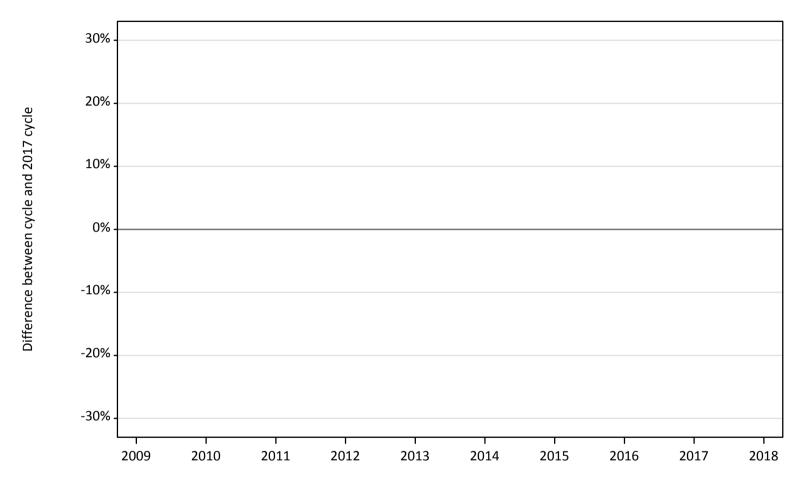
Applicants in unplaced states: difference between cycle and 2017 cycle

Applicant type	Status	2009	2010	2011	2012	2013	2014	2015	2016	2017	2018
Main scheme	Holding offer	183%	47%	-33%	28%	-11%	22%	0%	-17%	0%	22%
	Free to be placed in Clearing	-62%	-34%	-12%	-13%	31%	20%	20%	10%	0%	-15%

Note: The percentage change is not recorded in the above table for groups with fewer than 10 unplaced applicants in that cycle or in the 2017 cycle.

Direct to Clearing: difference between cycle and 2017 cycle





Note: The percentage change is not plotted in the above chart for groups with fewer than 30 placed applicants in any one cycle.

AB.16 Direct to Clearing applicants from Northern Ireland: 13 days after A level results day

Direct to Clearing 13 days after A level results day

Applicant type Status	2009	2010	2011	2012	2013	2014	2015	2016	2017	2018
Direct to Clearing Placed (Direct to Clearing)	0	0	0	0	0	0	0	0	0	0
Other (Direct to Clearing)	0	0	0	0	0	0	0	0	0	0

AB.17 Direct to Clearing applicants from Northern Ireland: 13 days after A level results day

Direct to Clearing: difference between cycle and 2017 cycle

Applicant type	Status	2009	2010	2011	2012	2013	2014	2015	2016	2017	2018
Direct to Clearing	Placed (Direct to Clearing)										
	Other (Direct to Clearing)										

Note: The percentage change is not recorded in the above table for groups with fewer than 10 placed applicants in that cycle or in the 2017 cycle.