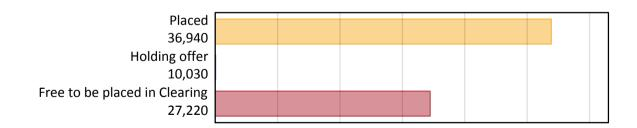


Analysis at 00:05 on Thursday 30 August 2018 (14 days after A level results day)

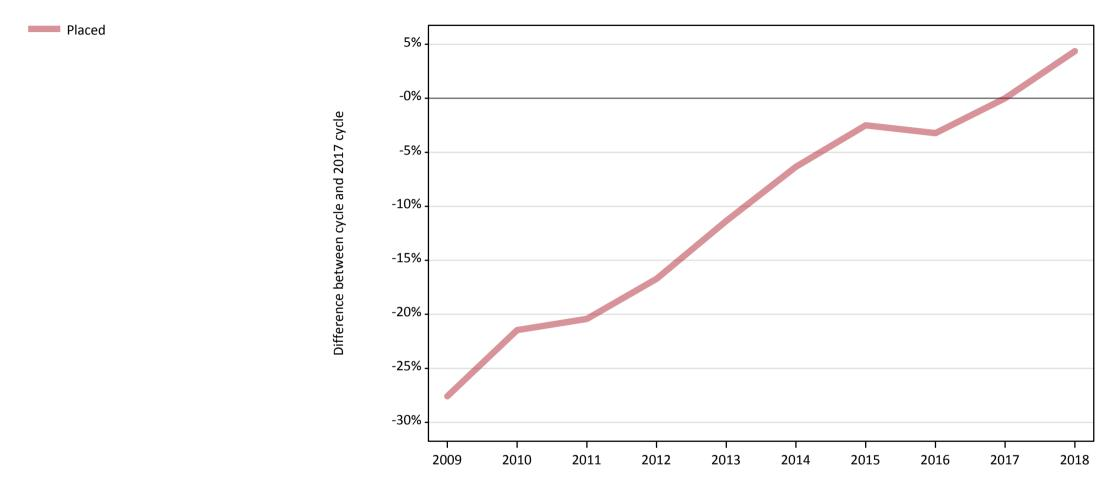
A.1 Applicants by type and status from outside the EU, 2018 cycle

Applicant type	Status	2018
Main scheme	Placed (Clearing)	3,060
	Placed (Adjustment)	50
	Placed (Firm)	27,440
	Placed (Insurance)	3,820
	Placed (Other)	1,960
	Holding offer	10,030
	Free to be placed in Clearing	27,220
Direct to Clearing	Placed (Direct to Clearing)	610
	Other (Direct to Clearing)	760
All applicants	Placed	36,940

A.2 Summary of applicants who are placed, holding offers or free to be placed in Clearing (outside the EU)



A.3 All placed applicants from outside the EU: 14 days after A level results day All placed applicants: difference between cycle and 2017 cycle



A.4 All placed applicants from outside the EU: 14 days after A level results day

All placed applicants: applicants at 14 days after A level results day

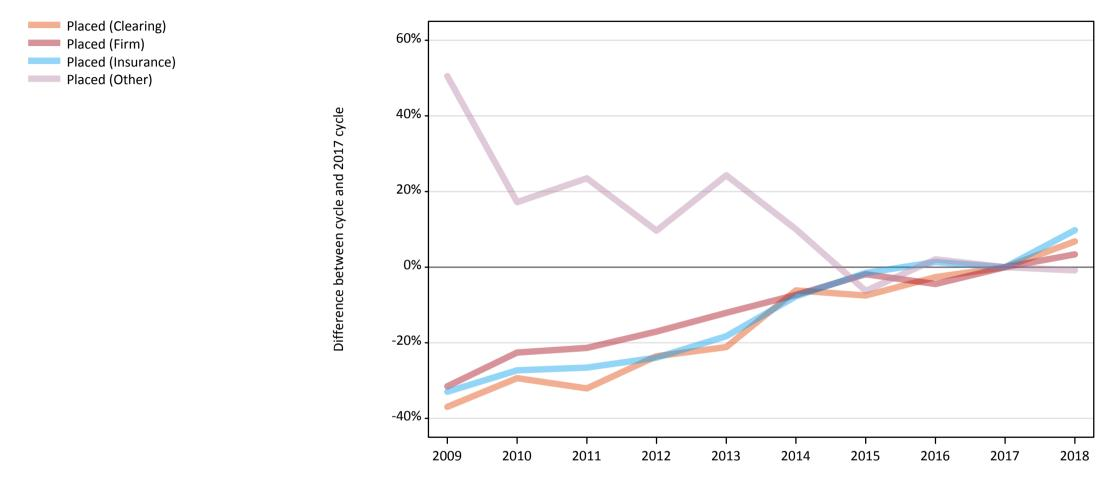
Applicant type Status	2009	2010	2011	2012	2013	2014	2015	2016	2017	2018
All applicants Placed	25,630	27,800	28,160	29,480	31,380	33,150	34,510	34,250	35,390	36,940

A.5 All placed applicants from outside the EU: 14 days after A level results day

All placed applicants: difference between cycle and 2017 cycle

Applicant type	Status	2009	2010	2011	2012	2013	2014	2015	2016	2017	2018
All applicants	Placed	-28%	-21%	-20%	-17%	-11%	-6%	-3%	-3%	0%	4%

A.6 Placed main scheme applicants from outside the EU: 14 days after A level results day All Main scheme placed routes (excluding Adjustment): difference between cycle and 2017 cycle



A.7 Placed main scheme applicants from outside the EU: 14 days after A level results day

All Main scheme placed routes (excluding Adjustment): applicants at 14 days after A level results day

Applicant type	Status	2009	2010	2011	2012	2013	2014	2015	2016	2017	2018
Main scheme	Placed (Clearing)	1,810	2,020	1,950	2,190	2,260	2,690	2,650	2,790	2,870	3,060
	Placed (Firm)	18,170	20,550	20,880	22,020	23,340	24,600	26,050	25,360	26,550	27,440
	Placed (Insurance)	2,330	2,530	2,550	2,640	2,840	3,210	3,420	3,520	3,480	3,820
	Placed (Other)	2,980	2,320	2,440	2,170	2,460	2,180	1,860	2,020	1,980	1,960

A.8 Placed main scheme applicants from outside the EU: 14 days after A level results day

All Main scheme placed routes (excluding Adjustment): difference between cycle and 2017 cycle

Applicant type	Status	2009	2010	2011	2012	2013	2014	2015	2016	2017	2018
Main scheme	Placed (Clearing)	-37%	-29%	-32%	-24%	-21%	-6%	-8%	-3%	0%	7%
	Placed (Firm)	-32%	-23%	-21%	-17%	-12%	-7%	-2%	-4%	0%	3%
	Placed (Insurance)	-33%	-27%	-27%	-24%	-18%	-8%	-2%	1%	0%	10%
	Placed (Other)	51%	17%	23%	10%	24%	10%	-6%	2%	0%	-1%

A.9 Main scheme applicants placed through adjustment: 14 days after A level results day Placed through adjustment: difference between cycle and 2017 cycle

Placed (Adjustment) 80% 60% Difference between cycle and 2017 cycle 40% 20% 0% -20% -40% Т Т 2010 2011 2012 2014 2017 2009 2013 2015 2016 2018

A.10 Main scheme applicants placed through adjustment: 14 days after A level results day

Placed through adjustment: applicants at 14 days after A level results day

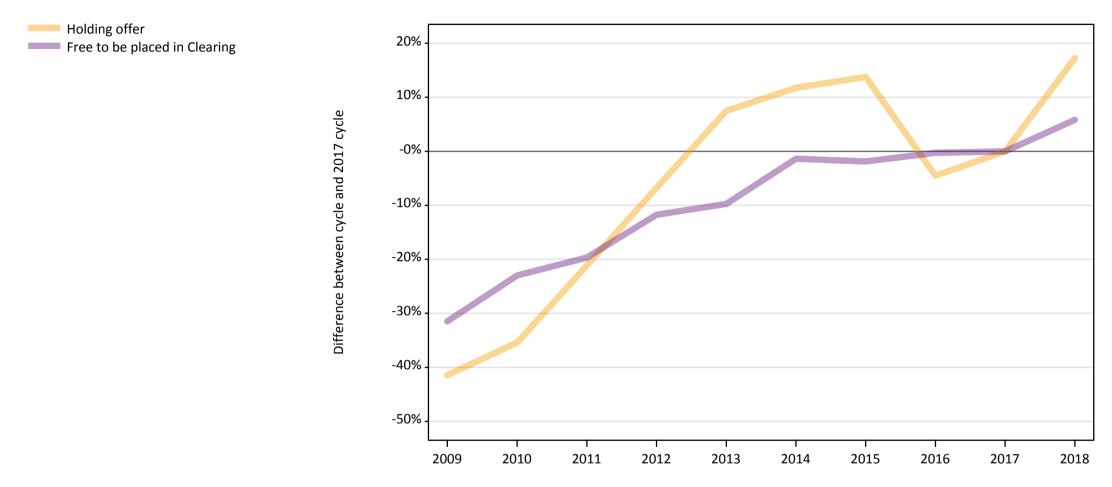
Applicant type Status	2009	2010	2011	2012	2013	2014	2015	2016	2017	2018
Main scheme Placed (Adjustment)	30	50	40	70	60	90	70	70	50	50

A.11 Main scheme applicants placed through adjustment: 14 days after A level results day

Placed through adjustment: difference between cycle and 2017 cycle

Applicant type	Status	2009	2010	2011	2012	2013	2014	2015	2016	2017	2018
Main scheme	Placed (Adjustment)	-33%	-8%	-18%	39%	22%	76%	47%	37%	0%	-8%

A.12 Main scheme applicants not currently placed from outside the EU: 14 days after A level results day Applicants in unplaced states: difference between cycle and 2017 cycle



A.13 Main scheme applicants not currently placed from outside the EU: 14 days after A level results day

Applicants in unplaced states: applicants at 14 days after A level results day

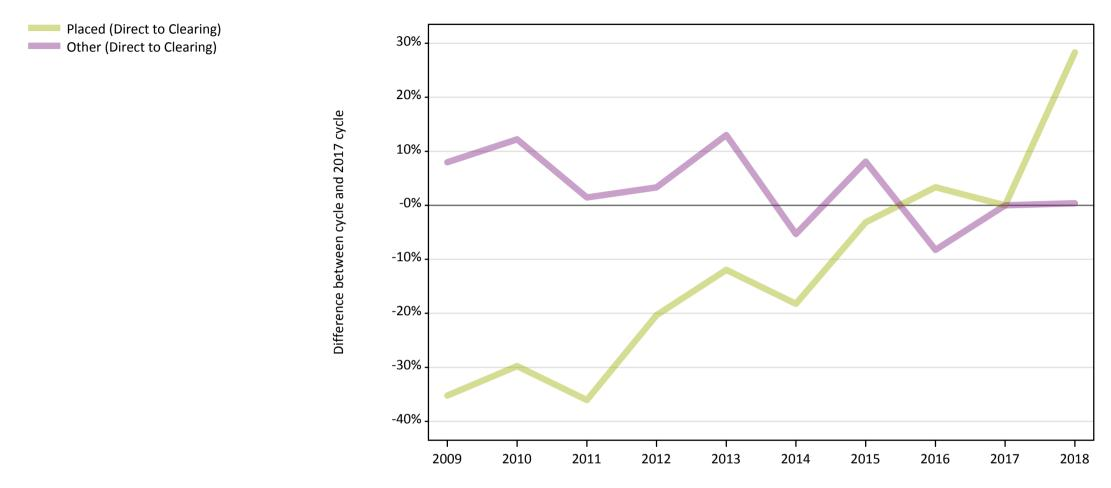
Applicant type	Status	2009	2010	2011	2012	2013	2014	2015	2016	2017	2018
Main scheme	Holding offer	5,010	5,520	6,740	7,970	9,190	9,550	9,730	8,160	8,550	10,030
	Free to be placed in Clearing	17,630	19,810	20,660	22,700	23,220	25,370	25,240	25,650	25,720	27,220

A.14 Main scheme applicants not currently placed from outside the EU: 14 days after A level results day

Applicants in unplaced states: difference between cycle and 2017 cycle

Applicant type	Status	2009	2010	2011	2012	2013	2014	2015	2016	2017	2018
Main scheme	Holding offer	-41%	-35%	-21%	-7%	7%	12%	14%	-5%	0%	17%
	Free to be placed in Clearing	-31%	-23%	-20%	-12%	-10%	-1%	-2%	-0%	0%	6%

A.15 Direct to Clearing applicants from outside the EU: 14 days after A level results day Direct to Clearing: difference between cycle and 2017 cycle



A.16 Direct to Clearing applicants from outside the EU: 14 days after A level results day

Direct to Clearing 14 days after A level results day

Applicant type	Status	2009	2010	2011	2012	2013	2014	2015	2016	2017	2018
Direct to Clearing	Placed (Direct to Clearing)	310	340	310	380	420	390	460	490	480	610
	Other (Direct to Clearing)	810	850	760	780	850	710	810	690	750	760

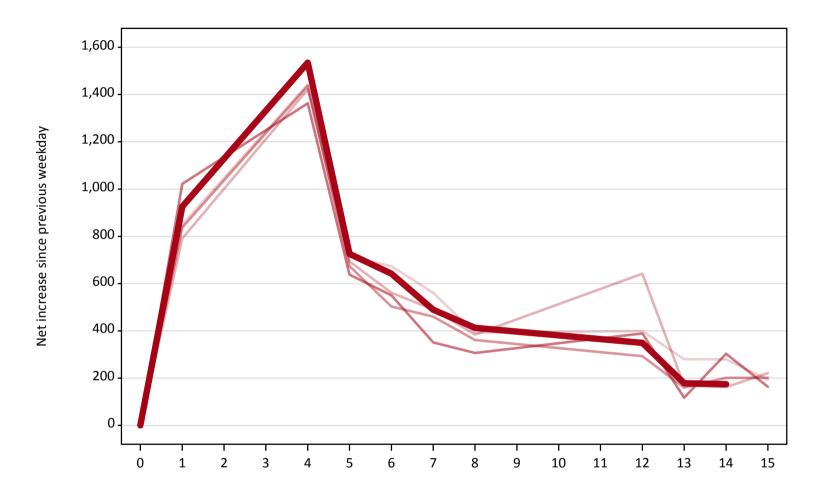
A.17 Direct to Clearing applicants from outside the EU: 14 days after A level results day

Direct to Clearing: difference between cycle and 2017 cycle

Applicant type	Status	2009	2010	2011	2012	2013	2014	2015	2016	2017	2018
Direct to Clearing	Placed (Direct to Clearing)	-35%	-30%	-36%	-20%	-12%	-18%	-3%	3%	0%	28%
	Other (Direct to Clearing)	8%	12%	1%	3%	13%	-5%	8%	-8%	0%	0%

A.18 All Placed: Daily net change (from outside the EU) Net increase since previous weekday (2018 cycle up to 14 days after A level results day)



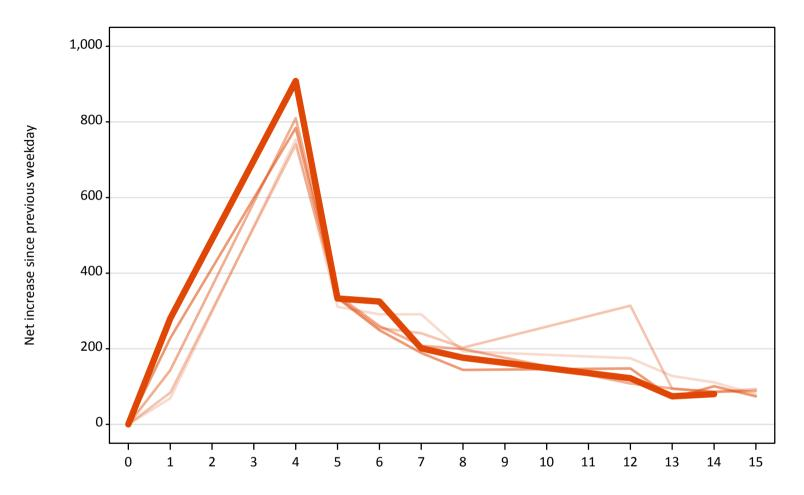


A.19 All Placed: Daily net change (from outside the EU) Net increase since previous weekday (2018 cycle up to 14 days after A level results day)

Applicant status, days s	ince A level results day	2014	2015	2016	2017	2018
All Placed	0	0	0	0	0	0
	1	850	790	840	1,020	930
	4	1,440	1,420	1,440	1,360	1,540
	5	710	690	670	640	730
	6	670	560	500	550	640
	7	560	490	460	350	490
	8	390	380	360	310	410
	12	400	640	290	390	350
	13	280	170	160	120	180
	14	280	160	200	300	170
	15	190	220	200	160	

A.20 Placed through Clearing only: Daily net change (from outside the EU) Net increase since previous weekday (2018 cycle up to 14 days after A level results day)

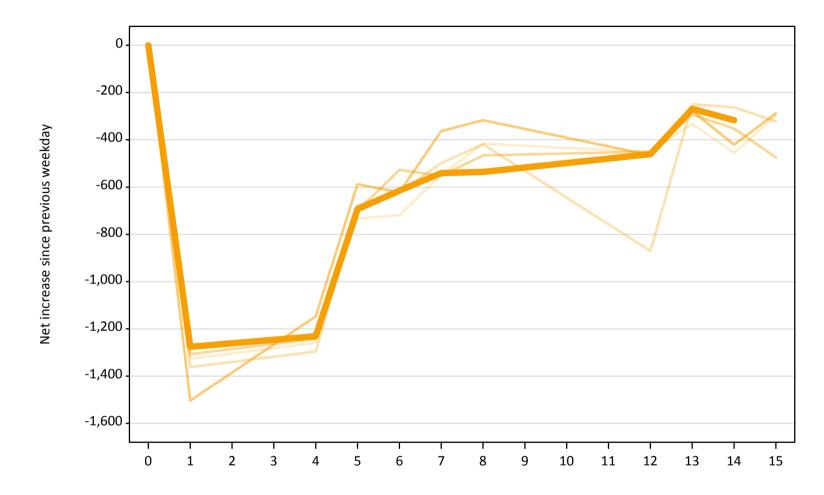




A.21 Placed through Clearing only: Daily net change (from outside the EU) Net increase since previous weekday (2018 cycle up to 14 days after A level results day)

Applicant status, days since A level results day		2014	2015	2016	2017	2018
Placed through Clearing only	0	0	0	0	0	0
	1	70	80	140	230	280
	4	750	740	810	780	910
	5	310	340	340	330	330
	6	290	260	260	250	330
	7	290	240	210	190	200
	8	190	200	200	140	180
	12	180	310	110	150	120
	13	130	90	100	70	70
	14	110	90	90	100	80
	15	80	90	90	70	

A.22 Holding Offer: Daily net change (from outside the EU) Net increase since previous weekday (2018 cycle up to 14 days after A level results day)

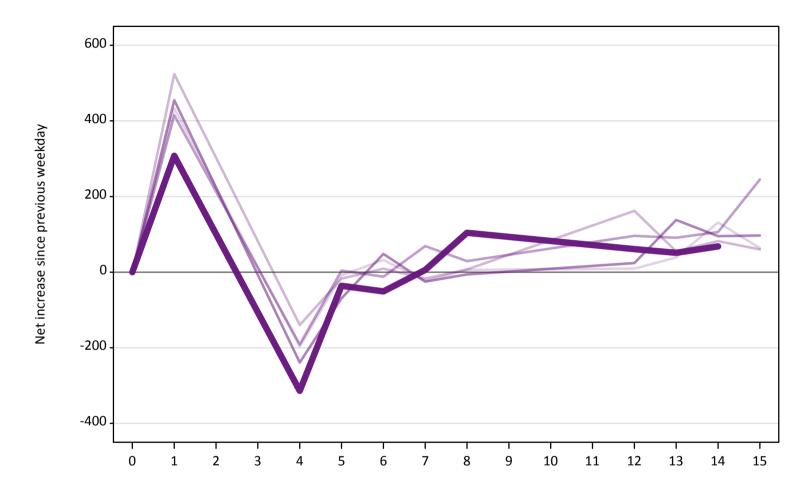


A.23 Holding Offer: Daily net change (from outside the EU) Net increase since previous weekday (2018 cycle up to 14 days after A level results day)

Applicant status, days since	A level results day	2014	2015	2016	2017	2018
Holding Offer	0	0	0	0	0	0
	1	-1,330	-1,360	-1,310	-1,500	-1,280
	4	-1,260	-1,300	-1,240	-1,150	-1,230
	5	-730	-680	-700	-590	-690
	6	-720	-620	-530	-620	-620
	7	-550	-500	-550	-360	-540
	8	-420	-420	-470	-320	-540
	12	-450	-870	-450	-470	-460
	13	-330	-250	-290	-280	-270
	14	-460	-260	-350	-420	-320
	15	-300	-320	-480	-290	

A.24 Free to be placed in Clearing: Daily net change (from outside the EU) Net increase since previous weekday (2018 cycle up to 14 days after A level results day)





A.25 Free to be placed in Clearing: Daily net change (from outside the EU) Net increase since previous weekday (2018 cycle up to 14 days after A level results day)

Applicant status, days since A level results day		2014	2015	2016	2017	2018
Free to be placed in Clearing	0	0	0	0	0	0
	1	430	520	420	460	310
	4	-200	-140	-190	-240	-310
	5	-10	-20	0	-70	-40
	6	30	10	-10	50	-50
	7	-20	-20	70	-30	10
	8	10	10	30	-10	100
	12	10	160	100	20	60
	13	40	60	90	140	50
	14	130	80	110	100	70
	15	60	60	250	100	