# **Daily Clearing Analysis: Overview**

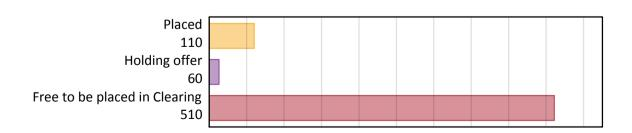


# B7 Nursing analysis at 00:05 on Wednesday 29 August 2018 (13 days after A level results day)

#### AB.1 Placed applicants to nursing from outside the EU, 2018 cycle

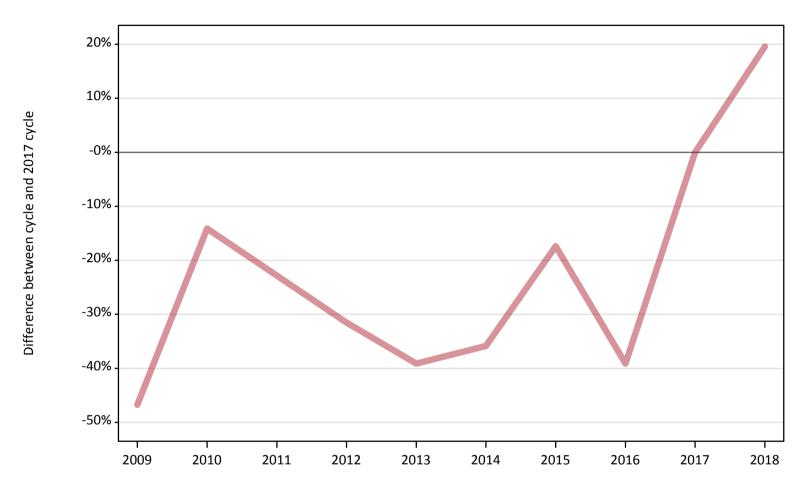
Applicant type	Status	2018
Main scheme	Placed (Clearing)	10
	Placed (Adjustment)	0
	Placed (Firm)	90
	Placed (Insurance)	10
	Placed (Other)	10
	Holding offer	60
	Free to be placed in Clearing	510
Direct to Clearing	Placed (Direct to Clearing)	0
	Other (Direct to Clearing)	10
All applicants	Placed	110

# AB.2 Summary of nursing applicants who are placed, holding offers or free to be placed in Clearing (outside the EU)



Placed applicants to nursing: difference between cycle and 2017 cycle

Placed



Note: The percentage change is not plotted in the above chart for groups with fewer than 30 placed applicants in any one cycle.

#### AB.4 Placed applicants to nursing from outside the EU: 13 days after A level results day

Placed applicants to nursing: applicants at 13 days after A level results day

Applicant type Status	2009	2010	2011	2012	2013	2014	2015	2016	2017	2018
All applicants Placed	50	80	70	60	60	60	80	60	90	110

#### AB.5 Placed applicants to nursing from outside the EU: 13 days after A level results day

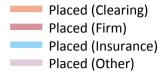
Placed applicants to nursing: difference between cycle and 2017 cycle

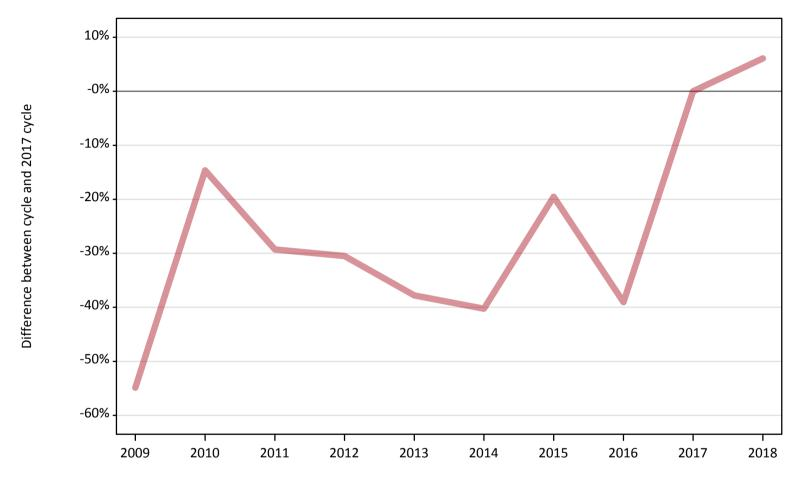
Applicant type Status	2009	2010	2011	2012	2013	2014	2015	2016	2017	2018
All applicants Placed	-47%	-14%	-23%	-32%	-39%	-36%	-17%	-39%	0%	20%

Note: The percentage change is not recorded in the above table for groups with fewer than 10 placed applicants in that cycle or in the 2017 cycle.

#### AB.6 Placed main scheme applicants to nursing from outside the EU: 13 days after A level results day

All Main scheme placed routes (excluding Adjustment): difference between cycle and 2017 cycle





Note: The percentage change is not plotted in the above chart for groups with fewer than 30 placed applicants in any one cycle.

# AB.7 Placed main scheme applicants to nursing from outside the EU: 13 days after A level results day

All Main scheme placed routes (excluding Adjustment): applicants at 13 days after A level results day

Appl	licant type	Status	2009	2010	2011	2012	2013	2014	2015	2016	2017	2018
Mair	n scheme	Placed (Clearing)	10	0	0	0	0	0	0	0	0	10
		Placed (Firm)	40	70	60	60	50	50	70	50	80	90
		Placed (Insurance)	0	0	0	0	0	0	0	0	0	10
		Placed (Other)	10	10	10	0	0	0	10	0	10	10

#### AB.8 Placed main scheme applicants to nursing from outside the EU: 13 days after A level results day

All Main scheme placed routes (excluding Adjustment): difference between cycle and 2017 cycle

Applicant type	Status	2009	2010	2011	2012	2013	2014	2015	2016	2017	2018
Main scheme	Placed (Clearing)										
	Placed (Firm)	-55%	-15%	-29%	-30%	-38%	-40%	-20%	-39%	0%	6%
	Placed (Insurance)										
	Placed (Other)	-29%	-14%	0%				-29%		0%	57%

Note: The percentage change is not recorded in the above table for groups with fewer than 10 placed applicants in that cycle or in the 2017 cycle.

#### AB.9 Main scheme applicants placed to nursing through adjustment: 13 days after A level results day

Placed through adjustment: difference between cycle and 2017 cycle

# [This chart is not part of this report]

#### AB.10 Main scheme applicants placed to nursing through adjustment: 13 days after A level results day

Placed through adjustment: applicants at 13 days after A level results day

Applicant type	Status	2009	2010	2011	2012	2013	2014	2015	2016	2017	2018
Main scheme	Placed (Adjustment)	0	0	0	0	0	0	0	0	0	0

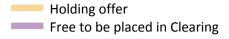
AB.11 Main scheme applicants placed to nursing through adjustment: 13 days after A level results day

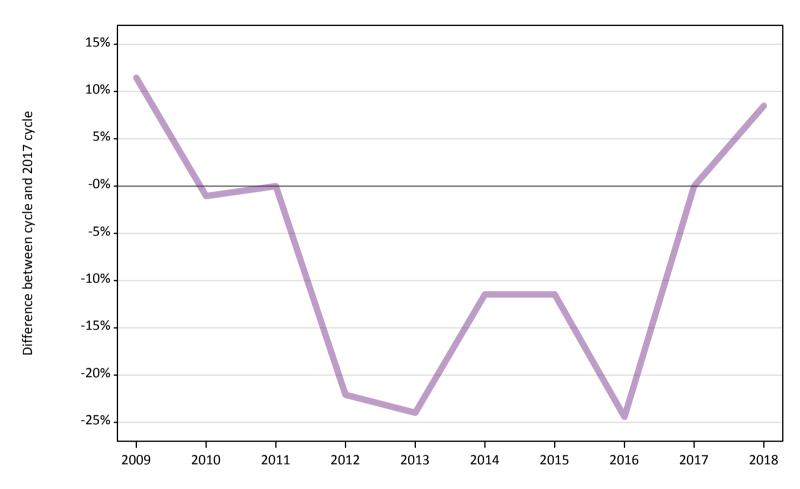
Placed through adjustment: difference between cycle and 2017 cycle

[This table is not part of this report]

# AB.12 Main scheme applicants to nursing not currently placed from outside the EU: 13 days after A level results day

Applicants in unplaced states: difference between cycle and 2017 cycle





Note: The percentage change is not plotted in the above chart for groups with fewer than 30 unplaced applicants in any one cycle.

### AB.13 Main scheme applicants to nursing not currently placed from outside the EU: 13 days after A level results day

Applicants in unplaced states: applicants at 13 days after A level results day

Applicant type	Status	2009	2010	2011	2012	2013	2014	2015	2016	2017	2018
Main scheme	Holding offer	10	10	20	20	20	20	30	20	40	60
	Free to be placed in Clearing	530	470	470	370	360	420	420	360	470	510

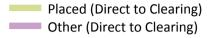
#### AB.14 Main scheme applicants to nursing not currently placed from outside the EU: 13 days after A level results day

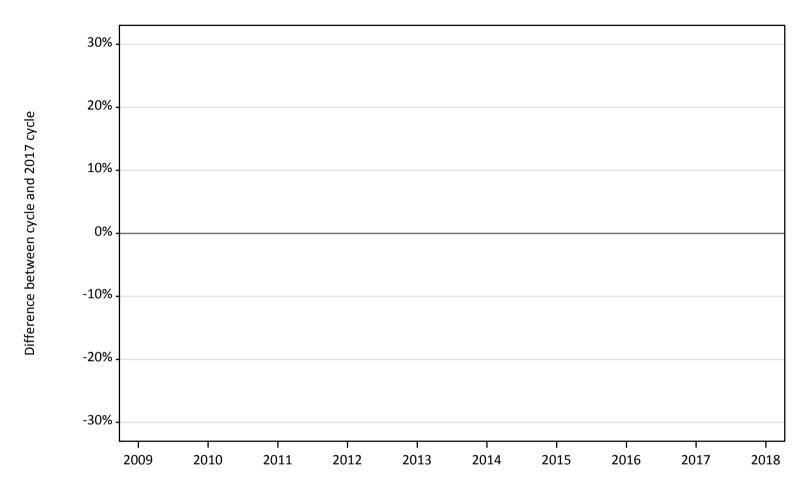
Applicants in unplaced states: difference between cycle and 2017 cycle

Applicant type	Status	2009	2010	2011	2012	2013	2014	2015	2016	2017	2018
Main scheme	Holding offer	-68%	-66%	-58%	-53%	-39%	-47%	-29%	-37%	0%	66%
	Free to be placed in Clearing	11%	-1%	0%	-22%	-24%	-11%	-11%	-24%	0%	8%

Note: The percentage change is not recorded in the above table for groups with fewer than 10 unplaced applicants in that cycle or in the 2017 cycle.

Direct to Clearing: difference between cycle and 2017 cycle





Note: The percentage change is not plotted in the above chart for groups with fewer than 30 placed applicants in any one cycle.

#### AB.16 Direct to Clearing applicants from outside the EU: 13 days after A level results day

Direct to Clearing 13 days after A level results day

Applicant type Status	2009	2010	2011	2012	2013	2014	2015	2016	2017	2018
Direct to Clearing Placed (Direct to Clearing)	0	0	0	0	0	0	0	0	0	0
Other (Direct to Clearing)	0	0	0	0	0	0	0	0	10	10

#### AB.17 Direct to Clearing applicants from outside the EU: 13 days after A level results day

Direct to Clearing: difference between cycle and 2017 cycle

Applicant type	Status	2009	2010	2011	2012	2013	2014	2015	2016	2017	2018
Direct to Clearing	Placed (Direct to Clearing)										
	Other (Direct to Clearing)									0%	63%

Note: The percentage change is not recorded in the above table for groups with fewer than 10 placed applicants in that cycle or in the 2017 cycle.