

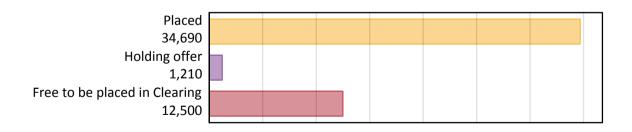


Analysis at 00:05 on Friday 31 August 2018 (15 days after A level results day)

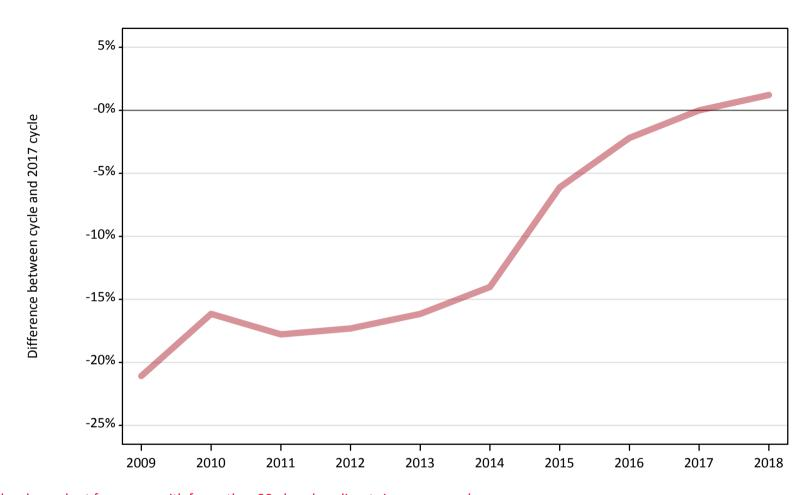
A.1 Applicants by type and status from Scotland, 2018 cycle

Applicant type	Status	2018
Main scheme	Placed (Clearing)	1,120
	Placed (Adjustment)	10
	Placed (Firm)	31,200
	Placed (Insurance)	1,320
	Placed (Other)	670
	Holding offer	1,210
	Free to be placed in Clearing	12,500
Direct to Clearing	Placed (Direct to Clearing)	380
	Other (Direct to Clearing)	340
All applicants	Placed	34,690

A.2 Summary of applicants who are placed, holding offers or free to be placed in Clearing (Scotland)



Placed



A.4 All placed applicants from Scotland: 15 days after A level results day

All placed applicants: applicants at 15 days after A level results day

Applicant type Status	2009	2010	2011	2012	2013	2014	2015	2016	2017	2018
All applicants Placed	27,050	28,730	28,180	28,340	28,740	29,470	32,180	33,520	34,270	34,690

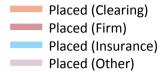
A.5 All placed applicants from Scotland: 15 days after A level results day

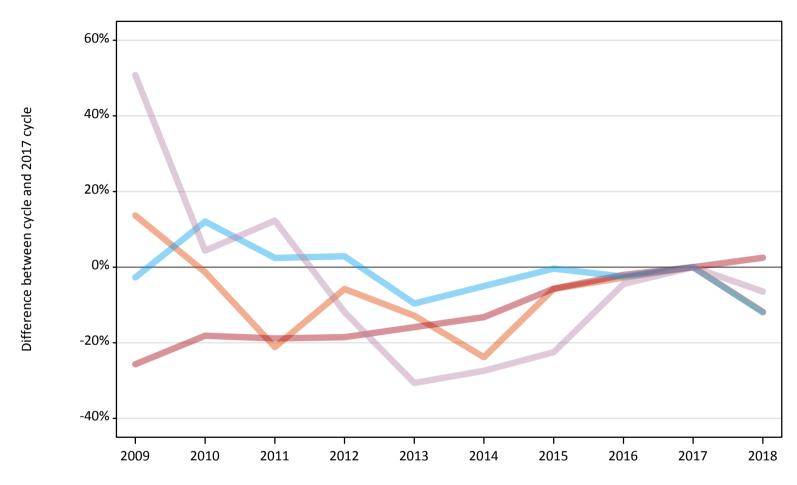
All placed applicants: difference between cycle and 2017 cycle

Applicant type Status	2009	2010	2011	2012	2013	2014	2015	2016	2017	2018
All applicants Placed	-21%	-16%	-18%	-17%	-16%	-14%	-6%	-2%	0%	1%

A.6 Placed main scheme applicants from Scotland: 15 days after A level results day

All Main scheme placed routes (excluding Adjustment): difference between cycle and 2017 cycle





A.7 Placed main scheme applicants from Scotland: 15 days after A level results day

All Main scheme placed routes (excluding Adjustment): applicants at 15 days after A level results day

Applicant type	Status	2009	2010	2011	2012	2013	2014	2015	2016	2017	2018
Main scheme	Placed (Clearing)	1,440	1,250	1,000	1,190	1,100	970	1,190	1,230	1,270	1,120
	Placed (Firm)	22,620	24,920	24,700	24,800	25,610	26,410	28,710	29,820	30,440	31,200
	Placed (Insurance)	1,460	1,680	1,540	1,550	1,360	1,430	1,500	1,470	1,500	1,320
	Placed (Other)	1,080	750	800	630	500	520	550	680	720	670

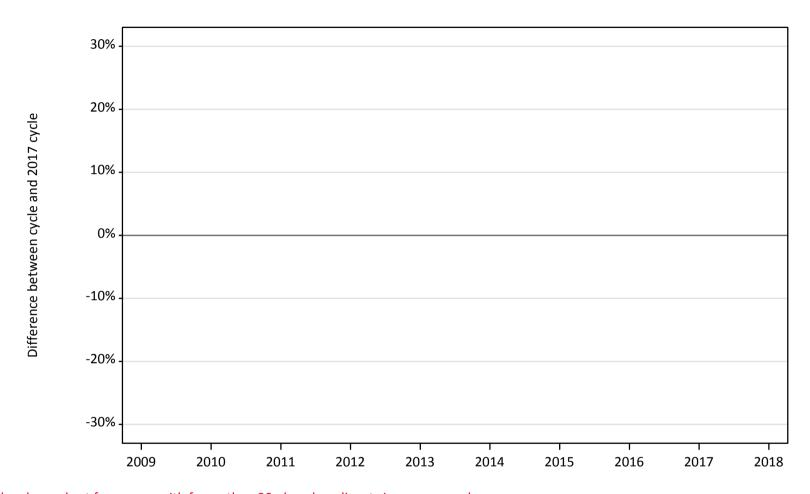
A.8 Placed main scheme applicants from Scotland: 15 days after A level results day

All Main scheme placed routes (excluding Adjustment): difference between cycle and 2017 cycle

Applicant type	Status	2009	2010	2011	2012	2013	2014	2015	2016	2017	2018
Main scheme	Placed (Clearing)	14%	-1%	-21%	-6%	-13%	-24%	-6%	-3%	0%	-12%
	Placed (Firm)	-26%	-18%	-19%	-19%	-16%	-13%	-6%	-2%	0%	2%
	Placed (Insurance)	-3%	12%	2%	3%	-10%	-5%	-0%	-3%	0%	-12%
	Placed (Other)	51%	4%	12%	-12%	-31%	-27%	-23%	-4%	0%	-6%

Placed through adjustment: difference between cycle and 2017 cycle

Placed (Adjustment)



A.10 Main scheme applicants placed through adjustment: 15 days after A level results day

Placed through adjustment: applicants at 15 days after A level results day

Applicant type Status	2009	2010	2011	2012	2013	2014	2015	2016	2017	2018
Main scheme Placed (Adjustment)	10	0	10	20	10	10	10	10	0	10

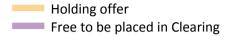
A.11 Main scheme applicants placed through adjustment: 15 days after A level results day

Placed through adjustment: difference between cycle and 2017 cycle

Applicant type	Status	2009	2010	2011	2012	2013	2014	2015	2016	2017	2018
Main scheme	Placed (Adjustment)										

A.12 Main scheme applicants not currently placed from Scotland: 15 days after A level results day

Applicants in unplaced states: difference between cycle and 2017 cycle





A.13 Main scheme applicants not currently placed from Scotland: 15 days after A level results day

Applicants in unplaced states: applicants at 15 days after A level results day

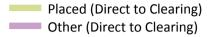
Applicant type	Status	2009	2010	2011	2012	2013	2014	2015	2016	2017	2018
Main scheme	Holding offer	1,250	1,060	1,030	1,150	1,310	1,280	1,220	930	1,030	1,210
	Free to be placed in Clearing	7,540	12,880	13,680	12,610	12,500	12,820	14,770	14,600	13,260	12,500

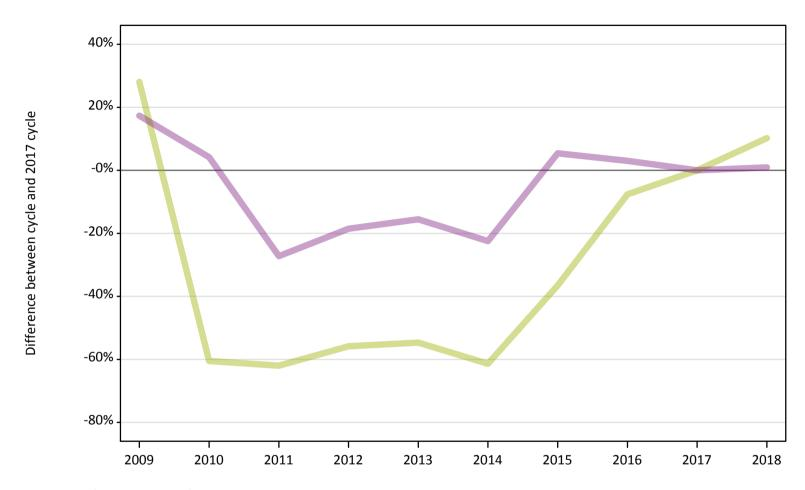
A.14 Main scheme applicants not currently placed from Scotland: 15 days after A level results day

Applicants in unplaced states: difference between cycle and 2017 cycle

Applicant type	Status	2009	2010	2011	2012	2013	2014	2015	2016	2017	2018
Main scheme	Holding offer	21%	3%	-1%	11%	27%	24%	18%	-10%	0%	17%
	Free to be placed in Clearing	-43%	-3%	3%	-5%	-6%	-3%	11%	10%	0%	-6%

Direct to Clearing: difference between cycle and 2017 cycle





A.16 Direct to Clearing applicants from Scotland: 15 days after A level results day

Direct to Clearing 15 days after A level results day

Applicant type Status	2009	2010	2011	2012	2013	2014	2015	2016	2017	2018
Direct to Clearing Placed (Direct to Clearing)	440	140	130	150	160	130	220	320	340	380
Other (Direct to Clearing)	390	350	240	270	280	260	350	340	330	340

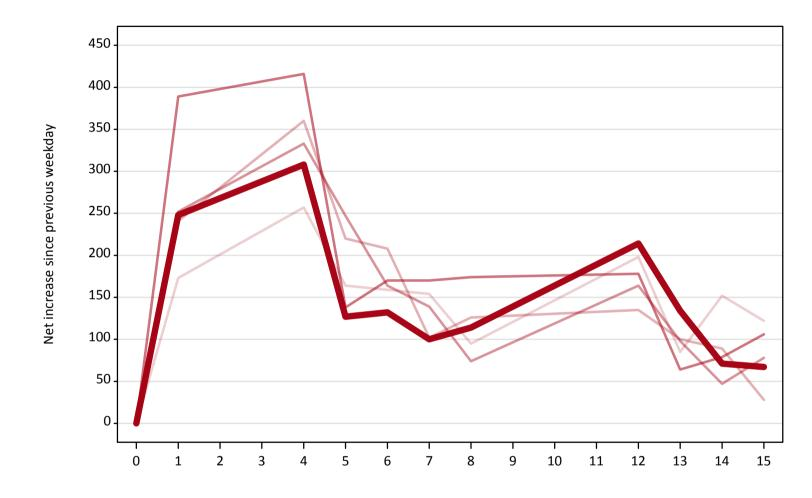
A.17 Direct to Clearing applicants from Scotland: 15 days after A level results day

Direct to Clearing: difference between cycle and 2017 cycle

Applicant type	Status	2009	2010	2011	2012	2013	2014	2015	2016	2017	2018
Direct to Clearing	Placed (Direct to Clearing)	28%	-61%	-62%	-56%	-55%	-61%	-37%	-8%	0%	10%
	Other (Direct to Clearing)	17%	4%	-27%	-19%	-16%	-22%	5%	3%	0%	1%

A.18 All Placed: Daily net change (from Scotland)





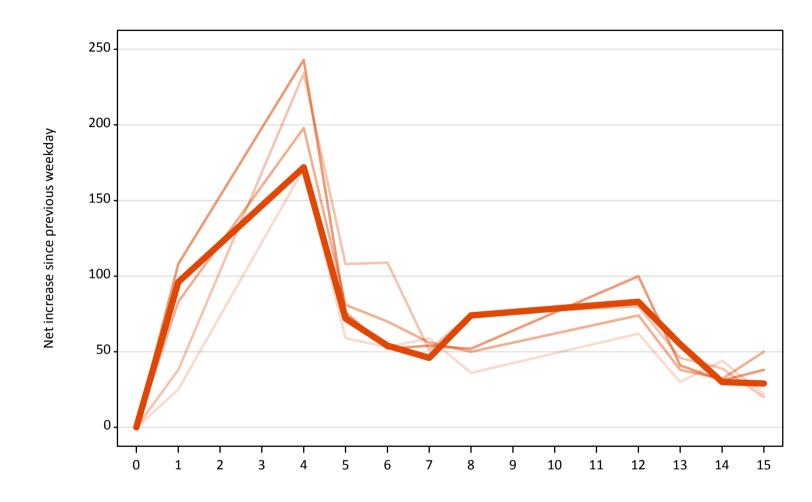
A.19 All Placed: Daily net change (from Scotland)

Net increase since previous weekday (2018 cycle up to 15 days after A level results day)

Applicant status, days	since A level results day	2014	2015	2016	2017	2018
All Placed	0	0	0	0	0	0
	1	170	240	250	390	250
	4	260	360	330	420	310
	5	160	220	250	140	130
	6	160	210	160	170	130
	7	150	100	140	170	100
	8	100	130	70	170	110
	12	200	140	160	180	210
	13	90	100	100	60	130
	14	150	90	50	80	70
	15	120	30	80	110	70

A.20 Placed through Clearing only: Daily net change (from Scotland)





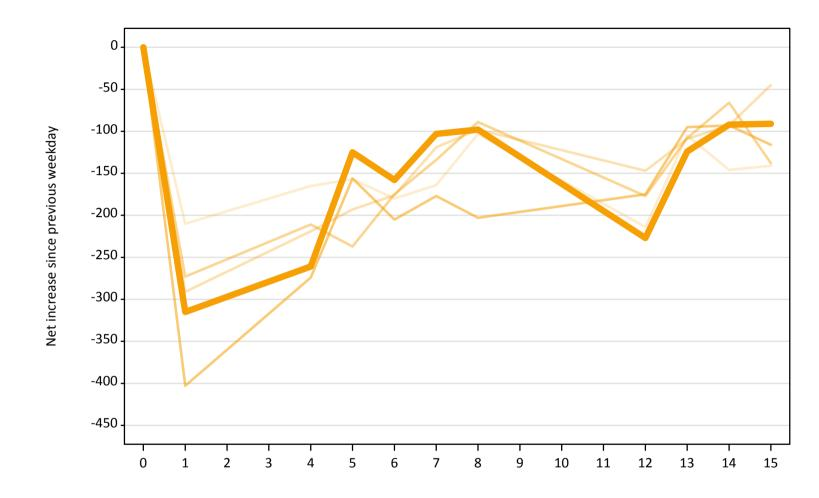
A.21 Placed through Clearing only: Daily net change (from Scotland)

Net increase since previous weekday (2018 cycle up to 15 days after A level results day)

Applicant status, days since A level results day		2014	2015	2016	2017	2018
Placed through Clearing only	0	0	0	0	0	0
	1	30	40	80	110	100
	4	170	230	200	240	170
	5	60	110	80	80	70
	6	50	110	70	50	50
	7	60	50	60	50	50
	8	40	80	50	50	70
	12	60	80	70	100	80
	13	30	50	40	40	60
	14	40	40	30	30	30
	15	20	20	50	40	30

A.22 Holding Offer: Daily net change (from Scotland)



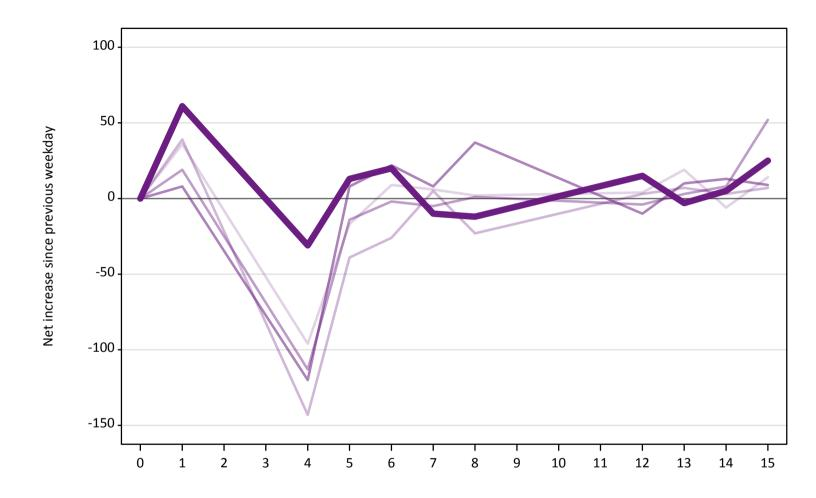


A.23 Holding Offer: Daily net change (from Scotland)
Net increase since previous weekday (2018 cycle up to 15 days after A level results day)

Applicant status, days since A level results day		2014	2015	2016	2017	2018
Holding Offer	0	0	0	0	0	0
	1	-210	-290	-270	-400	-320
	4	-170	-220	-210	-270	-260
	5	-160	-190	-240	-160	-130
	6	-180	-180	-180	-210	-160
	7	-160	-120	-130	-180	-100
	8	-100	-100	-90	-200	-100
	12	-210	-150	-180	-180	-230
	13	-110	-110	-110	-100	-120
	14	-150	-90	-70	-90	-90
	15	-140	-50	-140	-120	-90

A.24 Free to be placed in Clearing: Daily net change (from Scotland)





A.25 Free to be placed in Clearing: Daily net change (from Scotland)

Net increase since previous weekday (2018 cycle up to 15 days after A level results day)

Applicant status, days since A level results day		2014	2015	2016	2017	2018
Free to be placed in Clearing	0	0	0	0	0	0
	1	40	40	20	10	60
	4	-100	-140	-110	-120	-30
	5	-20	-40	-10	10	10
	6	10	-30	0	20	20
	7	10	10	-10	10	-10
	8	0	-20	0	40	-10
	12	0	0	0	-10	20
	13	20	10	0	10	0
	14	-10	0	10	10	10
	15	10	10	50	10	30