

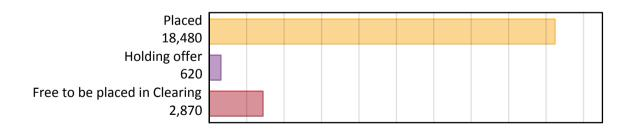


Analysis at 00:05 on Friday 31 August 2018 (15 days after A level results day)

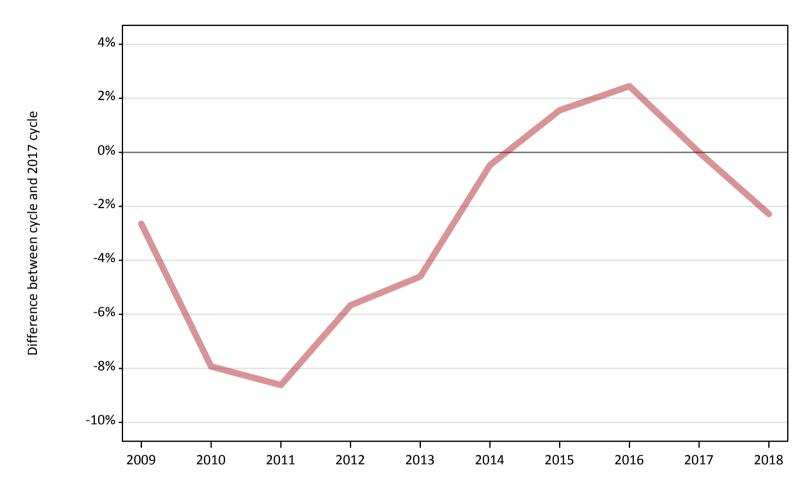
A.1 Applicants by type and status from Wales, 2018 cycle

| Applicant type | Status | 2018 |
|--------------------|-------------------------------|--------|
| Main scheme | Placed (Clearing) | 1,170 |
| | Placed (Adjustment) | 30 |
| | Placed (Firm) | 15,430 |
| | Placed (Insurance) | 840 |
| | Placed (Other) | 520 |
| | Holding offer | 620 |
| | Free to be placed in Clearing | 2,870 |
| Direct to Clearing | Placed (Direct to Clearing) | 480 |
| | Other (Direct to Clearing) | 280 |
| All applicants | Placed | 18,480 |

A.2 Summary of applicants who are placed, holding offers or free to be placed in Clearing (Wales)







A.4 All placed applicants from Wales: 15 days after A level results day

All placed applicants: applicants at 15 days after A level results day

| Applicant type Status | 2009 | 2010 | 2011 | 2012 | 2013 | 2014 | 2015 | 2016 | 2017 | 2018 |
|-----------------------|--------|--------|--------|--------|--------|--------|--------|--------|--------|--------|
| All applicants Placed | 18,410 | 17,410 | 17,280 | 17,840 | 18,040 | 18,820 | 19,210 | 19,370 | 18,910 | 18,480 |

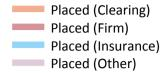
A.5 All placed applicants from Wales: 15 days after A level results day

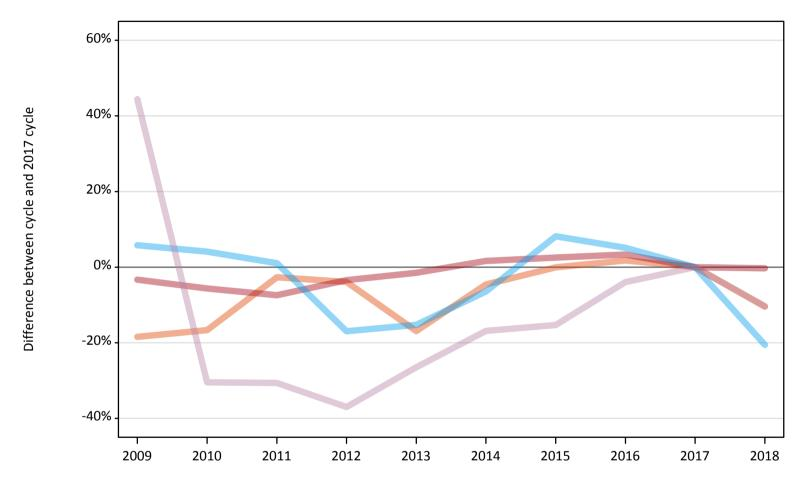
All placed applicants: difference between cycle and 2017 cycle

| Applicant type Status | 2009 | 2010 | 2011 | 2012 | 2013 | 2014 | 2015 | 2016 | 2017 | 2018 |
|-----------------------|------|------|------|------|------|------|------|------|------|------|
| All applicants Placed | -3% | -8% | -9% | -6% | -5% | -0% | 2% | 2% | 0% | -2% |

A.6 Placed main scheme applicants from Wales: 15 days after A level results day

All Main scheme placed routes (excluding Adjustment): difference between cycle and 2017 cycle





A.7 Placed main scheme applicants from Wales: 15 days after A level results day

All Main scheme placed routes (excluding Adjustment): applicants at 15 days after A level results day

| Applicant type | Status | 2009 | 2010 | 2011 | 2012 | 2013 | 2014 | 2015 | 2016 | 2017 | 2018 |
|----------------|--------------------|--------|--------|--------|--------|--------|--------|--------|--------|--------|--------|
| Main scheme | Placed (Clearing) | 1,070 | 1,090 | 1,270 | 1,260 | 1,090 | 1,250 | 1,310 | 1,330 | 1,310 | 1,170 |
| | Placed (Firm) | 14,970 | 14,610 | 14,330 | 14,950 | 15,250 | 15,740 | 15,880 | 16,000 | 15,480 | 15,430 |
| | Placed (Insurance) | 1,120 | 1,100 | 1,070 | 880 | 890 | 990 | 1,140 | 1,110 | 1,060 | 840 |
| | Placed (Other) | 840 | 400 | 400 | 370 | 430 | 480 | 490 | 560 | 580 | 520 |

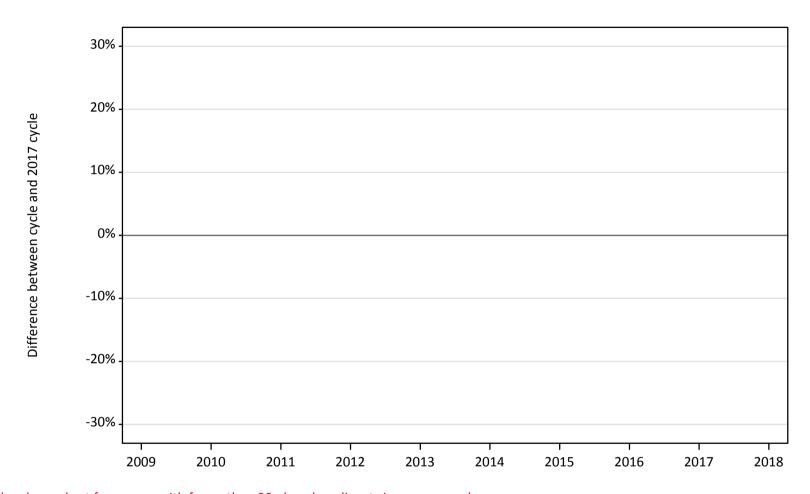
A.8 Placed main scheme applicants from Wales: 15 days after A level results day

All Main scheme placed routes (excluding Adjustment): difference between cycle and 2017 cycle

| Applicant type | Status | 2009 | 2010 | 2011 | 2012 | 2013 | 2014 | 2015 | 2016 | 2017 | 2018 |
|----------------|--------------------|------|------|------|------|------|------|------|------|------|------|
| Main scheme | Placed (Clearing) | -18% | -17% | -3% | -4% | -17% | -5% | -0% | 2% | 0% | -10% |
| | Placed (Firm) | -3% | -6% | -7% | -3% | -2% | 2% | 3% | 3% | 0% | -0% |
| | Placed (Insurance) | 6% | 4% | 1% | -17% | -15% | -6% | 8% | 5% | 0% | -21% |
| | Placed (Other) | 44% | -30% | -31% | -37% | -27% | -17% | -15% | -4% | 0% | -10% |

Placed through adjustment: difference between cycle and 2017 cycle

Placed (Adjustment)



A.10 Main scheme applicants placed through adjustment: 15 days after A level results day

Placed through adjustment: applicants at 15 days after A level results day

| Applicant type Status | 2009 | 2010 | 2011 | 2012 | 2013 | 2014 | 2015 | 2016 | 2017 | 2018 |
|---------------------------------|------|------|------|------|------|------|------|------|------|------|
| Main scheme Placed (Adjustment) | 20 | 10 | 10 | 30 | 30 | 30 | 30 | 20 | 30 | 30 |

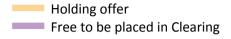
A.11 Main scheme applicants placed through adjustment: 15 days after A level results day

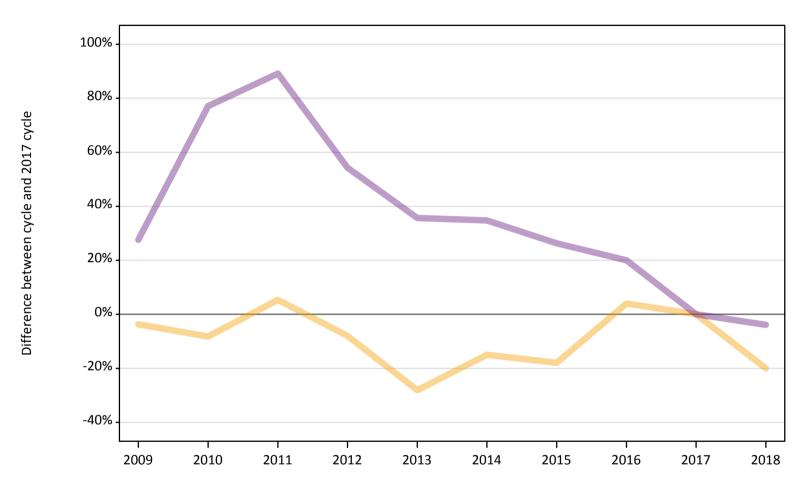
Placed through adjustment: difference between cycle and 2017 cycle

| Applicant type Status | 2009 | 2010 | 2011 | 2012 | 2013 | 2014 | 2015 | 2016 | 2017 | 2018 |
|---------------------------------|------|------|------|------|------|------|------|------|------|------|
| Main scheme Placed (Adjustment) | -53% | -59% | -69% | -9% | -19% | 0% | -16% | -44% | 0% | 3% |

A.12 Main scheme applicants not currently placed from Wales: 15 days after A level results day

Applicants in unplaced states: difference between cycle and 2017 cycle





A.13 Main scheme applicants not currently placed from Wales: 15 days after A level results day

Applicants in unplaced states: applicants at 15 days after A level results day

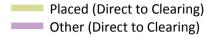
| Applicant type | Status | 2009 | 2010 | 2011 | 2012 | 2013 | 2014 | 2015 | 2016 | 2017 | 2018 |
|----------------|-------------------------------|-------|-------|-------|-------|-------|-------|-------|-------|-------|-------|
| Main scheme | Holding offer | 750 | 720 | 820 | 720 | 560 | 660 | 640 | 810 | 780 | 620 |
| | Free to be placed in Clearing | 3,810 | 5,290 | 5,650 | 4,610 | 4,050 | 4,030 | 3,770 | 3,590 | 2,990 | 2,870 |

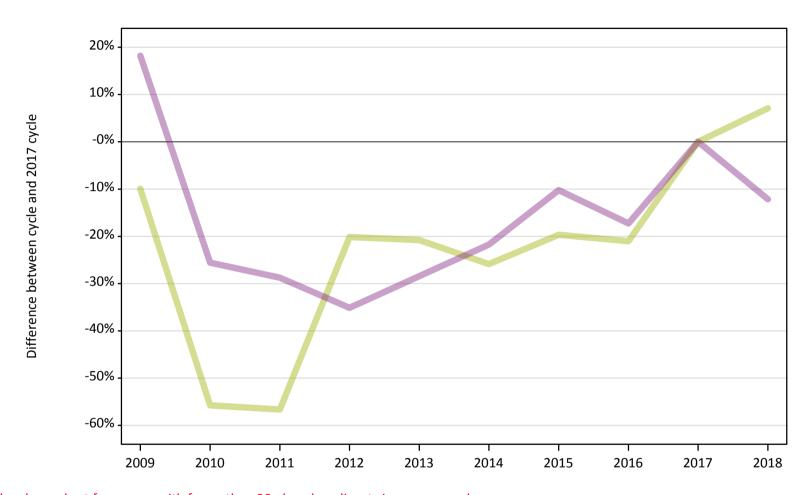
A.14 Main scheme applicants not currently placed from Wales: 15 days after A level results day

Applicants in unplaced states: difference between cycle and 2017 cycle

| Applicant type | Status | 2009 | 2010 | 2011 | 2012 | 2013 | 2014 | 2015 | 2016 | 2017 | 2018 |
|----------------|-------------------------------|------|------|------|------|------|------|------|------|------|------|
| Main scheme | Holding offer | -4% | -8% | 5% | -8% | -28% | -15% | -18% | 4% | 0% | -20% |
| | Free to be placed in Clearing | 28% | 77% | 89% | 54% | 36% | 35% | 26% | 20% | 0% | -4% |

Direct to Clearing: difference between cycle and 2017 cycle





A.16 Direct to Clearing applicants from Wales: 15 days after A level results day

Direct to Clearing 15 days after A level results day

| Applicant type Status | 2009 | 2010 | 2011 | 2012 | 2013 | 2014 | 2015 | 2016 | 2017 | 2018 |
|--|------|------|------|------|------|------|------|------|------|------|
| Direct to Clearing Placed (Direct to Clearing) | 410 | 200 | 200 | 360 | 360 | 340 | 360 | 360 | 450 | 480 |
| Other (Direct to Clearing) | 370 | 230 | 220 | 200 | 220 | 250 | 280 | 260 | 310 | 280 |

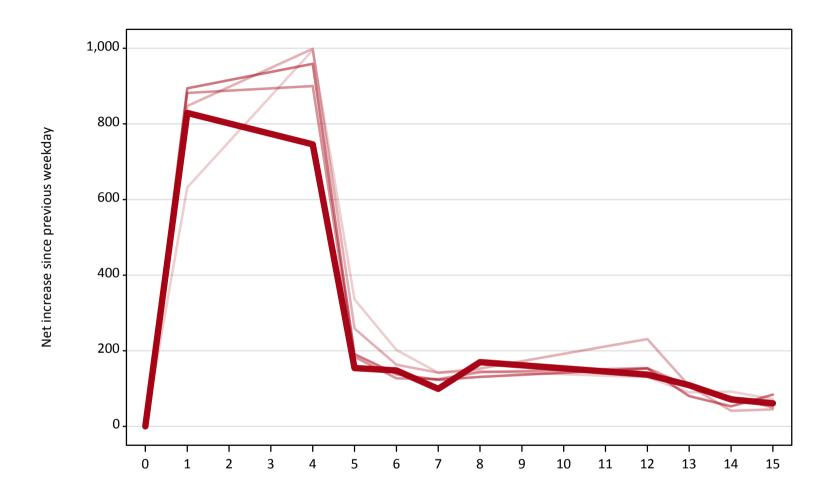
A.17 Direct to Clearing applicants from Wales: 15 days after A level results day

Direct to Clearing: difference between cycle and 2017 cycle

| Applicant type | Status | 2009 | 2010 | 2011 | 2012 | 2013 | 2014 | 2015 | 2016 | 2017 | 2018 |
|--------------------|-----------------------------|------|------|------|------|------|------|------|------|------|------|
| Direct to Clearing | Placed (Direct to Clearing) | -10% | -56% | -57% | -20% | -21% | -26% | -20% | -21% | 0% | 7% |
| | Other (Direct to Clearing) | 18% | -26% | -29% | -35% | -28% | -22% | -10% | -17% | 0% | -12% |

A.18 All Placed: Daily net change (from Wales)



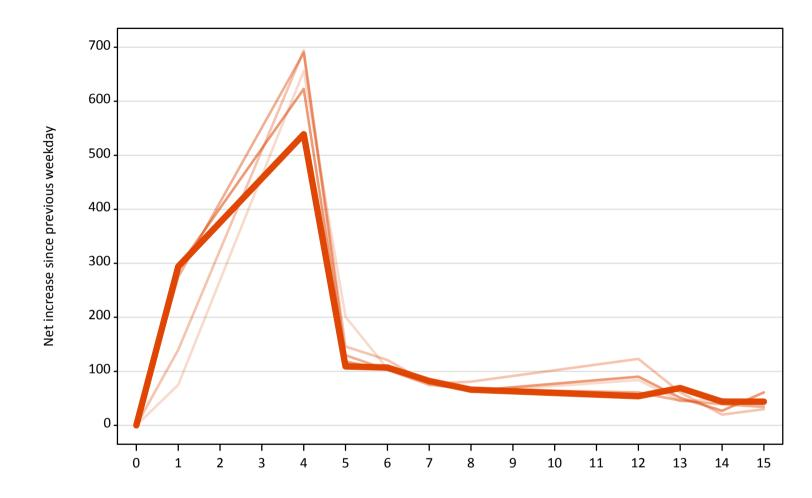


A.19 All Placed: Daily net change (from Wales)
Net increase since previous weekday (2018 cycle up to 15 days after A level results day)

| Applicant status, days si | nce A level results day | 2014 | 2015 | 2016 | 2017 | 2018 |
|---------------------------|-------------------------|-------|-------|------|------|------|
| All Placed | 0 | 0 | 0 | 0 | 0 | 0 |
| | 1 | 630 | 850 | 880 | 890 | 830 |
| | 4 | 1,000 | 1,000 | 900 | 960 | 750 |
| | 5 | 340 | 260 | 180 | 190 | 150 |
| | 6 | 200 | 160 | 130 | 140 | 150 |
| | 7 | 140 | 140 | 130 | 120 | 100 |
| | 8 | 150 | 150 | 140 | 130 | 170 |
| | 12 | 130 | 230 | 150 | 150 | 140 |
| | 13 | 90 | 110 | 110 | 80 | 110 |
| | 14 | 90 | 40 | 80 | 50 | 70 |
| | 15 | 70 | 50 | 50 | 80 | 60 |

A.20 Placed through Clearing only: Daily net change (from Wales)





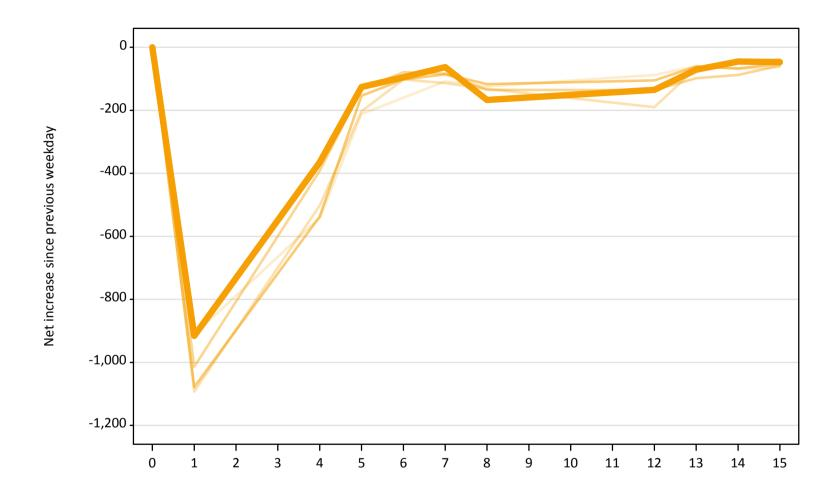
A.21 Placed through Clearing only: Daily net change (from Wales)

Net increase since previous weekday (2018 cycle up to 15 days after A level results day)

| Applicant status, days since A level results day | | 2014 | 2015 | 2016 | 2017 | 2018 |
|--|----|------|------|------|------|------|
| Placed through Clearing only | 0 | 0 | 0 | 0 | 0 | 0 |
| | 1 | 80 | 140 | 280 | 290 | 290 |
| | 4 | 660 | 690 | 690 | 620 | 540 |
| | 5 | 200 | 150 | 130 | 120 | 110 |
| | 6 | 110 | 120 | 100 | 100 | 110 |
| | 7 | 80 | 80 | 80 | 80 | 80 |
| | 8 | 60 | 80 | 70 | 60 | 70 |
| | 12 | 80 | 120 | 60 | 90 | 50 |
| | 13 | 50 | 60 | 50 | 50 | 70 |
| | 14 | 50 | 20 | 40 | 30 | 40 |
| | 15 | 40 | 30 | 30 | 60 | 40 |

A.22 Holding Offer: Daily net change (from Wales)



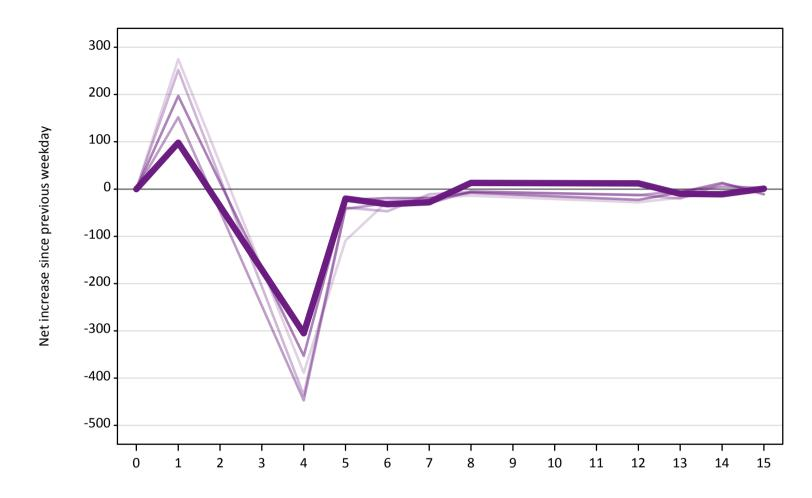


A.23 Holding Offer: Daily net change (from Wales)
Net increase since previous weekday (2018 cycle up to 15 days after A level results day)

| Applicant status, days since A level results day | | 2014 | 2015 | 2016 | 2017 | 2018 |
|--|----|------|--------|--------|--------|------|
| Holding Offer | 0 | 0 | 0 | 0 | 0 | 0 |
| | 1 | -910 | -1,090 | -1,010 | -1,080 | -920 |
| | 4 | -540 | -500 | -390 | -540 | -370 |
| | 5 | -210 | -200 | -130 | -150 | -130 |
| | 6 | -160 | -100 | -80 | -100 | -100 |
| | 7 | -110 | -110 | -80 | -90 | -60 |
| | 8 | -120 | -130 | -140 | -120 | -170 |
| | 12 | -90 | -190 | -140 | -110 | -140 |
| | 13 | -60 | -70 | -100 | -60 | -70 |
| | 14 | -70 | -50 | -90 | -70 | -50 |
| | 15 | -60 | -40 | -60 | -50 | -50 |

A.24 Free to be placed in Clearing: Daily net change (from Wales)





A.25 Free to be placed in Clearing: Daily net change (from Wales)

Net increase since previous weekday (2018 cycle up to 15 days after A level results day)

| Applicant status, days since A level results day | | 2014 | 2015 | 2016 | 2017 | 2018 |
|--|----|------|------|------|------|------|
| Free to be placed in Clearing | 0 | 0 | 0 | 0 | 0 | 0 |
| | 1 | 280 | 250 | 150 | 200 | 100 |
| | 4 | -390 | -440 | -450 | -350 | -310 |
| | 5 | -110 | -40 | -40 | -20 | -20 |
| | 6 | -30 | -50 | -30 | -20 | -30 |
| | 7 | -20 | -10 | -30 | -20 | -30 |
| | 8 | -10 | -10 | -10 | -10 | 10 |
| | 12 | -30 | -10 | -10 | -20 | 10 |
| | 13 | -20 | -20 | 0 | -10 | -10 |
| | 14 | -10 | 10 | 10 | 10 | -10 |
| | 15 | 0 | 0 | 0 | -10 | 0 |