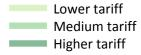


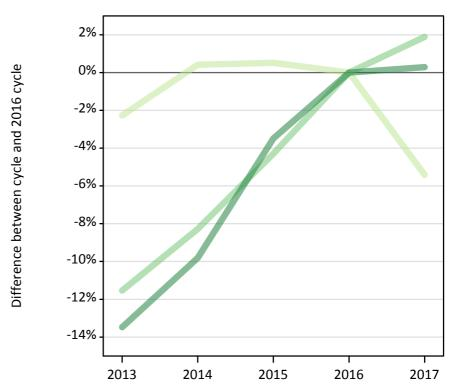
Daily Clearing Analysis: Tariff

Analysis at 00:05 on Tuesday 22 August 2017 (5 days after A level results day)

T.1 Placed applicants from all domiciles by tariff group: 5 days after A level results day

Placed applicants: change relative to 2016 cycle totals





T.2 Placed applicants from all domiciles by tariff group: 5 days after A level results day

Applicant Status	Tariff group	2013	2014	2015	2016	2017
Placed	Lower tariff	169,750	174,420	174,600	173,700	164,300
	Medium tariff	137,610	142,670	148,870	155,550	158,490
	Higher tariff	125,850	131,180	140,380	145,450	145,880

T.3 Placed applicants from all domiciles by tariff group: 5 days after A level results day

Placed applicants: change relative to 2016 cycle totals

Applicant Status	Tariff group	2013	2014	2015	2016	2017
Placed	Lower tariff	-2%	0%	1%	0%	-5%
	Medium tariff	-12%	-8%	-4%	0%	2%
	Higher tariff	-13%	-10%	-3%	0%	0%

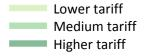
T.4 Placed applicants from all domiciles by tariff group: 5 days after A level results day

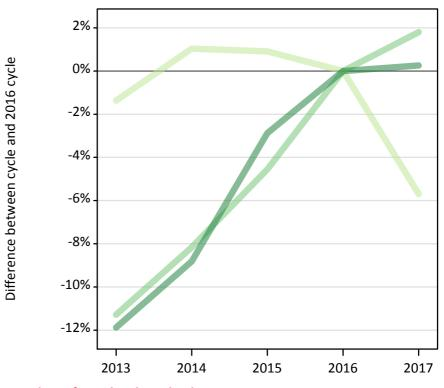
Placed applicants: absolute change relative to 2016 cycle totals

Applicant Status	Tariff group	2013	2014	2015	2016	2017
Placed	Lower tariff	-3,950	720	900	0	-9,400
	Medium tariff	-17,940	-12,880	-6,690	0	2,940
	Higher tariff	-19,600	-14,270	-5,070	0	420

T.5 Placed applicants from the UK by tariff group: 5 days after A level results day

Placed applicants: change relative to 2016 cycle totals





T.6 Placed applicants from the UK by tariff group: 5 days after A level results day

Applicant Status	Tariff group	2013	2014	2015	2016	2017
Placed	Lower tariff	159,830	163,720	163,520	162,050	152,820
	Medium tariff	122,520	126,830	131,820	138,110	140,600
	Higher tariff	100,180	103,670	110,420	113,690	113,980

T.7 Placed applicants from the UK by tariff group: 5 days after A level results day

Placed applicants: change relative to 2016 cycle totals

Applicant Status	Tariff group	2013	2014	2015	2016	2017
Placed	Lower tariff	-1%	1%	1%	0%	-6%
	Medium tariff	-11%	-8%	-5%	0%	2%
	Higher tariff	-12%	-9%	-3%	0%	0%

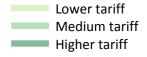
T.8 Placed applicants from the UK by tariff group: 5 days after A level results day

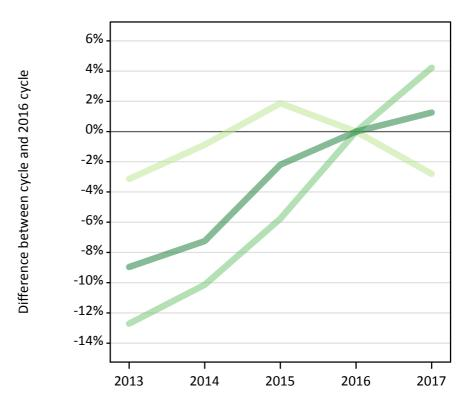
Placed applicants: absolute change relative to 2016 cycle totals

Applicant Status	Tariff group	2013	2014	2015	2016	2017
Placed	Lower tariff	-2,220	1,680	1,480	0	-9,220
	Medium tariff	-15,590	-11,270	-6,280	0	2,490
	Higher tariff	-13,510	-10,020	-3,270	0	290

T.9 Placed 18 year old applicants from the UK by tariff group: 5 days after A level results day

Placed 18 year old applicants: change relative to 2016 cycle totals





T.10 Placed 18 year old applicants from the UK by tariff group: 5 days after A level results day

Applicant Status	Tariff group	2013	2014	2015	2016	2017
Placed	Lower tariff	71,570	73,240	75,270	73,890	71,810
	Medium tariff	67,340	69,330	72,700	77,150	80,400
	Higher tariff	72,380	73,740	77,760	79,500	80,500

T.11 Placed 18 year old applicants from the UK by tariff group: 5 days after A level results day Placed 18 year old applicants: change relative to 2016 cycle totals


Applicant Status	Tariff group	2013	2014	2015	2016	2017
Placed	Lower tariff	-3%	-1%	2%	0%	-3%
	Medium tariff	-13%	-10%	-6%	0%	4%
	Higher tariff	-9%	-7%	-2%	0%	1%

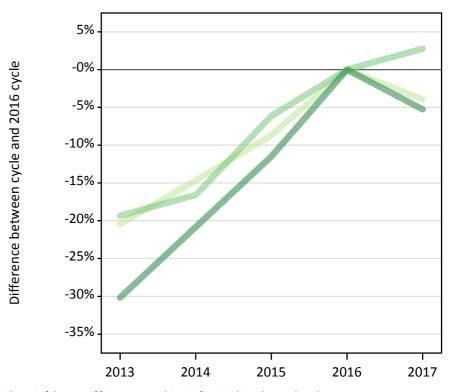
T.12 Placed 18 year old applicants from the UK by tariff group: 5 days after A level results day Placed 18 year old applicants: absolute change relative to 2016 cycle totals

Applicant Status	Tariff group	2013	2014	2015	2016	2017
Placed	Lower tariff	-2,320	-650	1,380	0	-2,070
	Medium tariff	-9,810	-7,820	-4,450	0	3,250
	Higher tariff	-7,120	-5,770	-1,740	0	1,000

T.13 Placed applicants from the EU (excluding the UK) by tariff group: 5 days after A level results day

Placed applicants: change relative to 2016 cycle totals





T.14 Placed applicants from the EU (excluding the UK) by tariff group: 5 days after A level results day

Applicant Status	Tariff group	2013	2014	2015	2016	2017
Placed	Lower tariff	6,250	6,700	7,170	7,850	7,540
	Medium tariff	6,950	7,180	8,080	8,610	8,850
	Higher tariff	8,480	9,610	10,740	12,140	11,500

T.15 Placed applicants from the EU (excluding the UK) by tariff group: 5 days after A level results day Placed applicants: change relative to 2016 cycle totals


Applicant Status	Tariff group	2013	2014	2015	2016	2017
Placed	Lower tariff	-20%	-15%	-9%	0%	-4%
	Medium tariff	-19%	-17%	-6%	0%	3%
	Higher tariff	-30%	-21%	-11%	0%	-5%

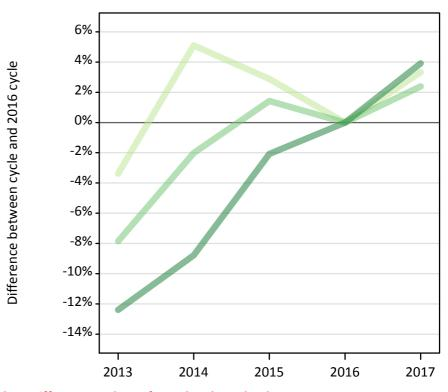
T.16 Placed applicants from the EU (excluding the UK) by tariff group: 5 days after A level results day Placed applicants: absolute change relative to 2016 cycle totals

Applicant Status	Tariff group	2013	2014	2015	2016	2017
Placed	Lower tariff	-1,600	-1,150	-680	0	-310
	Medium tariff	-1,660	-1,430	-530	0	240
	Higher tariff	-3,660	-2,530	-1,400	0	-640

T.17 Placed applicants from overseas (not EU) by tariff group: 5 days after A level results day

Placed applicants: change relative to 2016 cycle totals





T.18 Placed applicants from overseas (not EU) by tariff group: 5 days after A level results day

Applicant Status	Tariff group	2013	2014	2015	2016	2017
Placed	Lower tariff	3,680	4,000	3,920	3,810	3,940
	Medium tariff	8,140	8,660	8,960	8,840	9,050
	Higher tariff	17,190	17,900	19,220	19,630	20,390

T.19 Placed applicants from overseas (not EU) by tariff group: 5 days after A level results day Placed applicants: change relative to 2016 cycle totals

Applicant Status	Tariff group	2013	2014	2015	2016	2017
Placed	Lower tariff	-3%	5%	3%	0%	3%
	Medium tariff	-8%	-2%	1%	0%	2%
	Higher tariff	-12%	-9%	-2%	0%	4%

T.20 Placed applicants from overseas (not EU) by tariff group: 5 days after A level results day

Placed applicants: absolute change relative to 2016 cycle totals

Applicant Status	Tariff group	2013	2014	2015	2016	2017
Placed	Lower tariff	-130	190	110	0	130
	Medium tariff	-690	-180	130	0	210
	Higher tariff	-2,430	-1,720	-410	0	770