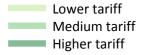


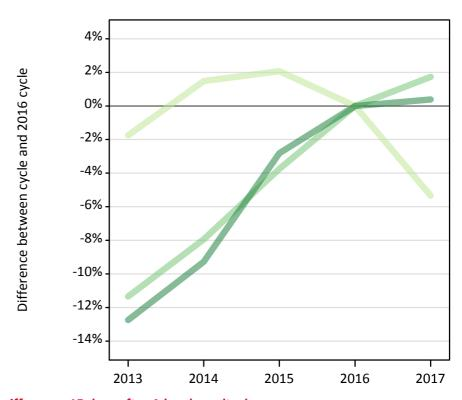
Daily Clearing Analysis: Tariff

Analysis at 00:05 on Friday 1 September 2017 (15 days after A level results day)

T.1 Placed applicants from all domiciles by tariff group: 15 days after A level results day

Placed applicants: change relative to 2016 cycle totals





T.2 Placed applicants from all domiciles by tariff group: 15 days after A level results day

Applicant Status	Tariff group	2013	2014	2015	2016	2017
Placed	Lower tariff	185,240	191,320	192,430	188,530	178,470
	Medium tariff	145,090	150,650	157,510	163,650	166,490
	Higher tariff	129,420	134,570	144,160	148,330	148,900

T.3 Placed applicants from all domiciles by tariff group: 15 days after A level results day

Placed applicants: change relative to 2016 cycle totals

Applicant Status	Tariff group	2013	2014	2015	2016	2017
Placed	Lower tariff	-2%	1%	2%	0%	-5%
	Medium tariff	-11%	-8%	-4%	0%	2%
	Higher tariff	-13%	-9%	-3%	0%	0%

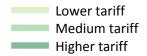
T.4 Placed applicants from all domiciles by tariff group: 15 days after A level results day

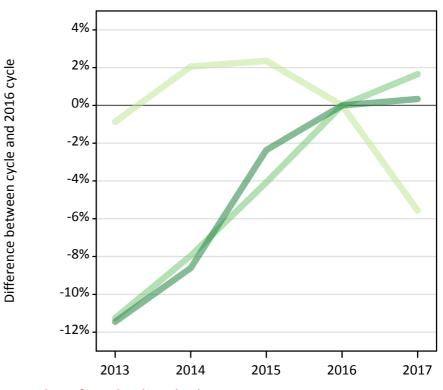
Placed applicants: absolute change relative to 2016 cycle totals

Applicant Status	Tariff group	2013	2014	2015	2016	2017
Placed	Lower tariff	-3,290	2,790	3,900	0	-10,060
	Medium tariff	-18,570	-13,000	-6,140	0	2,830
	Higher tariff	-18,910	-13,760	-4,170	0	570

T.5 Placed applicants from the UK by tariff group: 15 days after A level results day

Placed applicants: change relative to 2016 cycle totals





T.6 Placed applicants from the UK by tariff group: 15 days after A level results day

Applicant Status	Tariff group	2013	2014	2015	2016	2017
Placed	Lower tariff	174,230	179,390	179,920	175,770	165,990
	Medium tariff	128,490	133,280	138,900	144,790	147,190
	Higher tariff	102,330	105,620	112,830	115,570	115,960

T.7 Placed applicants from the UK by tariff group: 15 days after A level results day

Placed applicants: change relative to 2016 cycle totals

Applicant Status	Tariff group	2013	2014	2015	2016	2017
Placed	Lower tariff	-1%	2%	2%	0%	-6%
	Medium tariff	-11%	-8%	-4%	0%	2%
	Higher tariff	-11%	-9%	-2%	0%	0%

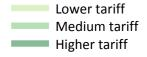
T.8 Placed applicants from the UK by tariff group: 15 days after A level results day

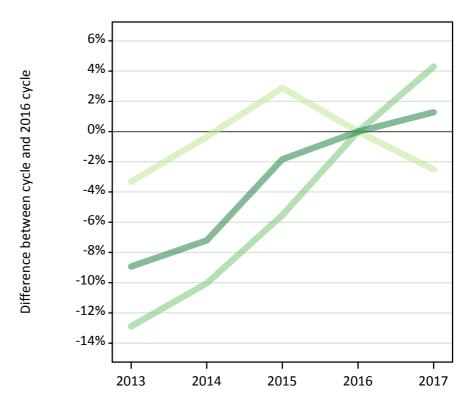
Placed applicants: absolute change relative to 2016 cycle totals

Applicant Status	Tariff group	2013	2014	2015	2016	2017
Placed	Lower tariff	-1,540	3,620	4,150	0	-9,780
	Medium tariff	-16,300	-11,520	-5,900	0	2,400
	Higher tariff	-13,240	-9,950	-2,730	0	390

T.9 Placed 18 year old applicants from the UK by tariff group: 15 days after A level results day

Placed 18 year old applicants: change relative to 2016 cycle totals





T.10 Placed 18 year old applicants from the UK by tariff group: 15 days after A level results day

Applicant Status	Tariff group	2013	2014	2015	2016	2017
Placed	Lower tariff	75,510	77,830	80,350	78,100	76,140
	Medium tariff	69,090	71,350	74,920	79,310	82,710
	Higher tariff	73,000	74,380	78,690	80,150	81,180

T.11 Placed 18 year old applicants from the UK by tariff group: 15 days after A level results day Placed 18 year old applicants: change relative to 2016 cycle totals

Applicant Status	Tariff group	2013	2014	2015	2016	2017
Placed	Lower tariff	-3%	-0%	3%	0%	-3%
	Medium tariff	-13%	-10%	-6%	0%	4%
	Higher tariff	-9%	-7%	-2%	0%	1%

T.12 Placed 18 year old applicants from the UK by tariff group: 15 days after A level results day Placed 18 year old applicants: absolute change relative to 2016 cycle totals

Higher tariff

Applicant Status Tariff group 2013 2014 2015 2016 2017 Placed Lower tariff -2,590 -270 2,250 0 -1,960 Medium tariff -10,220 -7,960 -4,390 0 3,410

-7,160

-5,770

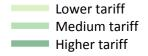
-1,470

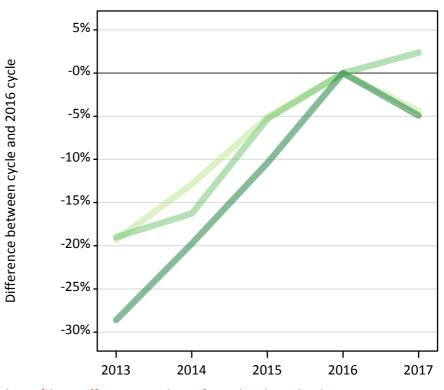
1,020

0

T.13 Placed applicants from the EU (excluding the UK) by tariff group: 15 days after A level results day

Placed applicants: change relative to 2016 cycle totals





T.14 Placed applicants from the EU (excluding the UK) by tariff group: 15 days after A level results day

Applicant Status	Tariff group	2013	2014	2015	2016	2017
Placed	Lower tariff	6,870	7,420	8,080	8,520	8,140
	Medium tariff	7,360	7,610	8,600	9,080	9,300
	Higher tariff	8,810	9,900	11,050	12,340	11,730

T.15 Placed applicants from the EU (excluding the UK) by tariff group: 15 days after A level results day Placed applicants: change relative to 2016 cycle totals

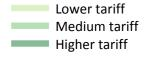
Applicant Status	Tariff group	2013	2014	2015	2016	2017
Placed	Lower tariff	-19%	-13%	-5%	0%	-4%
	Medium tariff	-19%	-16%	-5%	0%	2%
	Higher tariff	-29%	-20%	-10%	0%	-5%

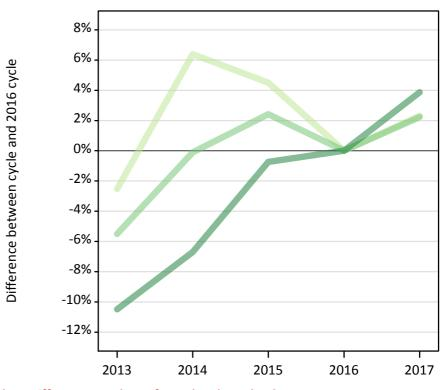
T.16 Placed applicants from the EU (excluding the UK) by tariff group: 15 days after A level results day Placed applicants: absolute change relative to 2016 cycle totals

Applicant Status	Tariff group	2013	2014	2015	2016	2017
Placed	Lower tariff	-1,650	-1,100	-430	0	-380
	Medium tariff	-1,730	-1,480	-480	0	220
	Higher tariff	-3,530	-2,440	-1,290	0	-610

T.17 Placed applicants from overseas (not EU) by tariff group: 15 days after A level results day

Placed applicants: change relative to 2016 cycle totals





T.18 Placed applicants from overseas (not EU) by tariff group: 15 days after A level results day

Applicant Status	Tariff group	2013	2014	2015	2016	2017
Placed	Lower tariff	4,140	4,520	4,440	4,240	4,340
	Medium tariff	9,240	9,770	10,020	9,780	10,000
	Higher tariff	18,280	19,060	20,280	20,430	21,220

T.19 Placed applicants from overseas (not EU) by tariff group: 15 days after A level results day Placed applicants: change relative to 2016 cycle totals

Applicant Status	Tariff group	2013	2014	2015	2016	2017
Placed	Lower tariff	-3%	6%	5%	0%	2%
	Medium tariff	-6%	-0%	2%	0%	2%
	Higher tariff	-10%	-7%	-1%	0%	4%

T.20 Placed applicants from overseas (not EU) by tariff group: 15 days after A level results day

Placed applicants: absolute change relative to 2016 cycle totals

Applicant Status	Tariff group	2013	2014	2015	2016	2017
Placed	Lower tariff	-110	270	190	0	100
	Medium tariff	-540	-10	240	0	220
	Higher tariff	-2,140	-1,370	-150	0	790